

1420 EASTON AVE BETHLEHEM, PA 18018

TIM BREAM

Enter address here

| | PROJECT TEAM: |
|---|---------------|
| <u>ARCHITECT:</u> ALLOY5 ARCHITECTURE | <u>CIVIL:</u> |

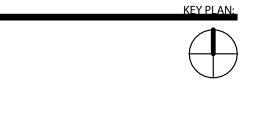
STRUCTURAL: MEPF:

ACOUSTICS:


FOOD SERVICE:

 SUBMISSIONS:

 NO.
 ISSUE DESCRIPTION
 DATE







SHEET TITLE: **EXISTING FLOOR** PLANS - LEVEL 1 & 2


| DATE: 6 | 6/7/22 | |
|-----------------|--------|--|
| SCALE: 1/4" 1 | 1'-0" | |
| DRAWN BY: | NH O | |
| CHECKED BY: Che | ecker | |
| PROJ NO: 22-0 | | |



**Used the original sketches made by Alloy5 to color code and display changes, which only require us to block a door from the commercial unit to the common area.

1

1



Parking Pad and Garage

Garage

Parking Pad

