

# City of Bethlehem Act 537 Special Study

#### Prepared for:

City of Bethlehem
City of Allentown
Bethlehem Township
East Allen Township
Fountain Hill Borough
Freemansburg Borough
Hanover Township Lehigh County
Hanover Township Northampton County
Hellertown Borough
Lower Nazareth Township
Lower Saucon Township
Palmer Township
Salisbury Township

#### Prepared by:

AECOM 248 Chapman Road Suite 101 Newark, DE 19702

Date: June 2023

# **Table of Contents**

	Special Study Summaryi									
	Chapter I. Pre	vious Sewage Facilities Planning	l-′							
	Chapter II. Physical and Demographic Analysis									
	Chapter III. Existing Sewage Treatment Facilities in the Planning Area									
	Chapter IV. Future Growth and Land Development									
	Chapter V. Alt	ernatives to Provide New or Improved Sewage Disposal Facilities	. V-′							
	Chapter VI. E	valuation of Alternatives	VI-1							
	Chapter VII. Ir	nstitutional Evaluation	VII-							
	Chapter VIII.	Selected Technical and Institutional Alternatives\	/III-1							
List o	f Appendices	S								
	Appendix A	City of Bethlehem Act 537 Plan Update Correspondence								
	Appendix B 2022 Chapter 94 Municipal Wasteload Management Annual Report									
	Appendix C	NPDES Permit PA0026042-Amendment No. 1 (A-1)								
	Appendix D	Aerial Photo of Existing Bethlehem WWTP								
	Appendix E	WQM Permit No. 4818402-Amendment No. 1 (A-1)								
	Appendix F	Notice of Violation Response								
	Appendix G	City of Bethlehem WWTP Capacity Analysis Utilizing CEPT								
	Appendix H	Aerial Photo of Bethlehem WWTP with Proposed CEPT System								
	Appendix I	Agency Review								
	Appendix J	Public Notice								
	Appendix K	Resolutions of Adoption								
	Appendix L	Act 537 Plan Content and Environmental Assessment Checklist								

i

# **Special Study Summary**

This Special Study was prepared for the City of Bethlehem (City) in accordance with Act 537, the Pennsylvania Sewage Facilities Act as codified in Title 25, Chapter 71 of the Pennsylvania Code. The purpose of this current planning effort is to evaluate alternatives to upgrade the City's wastewater treatment plant (WWTP) such that the WWTP's organic design capacity can be increased from 39,365 pounds per day (lbs/day) of biochemical oxygen demand (BOD) to 50,000 lbs/day.

The City of Bethlehem WWTP serves the City of Bethlehem as well as the municipalities (whole or in part) of Hanover Township Northampton County, Hanover Township Lehigh County, Hellertown Borough, Fountain Hill Borough, Bethlehem Township, Freemansburg Borough, the City of Allentown, Salisbury Township, Lower Saucon Township, Palmer Township, Lower Nazareth Township and East Allen Township.

The alternatives evaluated to address the organic design capacity in this Special Study are the liquid train improvements as identified in the 2012 Act 537 Plan and Chemically Enhanced Primary Treatment (CEPT). The institutional arrangement to implement either alternative is implementation by the City of Bethlehem.

As presented in the 2012 Act 537 Plan, the cost of the liquid train improvements was \$26,854,000. Adjusting to 2022 dollars, the cost would be approximately \$38,000,000.¹ The cost for installation of the CEPT system is \$1,400,000, which is based on an accepted bid. The cost of the CEPT system is based on a 12,500-gallon high density linear polyethylene chemical storage tank with a chemical feed system on a concrete slab.

The selected alternative for this Special Study is installation of the CEPT system. The implementation of the CEPT alternative provides a great deal of value in terms of increasing the WWTP's organic design capacity at a small fraction of the cost estimated for implementation of the 2012 Act 537 Plan recommendations.

The Implementation Schedule is as follows:

Complete Draft Plan	May 2023	
Public Agency Review	May-July 2023	
30-Day Public Comment Period	July 2023	
City and Tributary Municipalities Adopt Special Study	August 2023 – January 2024	
City submits Plan to Pennsylvania Department of Environmental	February 2024	
Protection (PADEP)	1 ebidaly 2024	
PADEP Approves Plan	Time Zero	
City Submits Part II Permit to increase organic design capacity of	30-days from Time Zero	
WWTP to 50,000 lbs/day	30-days from Time Zero	
PADEP Approves Part II Permit	90-days from Time Zero	
City Implements Selected Alternative – CEPT System	* See below	

<sup>\*</sup> As mentioned in Chapter III, the City has already received a Part II Permit for CEPT for the purposes of addressing ammonia exceedances. CEPT is also the selected alternative for addressing the organic design capacity as described throughout this Special Study. Construction of the CEPT system began in January 2023 and is expected to be completed in January 2024.

\_

<sup>&</sup>lt;sup>1</sup> Consumer Price Index Calculator; Bureau of Labor Statistics.

# Chapter I. Previous Sewage Facilities Planning

#### A. Previous Wastewater Plans

#### 1. City of Bethlehem Act 537 Plan Update Revision (2012)

The City of Bethlehem Act 537 Plan Update Revision (2012 Act 537 Plan) was approved by the Pennsylvania Department of Environmental Protection (PADEP) in August 2012. Increased influent organic loading had reduced the allowable flow to the City's Wastewater Treatment Plant (WWTP) from the permitted hydraulic capacity of 20 million gallons per day (mgd) to an administratively set flow limit of 15.5 mgd in order to stay within the organic design capacity of 39,365 pounds per day (lbs/day) as established in Water Quality Management (WQM) Permit No. 4818402-Amendment No. 1 (A-1). The primary recommendations of the 2012 Act 537 Plan fell into several categories, which are as follows:

- Liquid train improvements to address the organic loading issue
- Improvements to WWTP to address aging equipment and poor performance
- Improvements to solids handling system
- Collection system improvements

Further description of the above-mentioned recommendations are as follows:

- Liquid train improvements to address the organic loading issue:
  - Continue to use existing primary clarifiers.
  - Construct a new secondary treatment train, consisting of a 4.5-million gallon (MG) new aeration tank volume paired with the existing final clarifiers, which would operate in parallel to the existing aeration tanks and intermediate clarifiers.
  - Retrofit existing aeration tanks with new, more efficient mechanical aerators rather than a diffused aeration system. New aeration tanks would be deeper [18-foot side water depth (SWD)] than the existing aeration tanks and use fine bubble diffused aeration.
  - Split flow equally between both trains.
  - Incorporate an anoxic selector zone in the front of the first pass for improved settleability and reduced odor potential. To accommodate the selector zone in the existing Aerobic Treatment Systems (ATS), the first mechanical aerator in the pass would need to be replaced with submersible mixing, and a baffle wall would need to be constructed to prevent back-mixing of flow from the downstream aerated zone.
- Improvements to WWTP to address aging equipment and poor performance:
  - Replace (in-kind) existing bar screens and grit collector equipment.
  - Install primary sludge degritting equipment.
  - Convert the existing chlorine gas disinfection system to a liquid sodium hypochlorite disinfection system.

- Construct a 2,475-square foot laboratory and administration building to be located between Primary Clarifier No. 1 and Trickling Filter No. 1. Administrative and laboratory functions, along with personnel spaces such as lunchroom, locker rooms, and showers, would be moved from the existing Control Building into this new space, allowing the existing laboratory and lunchroom to be used for relocation of the dewatering polymer system.
- Install a fourth final effluent pump to increase the plant peak flow capacity to 50 mgd.
- Improvements to solids handling system:
  - Construct a new 35-foot diameter primary sludge thickener located to the south of existing Secondary Digester No. 1 and northeast of Primary Clarifier No. 1.
  - Continue pre-thickening of Waste Activated Sludge (WAS) in the existing gravity thickener.
  - Replace the existing rotary drum thickener with two new gravity belt thickeners. Expand the existing mechanical sludge thickener building to accommodate the two new gravity belt thickeners. In addition, expand and relocated the existing thickening polymer system within the new building expansion.
  - Convert the two existing secondary digesters into primary digesters through the addition of heating and pumped sludge mixing systems (i.e., Rotamix).
  - Construct a fifth primary digester to be located east of the existing Pump Station No. 2, if necessary. The new primary digester would also contain the same pumped sludge mixing systems as the converted secondary digesters. New innovative sludge pretreatment technologies should be considered in the future in lieu of the new digester construction.
  - Replace the existing heater and mixing systems with a new pumped sludge heating and mixing system in the two existing primary digesters.
  - Construct a new 600,000-gallon sludge storage tank upstream of the solids dewatering process. Replace the existing two belt filter presses with three dewatering centrifuges.
  - Relocate the existing dewatering polymer systems within the Control Building.
- Collection system improvements:
  - The 2012 Act 537 Plan recommended collection system improvements consisting of those addressing level of service issues, as well as previously documented capital improvement projects (CIP).
  - Approximately 876 linear feet of pipe improvements were recommended to address level of service issues for current and future dry and wet weather flows identified through the City's collection system model simulations.
  - The CIP projects (Priority groups 1 and 2) will include approximately 18,310 linear feet of pipe improvements.

## B. Sewage Facilities Planning Not Implemented

For the purposes of this planning effort, it should be noted that the City has not implemented all of the liquid train improvements as recommended in the 2012 Act 537 Plan. Subsequent to the 2012 Act 537 Plan, it was determined that changes to the influent characteristics to the WWTP were such that 20 mgd was no longer achievable through the implementation of liquid train improvements. As such, it was determined that the 2012 Act 537 Plan needed to be revisited to define the new flow and loading projections. In a letter from Ed Boscola, P.E., Director of Water and Sewer Resources, City of Bethlehem to Robert Corby, Sewage Planning Specialist, PADEP dated December 19, 2018, relative to the recommendations in the 2012 Act 537 Plan, the City committed to new Act 537 planning to, among other things, re-evaluate wet stream process alternatives and include any new or alternatives in the updated plan (see Appendix A for referenced correspondence). As such, the primary purpose of this current Act 537 Special Study is to evaluate improvements to the WWTP other than the liquid train improvements identified in the 2012 Act 537 Plan that would better achieve an increase in organic design capacity in consideration of the increase in influent organic concentrations.

# C. Sewage Facilities Planning Anticipated by a Chapter 94 Corrective Action Plan

The City of Bethlehem WWTP is not currently subject to a Chapter 94 corrective action plan per the 2022 Chapter 94 Report, which can be found in Appendix B.

# D. Sewage Facilities Planning Module Revisions to the City of Bethlehem Act 537 Plan

Approved planning modules for development served by the City of Bethlehem WWTP are reflected in the 2022 Chapter 94 Report, included in Appendix B.

## **Chapter II. Physical and Demographic Analysis**

#### A. Planning Area

The City of Bethlehem WWTP serves the City of Bethlehem as well as the municipalities (whole or in part) of Hanover Township Northampton County, Hanover Township Lehigh County, Hellertown Borough, Fountain Hill Borough, Bethlehem Township, Freemansburg Borough, the City of Allentown, Salisbury Township, Lower Saucon Township, Palmer Township, Lower Nazareth Township and East Allen Township.

## B. Drainage Basins, Hydrology, and Floodplains

This Special Study only addresses the liquid train process of the WWTP relative to organic design capacity; therefore, this section is not applicable.

#### C. Wetlands

This Special Study only addresses the liquid train process of the WWTP relative to organic design capacity; therefore, this section is not applicable.

#### D. Soils

This Special Study only addresses the liquid train process of the WWTP relative to organic design capacity; therefore, this section is not applicable.

## E. Topography

This Special Study only addresses the liquid train process of the WWTP relative to organic design capacity; therefore, this section is not applicable.

# F. Geologic Features

This Special Study only addresses the liquid train process of the WWTP relative to organic design capacity; therefore, this section is not applicable.

## G. Water Supply

This Special Study only addresses the liquid train process of the WWTP relative to organic design capacity; therefore, this section is not applicable.

# Chapter III. Existing Sewage Facilities in the Planning Area – Identifying the Existing Needs

#### A. City of Bethlehem WWTP

# 1. Location, Size, and Ownership of Collection, Conveyance and Treatment Facilities

The City of Bethlehem owns, operates, and maintains wastewater collection, conveyance, and treatment facilities located within its corporate borders. The City's conveyance facilities include approximately 250 miles of gravity sewer lines, which vary in size from 8 to 66 inches in diameter; six lift stations and their attendant force mains that serve small specific areas; and five major siphons. In addition to the City, the service area of the WWTP includes the municipalities (whole or in part) of Hanover Township Northampton County, Hanover Township Lehigh County, Hellertown Borough, Fountain Hill Borough, Bethlehem Township, Freemansburg Borough, the City of Allentown, Salisbury Township, Lower Saucon Township, Palmer Township, Lower Nazareth Township and East Allen Township. The City maintains 51 miles of sewer lines in Hanover Township Northampton County. Sewer lines and pump stations in the remaining contributing municipalities' sewer systems are maintained by each of those communities. A more detailed description of the City's collection and conveyance system can be found in the 2022 Chapter 94 Report, which is included as Appendix B. Treated effluent from the WWTP is discharged to the Lehigh River.

The City's WWTP operates in accordance with National Pollutant Discharge Elimination System (NPDES) Permit No. PA-0026042-Amendment No. 1 (A-1). See Appendix C for NPDES Permit. The NPDES Permit, which was originally issued on November 10, 2008, contains effluent limitations for carbonaceous biochemical oxygen demand (CBOD $_5$ ), pH, total suspended solids (TSS), ammonia-nitrogen (NH3-N), fecal coliform, and total residual chlorine (TRC). The effluent limitations were determined using an effluent discharge rate of 20 mgd. The NPDES Permit PA-0026042-A-1 was issued by PADEP on December 12, 2012, became effective on January 1, 2013 and expired on November 30, 2013. It has been administratively extended by PADEP. A Re-Draft NPDES Permit was issued by PADEP on November 2, 2017. The City submitted written comments to PADEP on February 8, 2018. On March 5, 2021, PADEP issued a letter to the City requiring updates to the City of Bethlehem NPDES Permit Renewal Application. The City submitted its responses and updated information on June 23, 2021.

On December 16, 2022 PADEP issued a Redraft NPDES Permit for the Bethlehem WWTP and Sewer System. The City submitted written comments to PADEP on February 27, 2023.

For the purposes of this Special Study, Supplemental Information paragraph (3) on page 15 of the Redraft NPDES Permit states:

The organic design capacity of 39,365 lbs BOD₅ per day for the treatment facility is used to prepare the annual Municipal Wasteload Management Report to determine whether an "organic overload" condition exists, as defined in 25 Pa. Code Chapter 94.

The NPDES Permit Fact Sheet Addendum that accompanied the Redraft NPDES Permit states on page 2:

**Potential Facility Rerating**: The NPDES Permit template incorporates the existing WWTP's organic design capacity for Chapter 94 purposes. If the City pursues WWTP rerating (for increased organic design capacity as discussed separately with the Department), any future final Part II WQM Permit would note that the rerated value governs until the NPDES Permit is subsequently amended or renewed.

#### 2. Wastewater Treatment Plant

The City's WWTP consists of mechanical bar screens, grit collectors, raw sewage pumping, primary clarifiers, aeration basins, intermediate clarifiers with return activated sludge (RAS) pumping, intermediate lift pumps, trickling filters, final clarifiers, and a chlorination system. Treated effluent from the WWTP is discharged to the Lehigh River. In addition, sludge is stabilized in anaerobic digesters and dewatered in a centrifuge prior to agricultural land application.

Wastewater enters the treatment facility via 66-inch and 36-inch diameter influent interceptors, passes through four 0.25-inch mechanical bar screens and four grit collectors for preliminary treatment. The screenings and grit are disposed of at a landfill.

The raw sewage pump station consists of three constant speed (12 mgd each) and three variable speed (10 mgd each) pumps capable of handling dry weather peak flow and wet weather flow.<sup>2</sup> Wastewater is pumped to Control Box No. 1. and evenly split to the two primary clarifiers. The settled primary sludge is pumped directly to the anaerobic digesters.

Effluent from the clarifiers flows into Manhole No. 3., where diversion measure is provided. Under normal conditions, flow continues into the aeration tanks. Under wetweather conditions, excessive flow can be diverted to the downstream trickling filters by gravity to prevent overwhelming the aeration treatment process. The aeration tanks consist of three aeration basins (1.5 MG each) in a series (serpentine "plug flow"). The activated sludge removes the biochemical oxygen demand (BOD) and partially treats the ammonia (nitrification). In 2011, the City installed ten new energy-efficient Variable Frequency Drive (VFD)-controlled mechanical aerators along with dissolved oxygen (DO) monitors to maintain the desired level of DO in each basin. Effluent from the aeration basin flows into the two intermediate clarifiers.

The intermediate clarifiers provide gravity settling of the activated sludge. The amount of sludge removed is controlled by the Return Activated Sludge (RAS) pumps. The sludge is either recycled (RAS) to the aeration basins or sent as Waste Activated Sludge (WAS) to the gravity sludge thickener.

Effluent from the intermediate clarifiers is pumped to the four trickling filters. The intermediate pump station is equipped with two variable speed pumps and two constant speed pumps. The trickling filter effluent flows by gravity to the two final clarifiers where the sludge is pumped back to the primary clarifiers for co-settling.

Effluent from the final clarifiers is chlorinated by chlorine gas prior to entry into the chlorine contact tanks. The disinfected wastewater flows into the effluent wet well and

-

<sup>&</sup>lt;sup>2</sup> The City is in the process of replacing the three constant speed pumps with three new variable speed pumps (the West Wing Pump Room Project) with an estimated completion date of July 2023.

Pump Station No. 3. Under normal conditions, the effluent flows by gravity to the Lehigh River. Under wet-weather conditions, the final effluent is pumped to a pressurized chamber for discharge into the Lehigh River. In 2017, the effluent pump station was upgraded with two 15 mgd pumps and two 25 mgd pumps. Plant wet-weather hydraulic capacity is now 50 mgd.

WAS from the intermediate clarifiers is pumped to the gravity sludge thickener, then a gravity belt thickener (GBT) where polymer is added. In 2013, the City constructed a new thickened waste activated sludge (TWAS) thickening facility. It includes two new GBTs, new TWAS pumps, and a filtrate pump station.

Primary raw sludge and TWAS are pumped to the anaerobic digesters for solids reduction and stabilization. Originally, there were two primary and two secondary digesters. In 2013, the City converted the south secondary digester to an additional primary digester and upgrade the south primary digester. In 2017, upgrades to the north primary digester were completed. These improvements produce additional methane gas and improve dewatering capabilities. Methane gas is used by the plant boilers to heat the sludge in the digesters to 98°F.

Since 2011, the City has disposed of biosolids by beneficial use (mine reclamation) and/or landfill disposal. In 2017, a new biosolids dewatering facility was completed with two new centrifuges, a new polymer system, and new sludge pumps. Digested sludge is sent to the centrifuges for dewatering and final disposal. In 2017, the City received its General Permit PAG-08 2224 for the beneficial use of Class B biosolids by land application. Land application of biosolids onto farm fields as fertilizer commenced in 2018.

In 2022, the WWTP discharged 3.982 billion gallons of sewage (daily average of 10.9 mgd) and disposed of 11,368 wet tons (or 2,159 dry metric tons) of biosolids. The biosolids averaged 20.93% total solids.

An aerial photograph of the existing WWTP can be found in Appendix D.

#### 3. Description of Problem with Existing Facilities

The City's WWTP has a permitted hydraulic capacity of 20 mgd and an organic design capacity of 39,365 lbs/day of BOD. The 2022 Chapter 94 Report projects a maximum 3-month hydraulic flow of 13.7 mgd and a maximum month average influent loading of 39,343 lbs/day of BOD in the year 2027. While no organic overload is projected in the next 5 years, the City has concerns that increases in influent organic concentrations have made the organic loading the limiting factor at the plant and that an organic overload may be experienced in the next 5 to 10-year period.

In addition, on December 6, 2021, PADEP issued a Notice of Violation to the City indicating effluent violations to the limitations set forth in NPDES Permit No. PA-0026042-A-1. The monitoring period of the violations was from September 2018 through October 2021. Most of the violations were from ammonia-nitrogen exceedances. In recent years, the WWTP has experienced issues maintaining compliance with current effluent ammonia (NH3) standards during cold weather periods and during transition periods when the permitted effluent NH3 limit changes from 15 milligrams per liter (mg/L) to 5 mg/L. The cause of ammonia exceedances was insufficient nitrification in the activated sludge system, primarily due to intermediate clarifier mechanical failure and shutdown for repairs or extreme cold weather minimizing the activity of the nitrifying organisms. In March 2022, the City submitted a WQM Part II Permit Application to construct a

Chemically Enhanced Primary Treatment (CEPT) system at the WWTP. WQM Permit No. 4818402-A-1 was issued on April 28, 2022 (see Appendix E). The CEPT system will improve nitrification stability by reducing the organic and solids load to the secondary process, which in turn decrease WAS production and increase solids residence time (SRT) at the same Mixed Liquor Suspended Solids (MLSS) levels to improve nitrification stability and ammonia treatment. The City is striving to complete construction of the CEPT project by January 2024, which consists of a 12,500 gallon high density linear polyethylene chemical storage tank with a chemical feed system on a concrete slab. It should be noted that the CEPT project is just one of several corrective actions taken by the City to maintain compliance in response to the December 6, 2021 Notice of Violation. For a description of the other projects, see Corrective Action Plan described in the City's December 20, 2021 letter to PADEP in response to the Notice of Violation, which can be found in Appendix F.

#### 4. Details of Scheduled or In-Progress Upgrading of Treatment Facilities

The CEPT project and schedule is described in Section 3 above. Section 2.2.2 of the 2022 Chapter 94 Report summarizes the various Sewer Capital projects and purchases completed by the City in 2022 including those at the WWTP.

# 5. Operations and Maintenance Requirements for Small Flow Treatment Facility Systems

This Special Study only addresses the liquid train process of the WWTP relative to organic design capacity; therefore, this section is not applicable.

#### 6. Disposal Areas Other Than Stream Discharge

This Special Study only addresses the liquid train process of the WWTP relative to organic design capacity; therefore, this section is not applicable.

## B. Existing Individual On-Lot Systems

This Special Study only addresses the liquid train process of the WWTP relative to organic design capacity; therefore, this section is not applicable.

# C. Wastewater Sludge and Septage Generation, Transport, and Disposal

Per the 2022 Chapter 94 Report, during 2022, the City generated and disposed of 11,368 wet tons of biosolids (2,159 dry metric tons). The biosolids averaged 20.93% total solids. Synagro transported 10,725 wet tons of biosolids to various beneficial use sites (land application) in Pennsylvania.

## **Chapter IV. Future Growth and Land Development**

Given the limited scope of this Special Study, which is to evaluate liquid train improvement alternatives to address the organic design capacity as described in Chapter I, an evaluation of future growth and land development is not warranted. For the purposes of this Special Study, the projected growth over the next 5 years as identified in the 2022 Chapter 94 Report (Appendix B) serves as the basis for the identification of future sewage planning needs.

#### A. Municipal and County Planning Documents

This Special Study only addresses the liquid train process of the WWTP relative to organic design capacity; therefore, this section is not applicable.

## B. Existing Developments or Plotted Subdivisions

This Special Study only addresses the liquid train process of the WWTP relative to organic design capacity; therefore, this section is not applicable.

## C. Future Growth Areas, Population Projections

This Special Study only addresses the liquid train process of the WWTP relative to organic design capacity; therefore, this section is not applicable.

# D. Land Use Regulations and Plans Relating to the Use and Protection of Water Resources

This Special Study only addresses the liquid train process of the WWTP relative to organic design capacity; therefore, this section is not applicable.

## E. Identification of Sewage Planning Needs

The 2022 Chapter 94 Report indicates that the projected maximum month average influent loading at the WWTP in the year 2027 will be 39,343 lbs/day. The existing permitted capacity of the WWTP per WQM Permit No. 4818402-A-1 is 39,365 lbs/day. The City anticipates reaching the permitted organic load limit in 5 to 10 years, and this Special Study evaluates alternatives to address said sewage need.

# Chapter V. Alternatives to Provide New or Improved Wastewater Disposal Facilities

#### A. Identify Alternatives to Provide for Improved Sewage Facilities

As stated in Chapter I, the primary purpose of this Special Study is to evaluate liquid train improvement alternatives recommended in the 2012 Act 537 Plan with other alternatives to address the organic design capacity at the WWTP. The other alternatives to be described in this chapter include a CEPT Alternative and a No-Action Alternative.

Prior to describing the alternatives, a discussion of the influent organic loading trends is warranted. The selected liquid train alternative from the 2012 Act 537 Plan (described below) was intended to reinstate the full hydraulic capacity of 20 mgd based on the permitted organic capacity of 39,365 lbs/day. At the time of the 2012 Act 537 Plan, the hydraulic capacity of the WWTP was thought to be 15.5 mgd based on the influent loading concentrations used in said plan (influent data from 2004 to 2007). It should be noted that the 2012 Act 537 Plan included a previous planning effort from 2004 and included a discussion of increasing BOD influent concentrations from previous years. The 2012 Act 537 Plan noted that since 1995, a significant increase in influent BOD concentrations had been observed. The reasons cited for this increase in BOD influent concentrations between the years 1995 and 2004 were as follows:

- The Bethlehem Steel operations were terminated, which eliminated a significant amount of flow that had diluted BOD concentrations.
- Water saving devices had become standard in new construction, which reduced the amount of water needed to convey a given amount of waste.
- Recycling had encouraged more people to rinse partially empty jars, bottles and other recyclable containers resulting in higher BOD concentrations being discharged into the sanitary sewer system.
- The use of garbage disposal units had increased the amount of concentrated organic waste being discharged into the sanitary sewer system.

After the 2012 Act 537 Plan was adopted, the City continued to see increased influent organic loading concentrations which prompted the need to revisit Act 537 planning relative to liquid train improvements as described in the December 19, 2018 letter from City to PADEP referenced in Chapter I.B. of this Special Study and included as Appendix A. As a precursor to Act 537 Planning, in 2017 the City re-evaluated organic and hydraulic trends at the WWTP and found that the hydraulic flow decreased while the organic load increased in the 10 years since the 2012 Act 537 Plan data set. This reevaluation found that based on influent data from 2015-2017, the design organic loading of 39,365 lbs/day would be reached at 12.3 mgd if no action were taken. Further analysis of data from 2018-2019 found that hydraulic flow had increased and organic influent concentrations had decreased concluding that the design organic loading would be reached at 14.4 mgd. A long-term indication of the influent concentration trends is found in Figure 1 below.

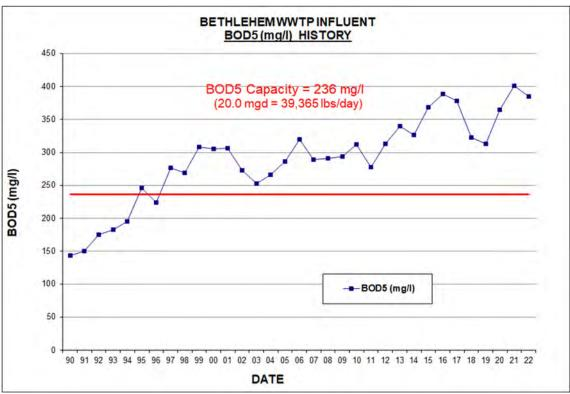


Figure 1. Long Term Indication of the Influent Concentration Trends

#### 1. 2012 Act 537 Plan Recommended Liquid Train Improvements Alternative

The 2012 Act 537 Plan pertaining to liquid train components of the treatment process were primarily aimed at restoring the originally permitted flow of 20 mgd. For the purposes of the alternative's evaluation, the primary recommendation of the 2012 Act 537 Plan was the construction of additional bioreactor volume, which consisted of the installation of a new 4.5 MG aeration train to be constructed on the area of the existing trickling filters. This new treatment train would operate in parallel with the existing tankage, receive 50% of plant flow, and utilize the existing final clarifiers as a dedicated solids separation step. Designed at a deeper depth (18 feet), this new train would utilize diffused air instead of the mechanical surface aerators in use on the existing aeration train.

The 2012 Act 537 Plan liquid train selected alternative also included a retrofit of the existing aeration tanks surface aerators with new generation higher efficiency surface aerators and incorporation of anoxic selector zones, comprising roughly 8% of the total tank volume, into both the new and existing tankage. The incorporation of anoxic selector zones would involve some baffling and the installation of sub-surface mechanical mixers to provide mixing without oxygen transfer.

A discussion of these primary elements of the 2012 Act 537 Plan selected alternative related to the liquid train follows.

#### Installation of Additional Reactor Volume

The addition of the new aeration train, paired with the existing final clarifiers, would operate in parallel to the existing aeration tanks and intermediate clarifiers. The intended 50/50 split of primary effluent requires that the biological capacity of the proposed

treatment train be equivalent to the existing treatment train. The additional volume proposed (4.5 MG) is essentially equal to the volume provided by the existing train, if operated at the same MLSS concentration and RAS rates, the hydraulics and solids loading on the final settling tanks (FSTs) would be as noted in Table 1.

Table 1. The hydraulic and solids loading on the final settling tanks (FSTs)

	With Two	With One	Typical Design
	FSTs Online	FST Online	Guidelines
Surface Overflow Rate @ 10 mgd, gallon per day per square feet	350	700	400-700
Solids Loading Rate @ 10 mgd, pound per day per square feet	12	24	24-36

In looking at the resultant loadings on the final settling tanks, the solids loading rate is well within guidelines even with one FST out of service. In terms of hydraulic loading, however, with one FST out of service, the surface overflow rate (SOR) is marginal. This is made even worse by the shallow depth of the FSTs, which have an SWD of only 10 feet, compared to the intermediate settling tanks at 14 feet SWD. The addition of a second parallel treatment train is a technically feasible alternative to achieving full 20-mgd capacity. The primary operational disadvantage of this alternative is the difficulty of running two parallel treatment trains with different hydraulic grade lines and that the existing lack of secondary clarifier redundancy is not resolved, but in fact, replicated.

While not identified in the 2012 Act 537 Plan, an additional intermediate settling tank (IST) and FST clarifier would be required under this alternative. With the loss of either one IST or FST, the affected train would not have capacity for treatment of 25 mgd each during a wet weather event of 50 mgd so by-pass would still be necessary for a portion of the flow. In addition, the depth of the FSTs is only 10 feet, so it's unlikely that they will perform even as well as the 14-foot ISTs, which currently are overloaded when one unit is out of service. Also, the use of the FST for a parallel train would remove this unit from service during wet weather by-pass conditions, which presently is possible without plant upset since the solids loading from the main plant flow from the trickling filter effluent is low on the FSTs where combined with primary clarifier effluent by-pass flows. If the FSTs are now used as a parallel train, excessive by-pass flows would need to be routed to the effluent side of the FST for disinfection, which may impact performance and ultimately increase TSS in the effluent during wet weather events.

#### **Aeration of Proposed and Existing Treatment Trains**

The next element of this alternative is to upgrade the surface aerators in the existing treatment train to a newer generation, more efficient surface aerator and install fine bubble diffusers (FBD) in the proposed train, which would operate at a deeper depth. It is recognized that FBD are often used at relatively deep depths of tankage, and it is further recognized that FBD would less likely be employed in the shallower depths of the existing bioreactors. However, it should be noted that the WWTP has in the past struggled with cold weather nitrification. While a subsurface diffuser system would not usually be employed in a shallow SWD, in this case, 12 feet, for efficiency reasons, a sub-surface aeration technology is better at retaining heat, in some cases by 3°C or more. Additionally, the ability to independently control oxygen transfer and mixing is an advantage in the event the plant must treat for total nitrogen (TN) in the future.

# **Incorporation of Pre-anoxic Zone in Both Proposed and Existing Treatment Trains**

The final major element of this alternative is to incorporate an anoxic zone consisting of 8% of the total volume on the front end of both the existing and proposed bioreactor trains. While it is within normal operating parameters to include some anoxic volume to be used as a selector, it would be preferable to incorporate a pre-anoxic zone sized more in the range that would be typically applied in TN treatment processes [e.g., an Modified Ludzack-Ettinger (MLE) process]. While the plant does not currently have a TN limit, such a configuration would allow the WWTP to address permit modifications in the future, reduce oxygen demand and sludge production, and maximize the recovery of alkalinity. The WWTP has had some success with an "ad hoc" version of this configuration. Further optimization would result by allocating more in the order of 25-33% of the total volume for pre-anoxic operation. To maintain enough aerobic volume when nitrification kinetics are depressed (e.g., in cold weather), the pre-anoxic volume would have aeration capabilities as well.

#### 2. Chemically Enhanced Primary Treatment (CEPT) Alternative

CEPT is a rather simple approach that is used to improve the performance of primary settling, both in terms of BOD and TSS removal. CEPT adds a coagulant, such as alum, ferric chloride (ferric) or polyaluminum chloride (PAC), and a small amount of polymer to increase flocculation and make the settling process faster and more efficient than conventional primary settling. This approach can reduce both TSS and BOD load into the activated sludge process. This improved primary effluent quality is also beneficial during wet weather operational mode at the WWTP when primary effluent is diverted around the activated sludge process to prevent a hydraulic overload.

In order to better ascertain the anticipated capacity improvements that CEPT provides, a series of sensitivity analyses were performed to project the response of the plant to increases in organic loading with a CEPT system. This analysis entitled, *City of Bethlehem WWTP Capacity with Chemically Enhanced Primary Treatment*, dated April 2023, is included as Appendix G. The results of the analysis indicate that, with CEPT, the WWTP can treat 50,000 lbs/d of BOD. An aerial photograph of the WWTP showing the location of the CEPT system can be found as Appendix H.

Additional benefits of this approach are as follows:

- Improved (i.e., reduced) TSS and BOD loading to secondary process means that
  there will be less waste activated sludge. Lowering solids removal from
  secondary (i.e., WAS) while holding MLSS constant increases the solids
  retention time and will improve nitrification stability.
- Removing more BOD in the form of primary sludge will increase organic loading to the digesters, improving gas production. Primary sludge is more digestible than WAS and has a higher caloric value.
- Reducing BOD load to secondary also reduces oxygen demand. Instead of
  consuming energy to aerobically treat the BOD in the secondary process, more
  energy is recovered in the form of biogas production.
- CEPT would also improve the City's wet weather treatment strategy. When wet
  weather flow exceeds the process capacity of the aeration basin, additional flow
  is diverted to four trickling filters, and the enhanced primary settling efficiency

from CEPT reduces BOD and TSS loading to the tricking filters, final settling, and disinfection systems.

#### 3. No-Action Alternative

A No-Action alternative is not deemed acceptable. As stated earlier, the 2022 Chapter 94 Report indicates that the WWTP is projected to be very close to the permitted organic design capacity in the year 2027. As such, it would be projected that the City would be unable to meet the sewage treatment needs of the tributary municipalities in the year 2028, which would prevent the City from meeting both the short term and long-term sewage treatment needs of the tributary municipalities. This would have a negative impact on residential, commercial and industrial growth in the tributary municipalities and thus impact overall economic conditions. A No-Action alternative could also lead to organic load exceedances in the effluent, which could cause negative environmental impacts such as water quality degradation of the Lehigh River. Said impacts could also cause a loss in recreational opportunities associated with the Lehigh River.

## **Chapter VI. Alternatives Evaluation**

#### A. Consistency Evaluation

Under the Act 537 planning process, feasible alternatives as identified in Chapter V must be further evaluated for consistency with other environmental planning and regulatory programs, financial feasibility, and administrative requirements. The consistency of these alternatives relative to applicable planning and regulatory programs is discussed in the following sections. For the purposes of this chapter, the 2012 Act 537 Plan Liquid Train Alternative and the CEPT Alternative are deemed feasible.

#### 1. Clean Water Act

The alternatives described do not present any known conflicts with the Clean Water Act.

#### 2. Chapter 94 Municipal Wasteload Management Plan

The alternatives described do not present any known conflicts with the 2022 Bethlehem WWTP Chapter 94 Report.

#### 3. Federal Water Quality Act

The Federal Water Quality Act of 1987 establishes specific planning requirements for wastewater facilities applying for federal funding assistance. It is not anticipated that the City will be seeking federal funding for the alternatives described in this Special Study.

#### 4. Comprehensive Plans

Given the limited scope of this Special Study, Comprehensive Plans of the tributary municipalities and the County were not reviewed.

#### 5. Anti-Degradation Requirements of Chapters 93, 95, and 102

Chapters 93 and 95 of Pa Code Title 25 address water quality criteria of receiving streams and wastewater treatment requirements, respectively. The effluent limits per the WWTP NPDES Permit No. PA0026042-A-1 are for an average daily flow of 20 mgd to the Lehigh River as noted in Table 2.

**Table 2. Effluent Limitations** 

	Mass Units	(lbs/day) (1)		Concentrations (mg/L)			
Discharge Parameter	Monthly Average	Weekly Average	Minimum	Monthly	Weekly Average	Instantaneous Maximum (2)	
Flow							
CBOD₅	4,170	6,672		25	40	50	
Total Suspended Solids	5,004	7,506		30	45	60	
NH <sub>3</sub> -N (5/1 to 10/31)	834			5.0		10.0	
NH <sub>3</sub> -N (11/1 to 4/30)	2,502			15.0		30.0	
рН				6.0 to 9.0 Units at <i>A</i>			
Fecal Coliform (5/1 to 9/30)				200/100 ml		**	
Fecal Coliform (10/1 to 4/30)				2000/100 ml			
Total Residual Chlorine				0.50		1.20	

<sup>\*\*</sup>Not greater than 1000/100 ml in more than 10% of the samples tested.

Both of the described alternatives are consistent with the required effluent limits.

#### 6. State Water Plan

The alternatives described do not present any known conflicts with State Water Plans.

#### 7. Pennsylvania Prime Agricultural Land Policy

The alternatives described do not present any known conflicts with Pennsylvania Prime Agricultural Land Policy.

#### 8. County Stormwater Management Plan

The alternatives described do not present any known conflicts with the County Stormwater Management Plan.

#### 9. Wetland Protection Standards

No wetland disturbance is directly proposed pursuant to this planning effort, and no inconsistency exists.

#### 10. Pennsylvania Natural Diversity Inventory (PNDI)

As previously discussed, WQM Permit No. 4818402-A-1 (see Appendix E) was issued on April 28, 2022 for the CEPT system. PNDI clearance was confirmed as part of this WQM permitting.

<sup>(1)</sup> When sampling to determine compliance with mass effluent limitations, the discharge flow at the time of sampling must be measured and recorded.

<sup>(2)</sup> The Instantaneous Maximum Discharge Limitations are for compliance use by PADEP only. Do not report instantaneous maximums on Discharge Monitoring Reports (DMRs) or supplemental DMRs unless specifically required on those forms to do so.

#### 11. Pennsylvania Historic Preservation Act

As previously discussed, WQM Permit No. 4818402-A-1 (see Appendix E) was issued on April 28, 2022 for the CEPT system. PHMC clearance was confirmed as part of this WQM permitting.

#### B. Resolution of Inconsistencies

It does not appear that any of the alternatives described are inconsistent with the programs and policies discussed above.

#### C. Water Quality Standards and Effluent Limitations

The alternatives described are consistent with the effluent limitations as described in Section A.5 above.

#### D. Costs

2012 Act 537 Plan Recommended Liquid Train Improvements Alternative – as presented in the 2012 Act 537 Plan, the cost for these improvements was \$26,854,000. Adjusting to 2022 dollars, the cost would be approximately \$38,000,000.<sup>3</sup>

CEPT Alternative – the cost for installation of the CEPT system is \$1,400,000, which is based on an accepted bid. This estimate is based on a 12,500-gallon high density linear polyethylene chemical storage tank with a chemical feed system on a concrete slab.

## E. Funding

As described in Chapter I of this Special Study, the liquid train improvements described in the 2012 Act 537 Plan were part of the overall selected alternative that also included improvements to the collection and conveyance system, solids handling system and other miscellaneous improvements to the WWTP to address aging equipment. The overall costs for said improvements was estimated to be \$73,104,300 in 2008. The 2012 Act 537 Plan anticipated that the cost for the selected alternative to be shared among the tributary municipalities and the City and also recommended that the City apply for PennVEST funding to secure low interest loans.

For the CEPT alternative, it is anticipated that the City would fund the improvements through their existing capital reserve account. There is no need for additional borrowing.

## F. Phasing

The 2012 Act 537 Plan envisioned that the liquid train improvements would be phased based on short-term and long-term needs. Short term improvements would address the need to maintain current plant operations and equipment age and condition. Long term needs would address improvements address future growth and the need to restore the original plant capacity of 20 mgd.

Given the relative simplicity of the CEPT alternative, phasing of said alternative is not warranted.

.

<sup>&</sup>lt;sup>3</sup> Consumer Price Index Calculator; Bureau of Labor Statistics.

# **G.** Administrative Requirements and Legal Authority

The City has the administrative capability and legal authority to implement the alternatives described in this Special Study.

# **Chapter VII.Institutional Evaluation**

## A. Existing Authorities

There are no existing municipal wastewater authorities in the City of Bethlehem.

#### B. Institutional Alternatives

No new municipal departments would need to be created for the implementation of the selected alternative. The City currently operates and maintains the WWTP and is capable of implementing the selected alternative. Funding for the selected alternative is described in Chapter VI.

#### C. New Administrative Activities

The City has the staff and the administrative resources in place to implement the selected alternative. No new administrative activities are required to implement the selected alternative.

#### D. Selected Institutional Alternative

The selected institutional alternative for implementation of the selected alternatives is implementation by the City of Bethlehem.

# Chapter VIII. Selected Alternatives and Implementation Schedule

#### A. Selected Alternative

The selected alternative that best meets the needs of the City to address the organic loading issue is the implementation of the CEPT alternative. The implementation of the CEPT alternative provides a great deal of value in terms of increasing WWTP's organic design capacity at a small fraction of the cost estimated for implementation of the 2012 Act 537 Plan recommendations. CEPT will also improve nitrification stability by reducing the organic and solids load to the secondary process, which in turn decrease WAS production and increases SRT at the same MLSS to improve nitrification stability and ammonia treatment. As shown in the Implementation Schedule below, the City has already received a Part II Permit for the installation of a CEPT system to address the ammonia Notice of Violation.

CEPT would also improve the City's wet weather treatment strategy. When wet weather flow exceeds the process capacity of the aeration basin, additional flow is diverted to four trickling filters, and the enhanced primary settling efficiency from CEPT reduces BOD and TSS loading to the tricking filters, final settling, and disinfection systems. With the implementation of CEPT, the organic design capacity of the WWTP can increased to 50,000 lbs/day BOD.

## B. Financing Plan

No capital financing will be required to implement the selected alternatives.

## C. Implementation Schedule

The Implementation Schedule for the selected alternatives is as follows:

Complete Draft Plan	May 2023		
Public Agency Review	May-July 2023		
30-Day Public Comment Period	July 2023		
City and Tributary Municipalities Adopt Special Study	August 2023 – January 2024		
City submits Plan to PADEP	February 2024		
PADEP Approves Plan	Time Zero		
City Submits Part II Permit to increase organic design capacity	30-days from Time Zero		
of WWTP to 50,000 lbs/day			
PADEP Approves Part II Permit	90-days from Time Zero		
City Implements Selected Alternative – CEPT System	* See below		

<sup>\*</sup>As mentioned in Chapter III, the City has already received a Part II Permit for CEPT for the purposes of addressing ammonia exceedances. CEPT is also the selected alternative for addressing the organic loading issue as described throughout this Special Study. Construction of the CEPT system began in January 2023 and is expected to be completed in January 2024.

# **Appendices**

# Appendix A

**City of Bethlehem Act 537 Plan Update Correspondence** 

www.bethlehem-pa.gov Phone: 610-865-7207 Fax: 610-865-7331

December 19, 2018

Robert Corby, Sewage Planning Specialist Clean Water Program Pennsylvania Department of Environmental Protection Northeast Region – Bethlehem District Office 4530 Bath Pike Bethlehem, PA 18017

Re: City of Bethlehem Act 537 Plan Update

Dear Mr. Corby:

The City of Bethlehem's Act 537 Plan Update Revision was approved by PaDEP in August 2012. Since that time, the City has completed several wet stream process and solids handling improvements at the wastewater treatment plant (see attached list). Based on current operating conditions, we believe it is prudent to conduct another Act 537 Plan Update, but one that is limited in scope.

We recommend that a new Act 537 Plan Update should focus on the following items:

- Update flow and load trends based on current conditions The information used in the 2012 Act 537 Plan is from the 2002-2007 timeframe. We will use more recent data to get a better understanding of current conditions and future trends.
- Re-evaluate wet stream process alternatives and include any new or alternative technologies in the updated plan We anticipate the next major round of improvements will occur in the wet stream processes.
- Perform a cursory review of solids handling processes Several major solids handling projects have been completed in the past six years; evaluate the need for any future improvements.
- Perform a cursory review of Contributing Municipality requirements and make changes as needed to future growth projections. Projected flows from East Allen Township should be added to the list of contributors.
- Update recommendations, budgets, and implementation schedule for system improvements – Develop a revised plan for the WWTP and collection systems based on current conditions and projected needs.

Note that the City does not anticipate any change in overall projected influent flow and loads as defined in the 2012 Act 537 Plan.

In accordance with PaDEP guidelines on Plan Revisions, the City would like to schedule a meeting with appropriate DEP representatives to discuss our approach and the proposed scope for an Act 537 Plan Update before we engage a professional consultant. Our goal is to complete this effort in calendar year 2019.

I will follow-up with you to schedule a meeting in January 2019. In the meantime, do not hesitate to contact me at the above number should you have any questions or require any additional information.

Sincerely,

Edward J. Boscola, P.E.

Edward & Bracola

Director - Water and Sewer Resources

City of Bethlehem

Cc: Jack Lawrence – Bethlehem WWTP Superintendent

Matt Dorner - Chief Engineer, City of Bethlehem

Rob Stermer - Environmental Group Manager, PaDEP

File

# **BETHLEHEM WWTP**

# CSO LTCP / ACT 537 - CONSTRUCTION PROJECTS

PROJECT	DESCRIPTION	WQM PERMIT	START DATE	SUBSTANTIAL COMPLETION DATE	TOTAL COST
Activated Sludge Upgrade	Replace 10 surface aerators Install Dissolved Oxygen monitoring and control system	N/A	2009	June 2011	\$2,500,000
Digester / WAS Thickening Phase I	Conversion of Secondary Digester-1 to Primary Digester-3 New mixing and heating in Primary Digesters-1,3 Two Gravity Belt Thickener Units	4811401	2011	PD-3 - July 2013 PD-1 - April 2014	\$9,800,000
Digester / WAS Thickening Phase II	New Concrete Roof on Primary Digester-2 New mixing and heating in Primary Digester-2	31	2015	PD-2 - August 2017	\$2,500,000
CSO Relocation - CSO 012	Relocation of CSO Outfall 004 New CSO Outfall 012 Facility into Lehigh River	4812402	2013	February 2016	\$3,500,000
Dewatering Facility and Effluent Pump Station	New facility with two centrifuges, polymer system, sludge pumps Two new effluent pumps - Increase plant capacity to 50 mgd	4813402	2013	April 2017	\$12,800,000
Bar Screen and Detritor Replacement	Four new bar screens and detritors Washer/Compactor/Grit Removal	4818402	2019	TBD	\$2,500,000 (Budget)
Non-Potable Water Upgrade	New non-potable pumps Water for plant processes	N/A	2018	2019	\$600,000 (Budget)
Disinfection Alternatives Evaluation	Analysis of alternatives to gaseous chlorination (Study)	TBD	2018	2019	\$40,000 (Budget)
Centrate Sidestream Treatment	Ammonia treatment of centrate	TBD	2019	TBD	\$1,500,000 (Budget)

# Appendix B

2022 Chapter 94 Municipal Wasteload Management Annual Report

www.bethlehem-pa.gov Phone: 610-865-7168 Fax: 610-865-7216

March 31, 2023

Bharat R. Patel, P.E. Environmental Program Manager Clean Water Program PADEP - Northeast Regional Office 2 Public Square Wilkes-Barre, PA 18701-1915

Re:

2022 Municipal Wasteload Management Annual Report

City of Bethlehem, PA Northampton County

NPDES Permit No. PA-0026042

Dear Mr. Patel:

In accordance with Section 94.12 of the Pennsylvania Code, Title 25, Chapter 94 "Municipal Wasteload Management", enclosed is the City of Bethlehem's 2022 Municipal Wasteload Management Annual Report, in duplicate.

If you have any questions or comments, please feel free to contact me at 610-865-7168.

Sincerely,

Jack Lawrence Superintendent

Wastewater Treatment Plant

JAK Lamme

Encl.

Cc: E. Boscola

File

# **2022**

# CHAPTER 94 MUNICIPAL WASTELOAD MANAGEMENT ANNUAL REPORT

# **CITY OF BETHLEHEM**


PREPARED BY

Mulmul -

Jack Lawrence, Superintendent Wastewater Treatment Plant

SUBMITTED BY

Edward J. Boscola, P.E., Director Water and Sewer Resources



# **TABLE OF CONTENTS**

1.0	INT	RODU	CTION	1
2.0	EV	ALUAT	TION OF SEWER SYSTEM	2
2	2.1	COLLE	ECTION SYSTEM	2
		2.1.1	General	2
		2.1.2	Sewers	2
		2.1.3	Lift Stations	2 2 3
		2.1.4	- 4	
		2.1.5	, •	4
		2.1.6		4
		2.1.7	•	5
			Implementation of Nine Minimum Controls	5
			I & I Reduction Program	2 5 5 7 7
			Planned Sewer System Improvements	
			Sewer System Extensions	8
		2.1.12	Municipal Industrial Pretreatment Program	8
	2.2	WAST	EWATER TREATMENT PLANT	Ş
		2.2.1	General	g
		2.2.2	Capital Projects	9
		2.2.3	Biosolids Disposal	. 10
		2.2.4	Act 537 Plan	10
3.0	WA	ASTEW	ATER TREATMENT PLANT LOADINGS	12
	3.1	REVIE	W OF WWTP MONITORING DATA	12
			AGE TREATMENT	13
			YSIS OF HYDRAULIC AND ORGANIC LOADINGS	13
			METER CALIBRATIONS	15

# TABLE OF CONTENTS (Continued)

TABLES After PAGE	=
TABLE 2-1 SUMMARY OF SEWER MAINTENANCE	2
TABLE 2-2 SUMMARY OF COMBINED SEWER OVERFLOW EVENTS	4
TABLE 2-3 CSO-RELATED IN-PLANT BYPSASS EVENTS	5
TABLE 2-4 SUMMARY OF SANITARY SEWER OVERFLOW EVENTS	5
TABLE 2-5 WATER QUALITY MONITORING DATA	7
TABLE 2-6 INFLOW INFILTRATION REDUCTION 7	7
TABLE 2-7 SUMMARY OF BIOSOLIDS DISPOSAL RECORDS 1	0
TABLE 3-1 SUMMARY OF WWTP PERFORMANCE DATA 1	2
TABLE 3-2 SUMMARY OF MISCELLANEOUS WWTP MONTHLY	
	2
	3
	3
ORGANIC LOADINGS	
	3
LOADING PROJECTIONS	
	4
	4
	4
	4
TABLE 3-10 SUMMARY OF CITY-APPROVED PLANNING MODULES 1	4
<u>FIGURES</u>	
FIGURE 2-1 WATER QUALITY MONITORING LOCATIONS	7
FIGURE 3-1 PAST AND PROJECTED HYDRAULIC LOADINGS 1	3
FIGURE 3-2 PAST AND PROJECTED ORGANIC LOADINGS 1	3
ATTACHMENTS	
ATTACHMENT 1 STREET DEPARTMENT ANNUAL REPORT ATTACHMENT 2 CSO PUBLIC NOTICE	
APPENDICES	
APPENDIX A APPENDIX B APPENDIX C APPENDIX C APPENDIX C APPENDIX D	

## 1.0 INTRODUCTION

In accordance with Chapter 94 of Title 25 of the Pennsylvania Code, the City of Bethlehem (City) is submitting its Municipal Wasteload Management Annual Report to the Pennsylvania Department of Environmental Protection (PADEP) for the calendar year 2022. This Report includes the following:

- 1. A discussion of the condition of the City's sewer system. Includes sewer system monitoring, maintenance, sewage lift stations and Combined Sewer Overflows;
- 2. A discussion of the City's WWTP. Includes operation, maintenance, analyses of plant loadings and removal efficiencies and flow metering calibration reports;
- 3. Line graphs depicting the monthly average flows and monthly average organic loading for each month for the past five years and projecting the monthly averages for the next five years. Includes a discussion of the basis for the projections;
- 4. Contributing municipalities' information attached in Appendix B. Includes maps showing all sewer extensions in the past year as well as lists summarizing the extensions and the population served;
- 5. City of Bethlehem's 2022 Industrial Pretreatment Program Annual Report is attached in Appendix C.

## 2.0 EVALUATION OF SEWER SYSTEM

#### 2.1 COLLECTION SYSTEM

#### 2.1.1 General

The City of Bethlehem owns, operates and maintains wastewater collection, conveyance and treatment facilities located within its corporate borders. The City's conveyance facilities include approximately 250 miles of gravity sewer lines, which vary in size from 8 to 66 inches in diameter, six lift stations and their attendant force mains that serve small specific areas and five major siphons. In addition to the City, the service area of the WWTP includes the municipalities (whole or in part) of Hanover Township Northampton County, Hanover Township Lehigh County, Hellertown Borough, Fountain Hill Borough, Bethlehem Township, Freemansburg Borough, the City of Allentown, Salisbury Township, Lower Saucon Township, Palmer Township, Lower Nazareth Township and East Allen Township.

The City maintains 51 miles of sewer lines in Hanover Township Northampton County. Sewer lines and pump stations in the remaining contributing municipalities' sewer systems are maintained by each of those communities. Information on the contributing municipalities' systems can be found in Appendix B.

#### **2.1.2 Sewers**

The collection and conveyance sewers functioned in a satisfactory manner in 2022. The City's preventive maintenance program for the sewer lines and manholes consists of:

- Flushing and rodding as many sewer lines as possible during the year;
- TV sewer lines for leaks, blockages and I & I reduction;
- Cleaning, inspecting, and repairing manholes found to be defective;
- Checking sewer lines in various problem areas throughout the City for root intrusion, solids deposition, and other potential blockages.

In 2022, the City's Sewer Maintenance Bureau continued to treat 85 locations throughout the City with Quorym ProBac MicroTabs for grease control. The dissolvable MicroTabs product adds grease-eating bacteria into the sewer mains. The City's Sewer Maintenance Bureau continued its increased flushing operations. An additional flusher unit was purchased in 2020. This improved the operation of the collection system and avoided potential problems, especially during Covid-19 with increased use and disposal of cleaning supplies (rags, mops, flushable wipes). The preventive maintenance activities performed on the collection system in 2022 are summarized on Table 2-1.

TABLE 2-1
CITY OF BETHLEHEM

#### SUMMARY OF SANITARY SEWER LINE MAINTENANCE - 2022

Month	Lift Stations	Siphons	Watch List	Flushing	Preventive	Flushing I	Emergency	Line	TV ins	pection	Dye Tests
	Checked	Checked	Checked	Amount	Footage	Amount	Footage	Excavations	Amount	Footage	1
	(6 Weekly)	(5 Weekly)	(50 Weekly)								
											l
January	24	20	200	378	80,484	1 <del>9</del>	4,120	1	1	60	1
February	24	20	200	242	53,338	16	3,810		29	5,967	
March	30	25	250	251	61,386	15	4,574	3	3	1,400	
April	24	20	200	190	48,266	21	3,050	2	2	455	
May	24	20	200	154	39,436	8	2,455	1	14	2,582	
June	30	25	250	141	35,812	11	2,812	1 1	14	1,985	
July	24	20	200	230	57,938	11	3,765		5	1,644	
August	30	25	250	131	35,731	15	4,095	1 1	16	4,130	İ
September	24	20	200	78	21,040	9	5,375	1 1	11	2,715	
October	24	20	200	116	27,857	11	2,716	1 1	12	2,370	1
November	30	25	250	114	32,594	15	3,417		8	1,525	1
December	24	20	200	58	17,280	21	7,360		2	350	
Total	312	260	2,600	2,083	511,162	172	47,549	10	117	25,183	0

#### SUMMARY OF SANITARY MANHOLE MAINTENANCE - 2022

Month	MH Checked	Visual Flow Checks	MH Renewal	MH Reset
January	967	967		1
February	677	677		
March	830	830		
April	723	723		
May	670	670		
June	642	642		
July	618	618		
August	543	543		
September	641	641		
October	450	450		
November	447	447		
December	609	609		
Total	7,817	7,817	0	1

Service Calls		PA One Call	Water
Requests	Footage	Marking (Act 287)	Usage (gai)
19	4,120	787	90,025
16	3,810	790	84,032
15	4,574	1,313	69,700
21	3,050	1,639	62,236
8	2,455	1,500	39,080
11	2,812	1,489	39,300
11	3,765	1,395	66,700
15	4,095	1,532	45,200
9	5,375	1,442	22,000
11	2,716	1,311	38,050
15	3,417	1,268	40,675
21	7,360	832	32,500
172	47,549	15,298	629,498

#### 2.1.3 Lift Stations

Operation of the City's six sewage lift stations was satisfactory in 2022. The following is a description of the six lift stations:

- 1. <u>Airport Road Lift Station</u> Services a small built-up area of Lehigh Valley Industrial Park I and the Lehigh Valley International Airport. This station has two 900-gallon per minute (gpm) Fairbanks Morse pumps. In 2021, both motors were rebuilt and one pump was replaced. In 2022, a new controller and 100 amp breaker were installed.
- 2. <u>Brighton Street Lift Station</u> This station was built in 1969 and services a three block residential area. This station contains two four-inch, 100-gpm Smith and Lovelace pumps.
- 3. <u>Langhorne Avenue Lift Station</u> This station was built in 1970 and services a three-block residential area. This station contains one four-inch, 100-gpm Flygt pump and one 120-gpm Homa pump (installed in 2005). In 2022, a new controller was installed.
- 4. <u>Conestoga Street Lift Station</u> This station was built in 1997 and replaced the former Lehigh Street Lift Station. The lift station services approximately 2,700 feet of sewer line with approximately 17 EDU connections. This station contains two 50-gpm ABS grinder pumps.
- 5. <u>Applebutter Road Lift Station</u> This station was built in 1991 and services Lower Saucon Township, the IESI-Bethlehem Landfill and Calpine Electric. In 2015, the lift station was upgraded with new electric service and three new 314-gpm ABS pumps. The total station capacity is 0.904 million gallons per day (mgd).
- 6. <u>LVIP VII Lift Station</u> This station was built in 2007 and services the Easton Road portion of the LVIP VII industrial park. The station contained two 56-gpm Hydromatic grinder pumps. In 2019, the lift station was upgraded with two new 100-gpm ABS Piranha pumps and a Cummins 36 KW generator. In 2021, a bubbler system was installed to help fight a solids issue. In 2022, both lift station pumps failed due to an excessive solids discharge. They were replaced with two new 100-gpm ABS Piranha pumps.

The lift stations are checked daily (or when possible due to manpower) and all equipment is routinely lubricated and maintained. The lift stations are constantly monitored by the City's SCADA System and have alarms to indicate any malfunctions. None of the lift stations are equipped with flow meters to monitor total flows handled by each station. However, none of these stations are expected to be hydraulically overloaded in the next five years since they serve relatively small, built-out areas. In 2023, design plans are underway to install a flow meter at the Applebutter Road Lift Station.

In addition, several contributing municipalities operate sewage lift stations. Information on their maintenance and flows can be found in their reports. None of these stations are expected to be hydraulically overloaded in the next five years according to the contributing municipalities' reports.

#### 2.1.4 Siphons

Operation of the five (5) major siphons in the collection system was satisfactory in 2022. Each siphon is inspected weekly to ensure proper operation. Each siphon will be cleaned as necessary. No siphon overflows were reported in 2022.

#### 2.1.5 Intermunicipal Metering Stations

The City wants to accurately monitor all flows from outside municipalities to find excessive inflow/infiltration and any excess permitted flows. Currently, Bethlehem Township, Hellertown, Lower Saucon Township, Lower Nazareth Township, Fountain Hill, Hanover Township Lehigh County (partial), East Allen Township and Salisbury Township use sewer meters to monitor their flows. However, water consumption records are used for the City of Bethlehem, Allentown, Freemansburg, Hanover Township Northampton County and Hanover Township Lehigh County (partial). The water records are utilized due to number of connection points which make the use of sewer meters impractical and not cost effective.

### 2.1.6 Combined Sewer Overflows (CSOs)

Part A of the City's NPDES Permit No. PA0026042 A-1 authorizes discharges from the Combined Sewer Overflow (CSO) discharge points located at the City's WWTP. It authorized the activation of the new CSO 012 facility discharge point along the Lehigh River. Full operation was completed on April 21, 2016. The CSO 012 facility is a relocation of CSO 004 facility. Per the Permit, at that time Outfall 004 became de-activated. However, Outfall 004 is maintained as an emergency outfall. The CSO outfall discharge points are identified in the NPDES Permit as follows:

Outfall Number	<u>Description</u>	Receiving Stream
003	36" South Influent Overflow	Saucon Creek
012	Two (2) – 36" North Interceptor Overflows	Lehigh River
004 (Emergency Outfall)	48" North Influent Overflow	Saucon Creek

The CSO outfalls are inspected monthly and maintained as needed. All CSO outfalls were in operation during 2022. In 2022, there were zero (0) CSO discharge events from Outfall 003 and two (2) CSO discharge events from Outfall 012. The CSO 012 discharge events were caused by

heavy rainfall from storms and the influent pump limitations (pumps out-of-service). In 2022, there were zero (0) emergency discharge events from Outfall No. 004. The CSO 012 discharge events were monitored and characterized and shown on Table 2-2.

The City's amended Long Term Control Plan (LTCP) revision was submitted to USEPA and PADEP on August 31, 2009. Included was an August 2009 "Updated Implementation Report for the Nine Minimum Technology Based Combined Sewer Overflow Controls". On October 15, 2010, a PADEP letter stated their concurrence with the LTCP. On October 19, 2010, an USEPA letter stated that the City has met the conditions for its LTCP.

Per the LTCP, construction of the \$3.2 million CSO Outfall 004 Relocation Project commenced in 2014. The project relocated CSO Outfall 004 from the Saucon Creek to the new CSO Outfall 012 along the Lehigh River, upstream of the Northeast Trunk Line. This should eliminate reoccurrence of the NE Trunk Line CSO-related wet-weather overflows.

During wet-weather events, a CSO-related in-plant bypass at the WWTP is essential to prevent a biomass washout from the activated sludge system and assure efficient operation. During a CSO-related in-plant bypass, flow in excess of 20 mgd is diverted around the activated sludge system (aeration basin and intermediate clarifiers) and directly to the trickling filters and final clarifiers. All plant flow is chlorinated prior to discharge. During 2022, the WWTP had six (6) CSO-related in-plant bypasses due to wet-weather events. Attached is a Table 2-3 listing the CSO 012 discharge events and CSO-Related In-Plant Bypass events.

#### 2.1.7 Sanitary Sewer Overflows (SSOs)

In 2022, there were seven (7) dry-weather Sanitary Sewer Overflow (SSO) events from the City's sewer collection system. The SSO events were caused by sewer blockages due to debris, grease and/or rags. The City's Sewer Maintenance personnel worked quickly to unclog the lines (rodded/flushed) and put them back in service. Information on the dry-weather SSO events is summarized in Table 2-4.

In 2022, there was one (1) wet-weather Sanitary Sewer Overflow (SSO) event from the City's sewer collection system. The SSO event was caused by a cracked sewer main that overflowed during high flow conditions. The City's Sewer Maintenance personnel worked quickly to repair and seal the line before any more wet weather. Information on the wet-weather SSO event is summarized in Table 2-4.

The PADEP Northeast Region-Bethlehem office was immediately notified at the time of each SSO event. The City submitted documentation letters, a SSO Report and a Non-Compliance Report eDMR or an OnBase Notification to PADEP on each SSO event. Sewer Maintenance personnel have taken remedial actions to prevent occurrences in the future. Actions include increased monitoring and rodding / flushing in the affected areas. In areas with frequent excessive grease buildup, users are contacted in addition to the increased preventive maintenance. The City is also developing an Oil and Grease Program with requirements on fats, oil and grease handling and disposal.

TABLE 2-2

CITY OF BETHLEHEM

SUMMARY OF COMBINED SEWER OVERFLOW EVENTS - 2022

CSO Date	Outfall Number	Overflow Quantity (gallons)	Time & Duration	Precipitation (inches)	CBOD5 (mg/l)	TSS (mg/l)	SO QUAL NH3-N (mg/l)	ITY DATA pH (Min - Max) (Std. Units)	Fecal Coliform (# / 100 ml)
April 7 to April 8	CSO 012	1,210,000 630,000	8:18 pm - Midnight Midnight - 3:45 am	2.18"	51 38	112 106	7.2 5.3	6.9 - 7.1 7.0 - 7.2	6,000,000 4,000,000
October 13 to October 14	CSO 012	600,000 40,000	7:30 pm - Midnight Midnight - 1:00 am	2.81"	174 166	234 240	7.0 6.1	6.7 - 6.7 6.7 - 6.7	9,600,000 5,000,000

#### **TABLE 2-3**

#### CITY OF BETHLEHEM

# 2022 - COMBINED SEWER OVERFLOWS and CSO-RELATED IN-PLANT BYPASSES

DATE	IN-PLANT	ELATED BYPASS	DISCH	FALL 012) HARGE	DISCH	FALL 003) HARGE	REASON / COMMENTS
	START	ME STOP	START	ME   STOP	TI START	ME   STOP	
04-07 to 04-08	1:00 PM (4-7)	7:00 PM (4-8)	8:18 PM (4-7)	3:45 AM (4-8)			CSO from Outfall 012. CSO 012 discharge metered at 1.84 MG to Lehigh River.  (April 7 = 1.21 MG, April 8 = 0.63 MG) Total Rain Bethlehem - 2.18".  Peak plant influent flow 31.76 MGD (Limited - Influent Pumps Out-of-Service).  No CSO from Outfall 003 to Saucon Creek; South Influent Gate not closed.
04-19	6:15 AM	12:00 PM					No CSO. MH #3B. High flow wet-weather event. Influent peak 26.5 mgd.  Total Rain Bethlehem - 1.86" and flash flooding.
05-07	12:00 PM	11:45 PM					No CSO. MH #3B. High flow wet-weather event. Influent peak 31.6 mgd.  Total Rain Bethlehem - 2.78" and flash flooding.
10-04	12:50 PM	3:30 AM (10-05)					No CSO. MH #3B. High flow wet-weather event. Influent peak 30.5 mgd.  Total Rain Bethlehem - 3.34". (Hurricane Ian)
10-05	6:30 AM	3:00 PM					No CSO. MH #3B. High flow wet-weather event. Influent peak 21.0 mgd.  Total Rain Bethlehem - 3.34". (Hurricane Ian)
10-13 to 10-14	3:40 PM (10-13)	8:27 PM (10-14)	7:30 PM : (10-13)	1:00 AM (10-14)			CSO from Outfall 012. CSO 012 discharge metered at 0.64 MG to Lehigh River.  (Oct. 13 = 0.60 MG, Oct. 14 = 0.04 MG) Total Rain Bethlehem - 2.81".  Peak plant influent flow 40.93 MGD.  CSO from Outfall 003 to Saucon Creek; South Influent Gate not closed.

TABLE 2-4

#### CITY OF BETHLEHEM

#### **SUMMARY OF SANITARY SEWER OVERFLOW EVENTS - 2022**

#### DRY WEATHER EVENTS

Event Date	Location of Overflow (Manholes)	Estimated Overflow Quantity (gallons)	Time Start - End (Discovered)	Precipitation (in)	Comments
March 14	Manhole No. 472 Hasting Swale and Shakespeare Road Bethlehem	50	10:00 pm - 12:00 am	0.0"	Sanitary Sewer Overflow - Blockage Solids and grease blocking sewer main. Line was jet flushed and opened.
May 13	Manhole at LVIP VII Pump Station 1235 Easton Road Bethlehem	50	2:00 pm - 2:45 pm	0.0"	Sanitary Sewer Overflow - Pump Station Failure Heavy solids (Polymer/sludge-like) in wet well. Both pumps failed. Temporary Godwin pump utilized.
June 29	Manhole at LVIP VII Pump Station 1235 Easton Road Bethlehem	100	9:00 am - 9:06 am	0.0"	Sanitary Sewer Overflow - Temporary Pump Failure Heavy rags and excess flow from user. Temporary pump clogged and failed.
August 10	Manhole at Wegmans Drive and Route 512 Hanover Township Northampton County	1	12:30 pm - 1:50 pm	0.0"	Sanitary Sewer Overflow - Blockage Solids and grease blocking sewer main. Line was jet flushed and opened.
September 30	Manhole No. 3090 Pierce Street and Third Street (at Greenway) Bethlehem	600	1:30 pm - 5:00 pm	0.0"	Sanitary Sewer Overflow - Blockage 2A modified stone, mud and rags blocking sewer main. Line was jet flushed and opened.
December 13	Manhole No. 1022 Center Street and Market Street Bethlehem	50	11:19 am - 11:46 am	0.0"	Sanitary Sewer Overflow - Blockage Rags and grease blocking sewer main. Line was jet flushed and opened.
December 29	Manhole No. 7980 Catasauqua Road and Cloverdale Road Bethlehem	50	11:08 am - 11:46 am	0.0"	Sanitary Sewer Overflow - Blockage Grease blocking sewer main. Line was jet flushed and opened.

#### TABLE 2-2

#### CITY OF BETHLEHEM

#### **SUMMARY OF SANITARY SEWER OVERFLOW EVENTS - 2022**

#### WET WEATHER EVENTS

Event Date	Location of Overflow (Manholes)	Estimated Overflow Quantity (gallons)	Time Start - End (Discovered)	Precipitation (in)	Comments
September 1	Sewer Section No. 2901074583 Pierce Street and Third Street Bethlehem	Unknown	Unknown	Rain Events Unknown Amount	Sewer Overflow into Storm Sewer Sewer main cracked and overflowed under high flow conditions. Line was repaired with sealant and cement.

#### 2.1.8 Implementation of Nine Minimum Controls

As part of its NPDES Permit CSO requirements, the City is continuing its implementation of the Nine Minimum Controls (NMC). In 2009, the City revised and updated its Nine Minimum Controls (NMC) Plan. The "Updated Implementation Report for the Nine Minimum Technology Based Combined Sewer Overflow Controls" was reviewed and approved by PADEP and USEPA. On October 15, 2010, a PADEP letter stated their concurrence with the LTCP. On October 19, 2010, an USEPA letter stated that the City has met the conditions for its LTCP. Documentation of sewer system operations and maintenance and Combined Sewer Overflow characterization has been covered in other areas of this Report.

#### **Street Sweeping Program**

The City's Bureau of Street Maintenance has an ongoing program for sweeping streets and removing debris within the areas serviced by combined sewers. The data outlining the City's street sweeping program is attached in Attachment 1.

#### **Pollution Prevention**

The following programs are in place in the City and assist in minimizing the amount of street litter that enters the collection system:

- 1. Curbside trash collection program for businesses and residences;
- 2. Curbside recycling program for aluminum and metal cans, glass and plastics, newspapers and cardboard;
- 3. Drop-off recycling center for the items listed above as well as for telephone books, scrap metal and other materials;
- 4. Drop-off recycling center for leaves, tree branches and yard waste;
- 5. Public trash disposal program in the City's downtown areas;
- 6. County hazardous waste collection services for households.

The Division of Recycling is responsible for the City's Recycling Program. The Bureau of Street Maintenance and the Department of Public Works are involved with the control of street litter and trash disposal.

#### Control of Solids and Floatable Material

The WWTP personnel conduct regular inspection visits to the CSO discharge locations. Any solids or other material that may be resultant from a CSO event are immediately cleaned up.

In April 2016, construction of the new CSO 012 facility was completed. The new CSO 012 facility includes a Hydrojet bar screen to remove solids and floatable material prior to the CSO discharge. The solids are automatically returned to the WWTP.

#### **Public Participation**

The City has an ongoing public participation program regarding the CSO program. As part of this program, the City published a Public Notice on January 28, 2022 in the Morning Call newspaper. A copy of the Public Notice is attached in Attachment 2.

#### Water Quality Monitoring Program

The City has a water quality monitoring program for the Saucon Creek and the Lehigh River in the vicinity of the WWTP. The sampling points were selected to monitor the impact of the CSO discharges on the water quality of the Saucon Creek and Lehigh River. The water quality data is obtained on a quarterly basis for both dry-weather and wet-weather conditions. Data is also collected during and after all CSO events. This data has been summarized on Table 2-5. The sampling points are illustrated on Figure 2-1. In March 2015, a new sampling location was added upstream of the new CSO 012 facility along the Lehigh River.

#### 2.1.9 Inflow and Infiltration Reduction Program

The City has an ongoing Inflow & Infiltration (I & I) Reduction Program to help reduce hydraulic wastewater loadings to the WWTP. Several locations throughout the collection system have been metered to determine potential I & I problems. The City's Sewer Maintenance personnel continued to install manhole inserts to prevent storm water inflow. Sewer Maintenance personnel have attended PADEP Inflow & Infiltration Abatement Training courses to learn the latest I & I monitoring and reduction technology. The Sewer Maintenance Bureau continues to investigate potential sources of I & I.

In 2022, the Sewer Maintenance Bureau continued Inflow & Infiltration abatement. Personnel installed 200 manhole inserts in West Bethlehem, reducing an estimated potential of 1,000,000 gallons. In 2019, the City and Bethlehem Township repaired 27 connecting points and lined 9 manholes along the Northeast Trunk Line. Additional inflow is being identified and the Bureau is working to disconnect.

Through 2022, the City's I & I Reduction Program has identified an estimated potential of 39,936,023 gallons of inflow peak flow and diverted an estimated potential of 38,539,981 gallons of inflow peak flow. This data has been summarized on Table 2-6.

Engineering and Sewer Maintenance personnel continue to meet monthly to discuss I & I progress. The City owns several flow meters and has installed meters at strategic locations in the system to monitor flows for I & I identification. These meters allow real-time monitoring during rainfall events and have provided valuable information. The effort is ongoing.

TABLE 2-5
CITY OF BETHLEHEM

#### WATER MONITORING DATA - 2022

#### Weather Location Total N TKN Total P Temperature CBOD<sub>5</sub> NH3-N TSS Fecal Coliform Hardness N - as pH [Conductivity] DO Quarter Sample Sample (colonies/100mL) (mg/L) (mg/L) (mg/L) (mg/L) (mg/L) Nitrate-Nitrite (SU) (µS/cm) (mg/i) (°C) (mg/L) (mg/L) (mg/L) Point Date (mg/L) Rt. 412 bridge 49 179 <3.19 <0.67 0.08 1 (003A-SC) 10-Mar-22 6.3 554 11 0 6.9 20 36º F 190 2.34 <2.84 <0.50 0.07 327 shimers bridge 599 5.7 2.5 <1 8 36 1st 4 (004B-SC) 10-Mar-22 6.7 11.8 <26.50 357 217 Cloudy florence junction 5 (001A-LR) | 10-Mar-22 | 6.9 0.65 <27 15 3.05 739 10.5 9.9 6.4 24.3 34 20 75 Quarter freemansburg bridge 71 1.48 <2.54 <1.06 0.14 2.9 40 2022 6 (001B-LR) 10-Mar-22 7.4 306 12.3 4.7 <1 39 0.90 sand island boat launch <1.40 <0.50 0.02 134 6 22 7 (012A-LR) 10-Mar-22 12.7 4.5 Rt. 412 bridge 2700 <2.36 <1.69 0.19 133 219 226 10.1 11 4 11 4 <1 270 1 (003A-SC) 07-Apr-22 0.61 <2.06 <1.45 0.23 129 CSO shimers bridge 76 57 4 (004B-SC) 07-Apr-22 6.5 10.8 10.0 <10 <1 350 2900 5800 2nd 125 Rain florence junction 0.17 251 30 1.36 2.67 1.31 11.0 <1 Quarter 5 (001A-LR) 07-Apr-22 6.6 9.7 9.7 6.4 freemansburg bridge 220 3700 68 0.81 <2.23 <1.42 0.22 137 6 (001B-LR) 07-Apr-22 6.8 230 11.0 4.3 <1 2022 <0.50 62 sand island boat launch 200 <1 50 1300 48 1.20 <1.70 0.07 7 (012A-LR) 07-Apr-22 7.0 11.2 9.5 5.3 Rt. 412 bridge 600 82 85 0.98 <0.50 0.11 170 1 (003A-SC) 08-Apr-22 6.5 284 10.8 9.7 8.6 <1 43 0.90 shimers bridge <1.40 <0.50 0.09 181 Sunny 302 168 700 08-Apr-22 6.7 11.0 9.3 <7.9 <1 46 2nd 4 (004B-SC) 49º F florence junction 52 1,000 40 1.24 <1.74 < 0.50 0.07 108 08-Apr-22 6.4 9.8 <4 <1 11.0 Quarte 5 (001A-LR) 42 38 1 27 2.00 0.73 0.08 106 freemansburg bridge 08-Apr-22 6.9 <3.2 2022 6 (001B-LR) 174 11.3 9.0 <1 99 800 0.08 sand island boat launch 08-Apr-22 5.9 71 600 1.16 <1.72 <0.56 101 156 11.2 <3.8 <1 7 (012A-LR) <2.54 <0.50 0.06 Rt. 412 bridge 130 130 2.04 1 (003A-SC) 12.7 <1 10 1 (003A-SC) 09-Apr-22 6.4 4 (004B-SC) 09-Apr-22 6.6 <2.42 <0.50 0.05 shimers bridge 449 11.3 <3.26 12 100 143 1.92 201 10.3 <1 2nd 44 52 51 1.63 <2.70 <1.07 0.13 71 florence junction 218 80 Quarter 5 (001A-LR) 09-Apr-22 7.0 10.9 10.3 2.7 <1 76 freemansburg bridge <2.28 <0.50 0.05 6 (001B-LR) 09-Apr-22 7.0 10.1 <1.92 <1 22 120 1 78 2022 196 11.0 sand island boat launch 39 1.51 <2.01 <0.50 0.03 89 7 (012A-LR) 09-Apr-22 7.1 155 11.1 9.9 <1.74 <1 18 170 <2.70 < 0.50 Rt. 412 bridge 10-Apr-22 6.1 10-Apr-22 6.6 10.0 46 100 146 0.05 1 (003A-SC) 418 shimers bridge 2.10 1.45 43º F <2 36 70 150 <2.60 <0.50 | 0.05 199 10.1 2nd 4 (004B-SC) 452 10.6 <1 10-Apr-22 7.1 10-Apr-22 7.0 10-Apr-22 7.0 190 43 1.95 0.50 0.03 85 Cloudy florence junction 170 11.3 9.2 <2.1 <1 20 Quarter 5 (001A-LR) 86 freemansburg bridge 2022 6 (001B-LR) 183 11.4 9.1 <1.9 <1 58 60 48 35 1.56 2.06 0.50 0.03 sand island boat launch 8.7 <2.1 14 <1.62 <0.50 0.03 58 <1 7 (012A-LR) 144 11.6 <0.50 0.15 336 Rt. 412 bridge 1 (003A-SC) 222 2.50 2.52 <3.00 01-Sep-22 6.9 01-Sep-22 7.2 490 <1.4 9.1 16.5 237 <3.02 <0.50 0.09 328 Sunny shimers bridge 519 17.1 <1.31 <1 4 150 3rd 4 (004B-SC) 8.8 74º F 180 florence junction 2.28 <3.18 <0.90 0.20 Quarter 5 (001A-LR) 01-Sep-22 7.5 314 7.9 22.3 <1.26 <1 5 180 97 freemansburg bridge 98 90 1.84 2.54 0.70 0.15 179 22.0 22.1 4 120 2022 6 (001B-LR) 01-Sep-22 7.4 315 7.4 <1.46 <1 1.75 0.13 157 sand island boat launch <2.25 <0.50 01-Sep-22 3 180 7.9 <1.49 <1 7 (012A-LR) 6.3 Rt. 412 bridge 2.93 1.70 0.29 170 1 (003A-SC) 13-Oct-22 8.7 16.9 9.9 <1 100 6.000 81 **CSO Start** shimers bridge 1.91 0.31 147 79 0.83 2.74 4 (004B-SC) 13-Oct-22 6.7 188 9.0 15.7 3.3 <1 210 5,800 florence junction 28 84 4,700 78 75 1.41 <2.07 <0.66 0.15 190 Rain 265 2.4 <1 Quarter 5 (001A-LR) 13-Oct-22 6.9 9.1 15.0 2.5 2.64 1.52 0.29 179 56º F freemansburg bridge 5,300 1.12 <1 2022 6 (001B-LR) 13-Oct-22 7.0 232 9.0 15.1 <0.65 0.11 sand island boat launch 7 (012A-LR) 13-Oct-22 7.2 225 9.1 14.8 1.7 <1 90 1,500 68 1 70 <2.35

TABLE 2-5

#### CITY OF BETHLEHEM

#### **WATER MONITORING DATA - 2022**

Quarter	Sample	Sample	рH	Conductivity	DO	Temperature	CBOD <sub>5</sub>	NH3-N	TSS	Fecal Coliform	Hardness	N - as	Total N	TKN	Total P	TDS	Weather	Location
	Point		(SU)	(µS/cm)	(mg/l)	(°C)	(mg/L)	(mg/L)	(mg/L)	(colonies/100mL)	(mg/L)	Nitrate-Nitrite (mg/L)	(mg/L)	(mg/L)	(mg/L)	(mg/L)		
	1 (0001 00)	44.0-1.00	0.7	040	9.0	16.0	4.3	<1	30	>600	85	1.18	<2.56	<1.38	0.20	139		Rt. 412 bridge
l l	1 (003A-SC)	14-Oct-22	6.7	218 253	9.5	14.7	4.9	<1	36	>600	94	0.08	<1.05	<0.97	0.16	159	CSO End	shimers bridge
4th	4 (004B-SC) 5 (001A-LR)	14-Oct-22 14-Oct-22	6.9	268	9.5	14.5	2.7	<1	12	940	80	1.81	<2.48	< 0.67	0.22	147	Cloudy	florence junction
Quarter 2022	6 (001B-LR)	14-0ct-22	7.0	269	7.0	14.5	3.8	<1	18	3,160	83	1.08	<2.02	<0.94	0.21	152	52° F	freemansburg bridge
2022	7 (012A-LR)	14-Oct-22	7.2	217	na na	14.0	2.3	<1	6	660	65	0.96	1.46	0.50	<0.11	120		sand island boat launch
1	7 (012A-LIV)	14-001-22	7.2			11.0												
								7		,								
	-		T															
	1 (003A-SC)	15-Oct-22	6.5	468	9.9	12.7	<2.36	<1	6	460	176	1.81	<2.58	<0.77	0.10	318	-	Rt. 412 bridge
4th	4 (004B-SC)	15-Oct-22	6.9	568	9.9	11.9	<2.46	<1	4	390	203	2.67	<3.41	<0.74	0.07	369	Clear	shimers bridge
Quarter	5 (001A-LR)	15-Oct-22	7.1	312	10.0	12.7	<2.6	<1	5	90	80	1.61	<2.26	<0.65	0.15	191	40° F	florence junction freemansburg bridge
2022	6 (001B-LR)	15-Oct-22	7.1	343	10.1	12.3	<2.59	<1	5	170	97	1.76	<2.70	<0.94	0.14	234		sand island boat launch
	7 (012A-LR)	15-Oct-22	7.3	235	10.0	12.4	<2.26	<1	5	140	67	1.16	1.82	0.66	0.06	172		Saild Island Doar ladiich
				,			<u> </u>							l				
		·					<del></del>								j			
			-						-			<del> </del>						
1 1			ļ										<u> </u>			<u> </u>	1	
}			├	1	<del>                                     </del>		<del>                                     </del>			· · · · · · · · · · · · · · · · · · ·						1	1	
1		<del>                                     </del>	-															
		<u> </u>	_															
1			<b>†</b>			<del>-</del>												
			4.			· · · · · · · · · · · · · · · · · · ·	·											

Sample Locations
1 (003A-SC) Above CSO Outfall 003 - Saucon Creek
4 (004B-SC) Below CSO Outfall 004 - Saucon Creek
5 (001A-LR) Above Outfall 001 and Saucon Creek - Lehigh River
6 (001B-LR) Below Outfall 001 and Saucon Creek - Lehigh River
7 (012A-LR) Above CSO Outfall 012 - Lehigh River

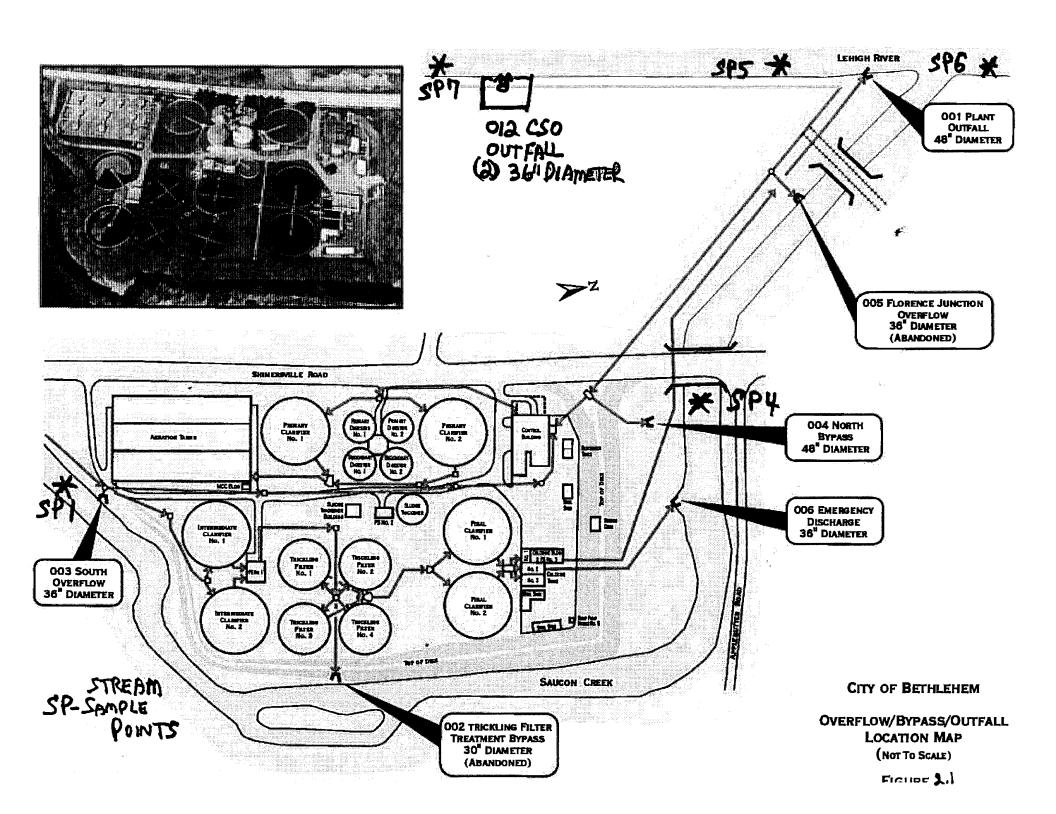
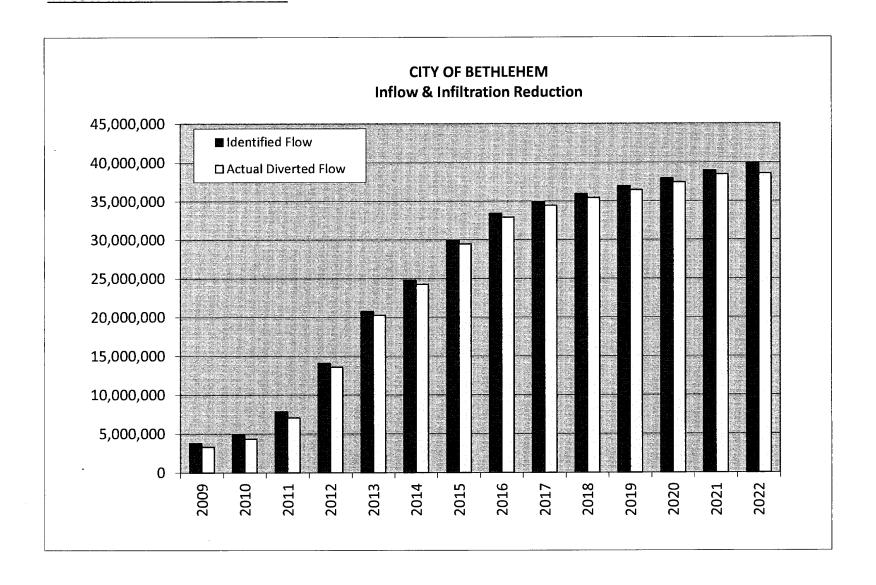


TABLE 2-6

CITY OF BETHLEHEM

INFLOW INFILTRATION REDUCTION



#### 2.1.10 Planned Sewer Collection System Improvements (2023)

For 2023, the City has the following sewer capital projects in the budget for future improvements to the sewer collection system:

#### Sewer Laterals - \$5,000

This item is to construct and repair sewer laterals as required throughout the collection system. Additional funds, as needed.

#### Collection System - \$260,000

This item is to construct and repair sewer mains and lift stations as required throughout the collection system. This includes costs to address sanitary sewer overflows (SSOs) and combined sewer overflows (CSOs).

#### Inflow / Infiltration Mitigation - \$50,000

This item's overall purpose is to reduce excessive non-wastewater flow to the WWTP. This item is to investigate, seal, line or chemically treat leaking sewer mains and to locate and eliminate storm drain connections. Additional funds available, as needed.

### Act 537 Collection System Improvements - \$1,750,000

This item is for collection system improvements. Plan for sewer main replacement and upgrades to eliminate overflows. Locations include Fifth and Pierce Streets and the Broadway sanitary sewer replacement.

#### Sewer Maintenance Equipment - \$200,000

This item is for sewer maintenance equipment. Includes new CCTV camera equipment, an excavator and a collection system trailer mounted debris vac.

#### Applebutter Road Lift Station - \$80,000

This item is for the design and construction to upgrade pump station performance during wetweather events and install a flow meter.

#### Sewer Department Vehicles - \$260,000

This item is for sewer department vehicles. Includes a new Mack single axle dump truck for 2022. Also included are lease payments for two (2) Sewer Maintenance dump trucks and a WWTP dump truck.

#### 2.1.11 Sewer System Extensions

There were zero (0) major City sewer main extensions completed in 2022. There are zero (0) major sewer main extensions planned for 2023.

The City of Bethlehem issued twenty-five (25) new Sanitary Sewer Connection Permits in 2022. The new connections will produce an estimated additional flow of 26,250 gallons per day and will serve an estimated additional population of 87. Most of these connections were made to existing sewers and did not include any major extensions.

A list of the new City sanitary sewer extensions and connections has been attached in Appendix A. Information on sewer system extensions in the contributing municipalities can be found in their reports attached in Appendix B.

#### 2.1.12 Municipal Industrial Pretreatment Program

The City continued to implement its USEPA-required Municipal Industrial Pretreatment Program (MIPP), in accordance with the conditions listed in its NPDES Permit. In 2022, a total of thirty-eight (38) facilities in the WWTP service area were identified as Significant Industrial Users (SIUs) and all had Industrial Waste Discharge Permits. Thirteen (13) of the SIUs were classified as Categorical Industrial Users. Twenty-five (25) of the SIUs were classified as Significant, Non-Categorical Industrial Users. During 2022, there were two (2) additions (Bowery Farming, Tyber Medical LLC) and zero (0) deletions to the number of SIUs. A total of 478 industrial user sampling events were conducted during 2022. In addition, all of the 38 SIUs were inspected. A total of seventeen (17) Notices of Noncompliance, twelve (12) Notices of Violation with fines, one (1) Compliance Schedule and one (1) Cease and Desist Order were issued in 2022. A total of \$15,000 of fines was collected in 2022.

In 2022, there was one (1) instance of WWTP pass-through or interference caused by an Industrial User discharge. On March 13, there was a sanitary sewer overflow (SSO) at the LVIP VII lift station. The overflow was caused by a viscous material that damaged the pumps. The City determined that Pando International LLC was the source of the viscous material. The City issued a Cease and Desist Order to stop the discharge.

In 2022, four (4) SIUs were in Significant Noncompliance (SNC). MacIntosh Linen & Uniform was in TRC violation for exceeding their oil & grease limits. Pando International LLC was in violation for their discharge of the viscous material causing interference. Piramal Critical Care, Inc. was in TRC violation for exceeding their chloroform, diethylamine, and methyl chloride limits. Strong Brews LLC was in violation for failure to submit required reports within 45 days.

A copy of the City's Industrial Pretreatment Program Annual Report to the USEPA for 2022 has been included in Appendix C.

### 2.2 WASTEWATER TREATMENT PLANT

#### 2.2.1 General

The City's WWTP operates in accordance with PADEP NPDES Permit No. PA0026042 Amendment No. 1 (A-1). The NPDES Permit contains effluent limitations for carbonaceous biochemical oxygen demand (CBOD5), pH, total suspended solids (TSS), ammonia-nitrogen (NH3-N), fecal coliform, and total residual chlorine (TRC). The effluent limitations were determined using an effluent discharge rate of 20.0 million gallons per day (mgd). The NPDES Permit A-1 was issued by PADEP and became effective January 1, 2013 and expired on November 30, 2013. It has been administratively extended by PADEP. A Re-Draft NPDES Permit was issued by PADEP on November 2, 2017. The City submitted written comments to PADEP on February 8, 2018. On March 5, 2021, PADEP required updates to the City of Bethlehem NPDES Permit Renewal Application. The City submitted its updated information on June 23, 2021. An updated Re-Draft NPDES Permit was issued by PADEP on December 16, 2022. The City submitted written comments to PADEP on February 27, 2023.

The WWTP consists of mechanical bar screens, grit collectors, raw sewage pumping, primary clarifiers, aeration basins, intermediate clarifiers with return activated sludge (RAS) pumping, intermediate lift pumps, trickling filters, final clarifiers, and a chlorination system. Treated effluent from the WWTP is discharged to the Lehigh River. In addition, there is primary sludge and thickened waste activated sludge (TWAS) thickening pumping to the anaerobic digesters for sludge stabilization and a centrifuge for dewatering. In 2022, biosolids disposal was at various beneficial use sites (agricultural land application).

During 2022, the WWTP discharged approximately 3,982 million gallons (Annual Average Daily Effluent Flow of 10.9 MGD) of wastewater. During 2022, the region received 51 inches of rain, which was 4 inches above the normal annual average rainfall amount (47 inches).

#### 2.2.2 Capital Projects (2022)

In 2022, a total of \$4,285,219 was expended for various Sewer Capital projects and purchases. The following is a summary of the major Sewer Capital projects and purchases during 2022:

- Collection System New/Renewal. \$297,274.
- WWTP West Intermediate Clarifier. \$363,937.
- WWTP RAS Pump. \$37,029.
- Inflow-Infiltration Mitigation. \$1,793.
- Act 537 Collection System. \$612,382.
- WWTP Chlorination System. \$15,624.
- WWTP Substation Replacement. \$475,057.
- Sewer Maintenance Equipment. \$123,091.
- WWTP Fixed Asset Repairs. \$358,488.
- WWTP GBT Building Upgrades. \$17,185.
- WWTP Clarifier Catwalk Replacement. \$356,284.

- WWTP Chemically Enhanced Primary Treatment. \$158,201.
- Sewer Trench Restoration. \$50,000.
- Applebutter Road Lift Station. \$16,920.
- WWTP SCADA System Upgrades. \$2,800.
- WWTP Equipment. \$5,605.
- WWTP Lab Equipment. \$17,660.
- WWTP West Influent Pump Room. \$653,419.
- WWTP Main Control Building Reno. \$81,400.
- Sewer Maintenance Vehicles. \$327,698.
- WWTP Facilities Improvement. \$64,194.
- WWTP Raw Sewage Pumps. \$71,770.
- WWTP East Intermediate Clarifier. \$143,603.
- Aeration Tank Upgrades. \$33,635.

#### 2.2.3 Biosolids Disposal

With the completion of the WWTP Digester and the Dewatering projects and upgrades, the quality of the digested sludge has improved to Class B biosolids. In 2017, the City submitted a Notice-of-Intent with PADEP for beneficial utilization of sewage biosolids. The City received PADEP General Permit PAG-08 2224 on August 7, 2017. Beneficial utilization (land application) of biosolids commenced on January 1, 2018 through a contract with Synagro LLC.

In 2022, biosolids disposal was at various beneficial use sites (land application) in Pennsylvania by Synagro. The City and Synagro complete manifest forms that verify the quantity and location of biosolids at each site. During 2022, the City generated and disposed of 11,368 wet tons of biosolids (2,159 dry metric tons). The biosolids averaged 20.93% total solids. Synagro transported 10,725 wet tons of biosolids (2,075 dry metric tons) to various beneficial use sites (land application) in Pennsylvania. Table 2-7 provides a summary of the amount of biosolids removed from the WWTP by month.

#### 2.2.4 Act 537 Plan

PADEP approved the City's Act 537 Plan on August 1, 2012. Implementation of the recommended WWTP and collection system improvement projects has continued. Attached is the Act 537 Construction Projects table listing completed and currently planned projects. To date, the cost of these projects exceeds \$49,000,000.

Major construction projects at the WWTP completed to date include:

- Digester and Waste Activated Sludge Thickening
- Dewatering Facility and Effluent Pump Station
- CSO Relocation Project
- Preliminary Treatment (Bar Screens/Detritors) Upgrade
- West Intermediate Clarifier Upgrade

**TABLE 2-7** 

#### CITY OF BETHLEHEM

#### SUMMARY OF BIOSOLIDS DISPOSAL RECORDS - 2022

#### **Quantity Disposed**

		<u>La</u>	andfill_		Beneficial Use Land Application					
Month	(Wet Tons)	% Dry Solids	(Dry Tons)	(Dry Metric Tons)	(Wet Tons)	% Dry Solids	(Dry Tons)	(Dry Metric Tons)		
January February March April May June July August September October November December					675.75 771.94 1,163.69 1,022.11 1,037.62 917.29 916.28 1,097.20 1,018.52 824.40 900.92 1,021.91	20.36 19.63 19.32 21.88 21.42 21.64 21.08 21.17 21.47 21.69 20.98 20.49	137.58 151.53 224.82 223.64 222.26 198.50 193.15 232.28 218.68 178.81 189.01 209.39	124.82 137.47 203.96 202.88 201.63 180.08 175.23 210.72 198.38 162.22 171.47 189.96		
Quantity Disposed	0.00	#DIV/0!	0.00	0.00	11,367.63	20.93%	2,379.66	2,158.82		

	Screenings Landfill (Wet Tons)
	16.20 12.77
	22.56 14.84
ļ	14.29
	12.10
	11.07 19.19
	14.42
	27.07 13.65
	20.57
	198.73 16.56

Total Wet Tons - 11,367.63

2,379.66 Total Dry Tons

Waste Connections - Bethlehi

2,158.82

**Total Dry Metric Tons** 

(1 Ton = 0.9072 Metric Tons)

Major projects currently under construction at the WWTP include:

- West Influent Pumps Replacement
- East Intermediate Clarifier Upgrade
- Chemically Enhanced Primary Treatment (CEPT)

Collection system projects completed to date include sewer line replacements at Founders Way and Pierce Street to address SSO susceptible areas. The sewer line replacement at Broadway is scheduled for 2023.

In 2022, the City and its engineering consultant, AECOM, submitted to PADEP a Water Quality Management (WQM) Part II Permit Application for the Chemically Enhanced Primary Treatment (CEPT) Project. PADEP issued the Part II Permit to the City on April 28, 2022. By design, this system can increase the plant's organic capacity up to 50,000 lbs/day of BOD5. In 2023, the City and AECOM plan to submit to PADEP an Act 537 Plan Update and WQM Part II Permit Application requesting a revision to the influent organic loading capacity of the WWTP. The City has been in discussion with PADEP's Planning Section and Permit Section on this matter.

# 3.0 WASTEWATER TREATMENT PLANT LOADINGS

## 3.1 REVIEW OF WWTP MONITORING DATA

The City's WWTP operates in accordance with PADEP NPDES Permit No. PA0026042 Amendment No. 1 (A-1). The NPDES Permit A-1 was issued by PADEP and became effective January 1, 2013 and expired on November 30, 2013. It has been administratively extended by PADEP. The effluent limitations have remained the same.

During 2022, the City's WWTP had ten (10) monthly average NPDES Permit effluent exceedances for ammonia-nitrogen (Outfall 001). There were one (1) monthly average, one (1) weekly average and three (3) instantaneous maximum NPDES Permit effluent exceedances for total suspended solids. The West Intermediate Clarifier rebuild and upgrade project produced significant plant operation and nitrification issues. In addition, there were several extreme wet weather events. All NPDES Permit effluent exceedances were reported to PADEP and noted on the monthly Discharge Monitoring Reports.

On December 6, 2021, PADEP issued a Notice of Violation to the City indicating effluent violations to the limitations set forth in NPDES Permit No. PA0026042 from September 2018 through October 2021. Most of the violations were from ammonia-nitrogen exceedances. The City responded to PADEP on December 20, 2021. The vast majority of the violations (17 out of 20) were caused by unforeseen mechanical failures of the Intermediate Clarifiers. These caused significant operational and nitrification issues. On November 9, 2022, PADEP conducted a Compliance Inspection at the WWTP. The City and PADEP personnel discussed the status of the plant operation and reviewed past/future projects to address and eliminate the exceedances.

Influent and effluent (Outfall 001) monitoring data at the WWTP for 2022 are shown in Tables 3-1 and 3-2 and can be summarized as follows:

- 1. The annual average influent flow for the WWTP was 10.9 mgd. The maximum consecutive 3-month average influent flow was 12.0 mgd, which was below the WWTP's hydraulic design capacity of 20.0 mgd.
- 2. The annual average influent organic loading was 34,463 lbs/day of BOD5. The maximum monthly influent organic loading was 37,952 lbs/day of BOD5, which was below the WWTP's organic design capacity of 39,365 lbs/day of BOD5.
- 3. The annual average effluent CBOD5 concentration was 6.9 mg/l. The WWTP met its monthly average NPDES Permit limits for CBOD5 for all months.
- 4. The annual average effluent TSS concentration was 12.8 mg/l. The WWTP met its monthly average NPDES Permit limits for TSS for all months but exceeded its monthly average for TSS for March.

TABLE 3-1
CITY OF BETHLEHEM
SUMMARY OF WWTP PERFORMANCE DATA - 2022

				BC	)D5				CBOD5					Total Se	uspende	d Solids					Amm	onia - Nit	rogen		
	Effluent Flow	influent Flow	Influent	ewater Influent	Septage Influent	Total Influent	Influent	ewater Influent	Effluent	Effluent	Percent Removal	influent	ewater Influent	Septage Influent	Total Influent	Effluent	Effluent	Percent Removal	Influent	ewater Influent (lbs/day)	Septage Influent (lbs/day)	Total Influent (lbs/day)	Effluent (mg/l)	Effluent (lbs/day)	Percent Removal (%)
Month	(mgd)	(mgd)	(mg/l)	(lbs/day)	(lbs/day)	(lbs/day)	(mg/l)	(lbs/day)	(mg/l)	(lbs/day)	(%)	(mg/l)	(lbs/day)	(lbs/day)	(lbs/day)	(mg/l)  -	(lbs/day)	(%)	(mg/l)	(instray)	(insiday)	(ins/uay)	(iiigri)	(IDS/Gay)	1707
January February March April May June July August September	10.1 11.4 10.7 13.4 12.2 10.8 10.0 9.9 10.3	10.5 11.4 10.7 13.4 12.0 10.5 9.7 9.7	433 406 419 325 330 344 390 434 375	37,721 37,928 37,163 35,451 32,482 30,233 31,625 34,810 31,835	18 24 41 37 47 99 31 132 50	37,739 37,952 37,204 35,488 32,529 30,332 31,656 34,942 31,885	400 367 367 283 300 283 333 357 327	34,880 34,117 32,610 30,832 29,561 24,931 27,018 28,713 27,742	11.7 8.5 12.4 9.7 5.5 3.2 3.3 4.5 4.8	992 842 1,106 1,235 621 290 278 369 407	97% 98% 97% 96% 98% 99% 99% 99%	374 430 403 295 254 287 290 303 268	32,671 39,566 35,572 32,593 25,014 25,189 23,465 24,308 23,035	39 38 90 150 136 183 65 1,028	32,710 39,604 35,662 32,743 25,150 25,372 23,530 25,336 23,148	18.6 15.0 31.6 20.7 8.0 5.5 4.7 6.6 8.9	1,573 1,524 2,845 2,621 859 494 390 547 762	95% 96% 92% 92% 97% 98% 98% 98%	30.9 29.3 30.3 24.9 26.0 28.0 29.8 30.0 30.0	2,694 2,717 2,688 2,694 2,563 2,450 2,420 2,407 2,535	1 1 2 13 12 19 1 16 6	2,695 2,718 2,690 2,707 2,575 2,469 2,421 2,423 2,541	34.4 32.7 33.6 28.1 22.2 9.1 13.9 12.3	2,982 3,085 2,986 3,082 2,273 817 1,162 1,009 906	-11% -14% -11% -14% -12% -67% -52% -58% -64%
October	11.2	11.3	37 <b>3</b>	34,311	29	34,340	314	28,715	9.3	946	97%	244	22,259	56	22,315	15.9	1,612	93%	28.3	2,602	13	2,615	13.8	1,280	51%
November December	10.1 10.9	10.1 10.9	417 376	35,178 34,224	51 38	35,229 34,262	344 301	29,006 27,307	4.9 4.9	408 446	99% 98%	309 286	25,859 25,652	143 127	26,002 25,779	6.6 11.2	562 1,019	98% 96%	29.7 28.8	2,509 2,602	3	2,514 2,605	9.1 6.3	772 580	69% 78%
Annual Average Max 3-Month Average	10.9	10.9 12.0	385	34,413	50	34,463	331	29,619	6.9	562	98%	312	27,932	181	28,113	12.8	1,234	96%	28.8	2,573	8	2,581	18.8 Averages 13.7 24.0	1,745 1,241 2,248	34% 51% 16%
Max Month	13.4		433			37,952		34,880																	Summer Winter
Permit or Desi Limits	gn 20.0	20.0	236			39,365			25.0	4,170					31,025	30.0	5,004					5,004	6.0 15.0	834 2,502	Summer Winter

TABLE 3-2
CITY OF BETHLEHEM

# SUMMARY OF MISCELLANEOUS WWTP MONTHLY EFFLUENT MONITORING RESULTS - 2022

	•	H units)	Fecal Coliform	TRC (mg/l)				
Date	Ĭ,	aneous	]	Monthly	Instantaneous			
	Minimum	Maximum	(col/100 ml)	Average	Maximum			
January	7.2	7.6	2	0.36	1.14			
February	7.2	7.8	2	0.37	0.87			
March	7.1	7.6	24	0.44	0.99			
April	6.8	7.6	2	0.47	0.95			
May	6.9	7.6	3	0.38	0.83			
June	7.0	7.4	2	0.43	0.86			
July	7.2	7.5	3	0.39	0.81			
August	7.1	7.5	3	0.35	0.76			
September	6.9	7.4	11	0.38	0.82			
October	6.9	7.5	4	0.44	0.80			
November	6.9	7.5	1 1	0.38	0.74			
December	6.5	7.3	1	0.42	0.69			
			Overall Ave					
Inst. Minimum	6.5		5					
Inst. Maximum		7.8			1.14			
Annual Average			<b>4</b> . 5	0.40				
Permit Limits	6.0	9.0	200 Summer 2,000 Winter	0.50	1.20			

- 5. The annual average effluent Ammonia-Nitrogen concentration was 13.7 mg/l (summer) and 24.0 mg/l (winter). The WWTP exceeded its monthly average NPDES Permit limits for NH3-N for January thru October. The WWTP met its monthly average for November thru December.
- 6. The effluent pH was within the WWTP's NPDES Permit limits of 6.0 to 9.0 standard units for all months. Minimum of 6.5 and maximum of 7.8.
- 7. The annual average effluent Fecal Coliform concentration was 5 colonies/100 ml. The WWTP met its monthly average NPDES Permit limits for Fecal Coliform for all months.
- 8. The annual average effluent Total Residual Chlorine (TRC) concentration was 0.40 mg/l. The WWTP met its monthly average NPDES Permit limits for TRC for all months.

#### 3.2 SEPTAGE TREATMENT

In 2022, the WWTP received 689,600 gallons of septage for treatment. A signed manifest and a pH analysis were completed for each septic tank waste load delivered to the WWTP. Daily composite samples of the septic tank waste loads were analyzed for biochemical oxygen demand (BOD5). Once a week, a daily composite sample was analyzed for chemical oxygen demand (COD), total suspended solids (TSS) and ammonia-nitrogen (NH3-N). Once a month, a daily composite sample was analyzed for metals, cyanide and oil & grease.

Based on this data, the septage discharged to the WWTP had the following average daily waste loadings:

- Biochemical Oxygen Demand 50 lbs/day;
- Chemical Oxygen Demand 162 lbs/day;
- Total Suspended Solids 181 lbs/day;
- Ammonia-Nitrogen 8 lbs/day.

The septage waste loadings for 2022 are summarized on Table 3-3. Since the septage was discharged to a manhole downstream of the WWTP influent sampling units, the waste loadings associated with septage were added to the wastewater influent loadings to reflect the total wastewater influent loading to the WWTP.

TABLE 3-3
CITY OF BETHLEHEM
SUMMARY OF SEPTAGE LOADINGS AT WWTP - 2022

Month	Total Loads	Total Gallons	Biochemical Oxygen Demand (Ibs/day)	Chemical Oxygen Demand (Ibs/day)	Total Suspended Solids (lbs/day)	Ammonia Nitrogen (Ibs/day)
January	9	12,000	18	16	39	1
СОВ	1	200				
February	18	23,500	24	62	38	1
СОВ	0	0				
March	29	42,200	41	109	90	2
СОВ	1	3,300				
April	39	50,200	37	163	150	13
СОВ	0	0				
May	45	54,600	47	202	136	12
СОВ	1	3,000	:			
June	69	101,800	99	257	183	19
СОВ	0					
July	45	59,700	31	58	65	1
СОВ	2	520				
August	48	61,230	132	504	1028	16
Musikfest	8	36,000				
СОВ	2	3,300				
September	45	55,500	50	165	113	6
Celtic Classic	0					
СОВ	0					
October	56	69,550	29	87	56	13
RV	2	800				
November	43	48,500	51	141	143	5
СОВ	1	3,000				
December	44	57,100	38	181	127	3
СОВ	1	3,600				
otal	509	689,600				
verage Loading			50	162	181	8

COB - City of Bethlehem

#### 3.3 ANALYSIS OF HYDRAULIC AND ORGANIC LOADINGS

A summary of past and projected hydraulic and organic loadings on the WWTP is shown in Table 3-4 and presented graphically in Figure 3-1 and Figure 3-2. The basis for the hydraulic and organic loading projections is summarized in Table 3-5. The projected loadings were based on an evaluation of past history and predicted growth for the City and information provided by each of the contributing municipalities. Projections were developed using the averages of 2018, 2019, 2020, 2021 and 2022 flows, peaking factors and strengths.

The average monthly hydraulic loadings for the past 5 years are listed in Table 3-6. The average monthly organic loadings for the past 5 years are listed in Table 3-7. The septage loadings have been included in the total organic loadings.

A summary of the municipal population projections is shown on Table 3-8. A summary of the municipal flow projections is shown on Table 3-9. A summary of City-approved Planning Modules in 2022 is shown on Table 3-10.

The WWTP's hydraulic and organic loading capacities are identified in a Water Quality Management (WQM) permit issued by PADEP. The Chapter 94 projections do not predict any hydraulic or organic overload conditions at the WWTP or in its collection system during the next five years (2023-2027). Information generated as part of the City's Act 537 Plan may be used for future projections. Hydraulic and organic loading information for the City of Bethlehem is contained in Appendix A. Information received from each of the contributing municipalities is contained in Appendix B.

Per PADEP regulations, a hydraulic overload is based on the maximum three consecutive month average flow exceeding the WWTP's hydraulic design capacity. The WWTP's current hydraulic capacity and NPDES Permit effluent standards are based on a rate of 20.0 mgd. Previous years' flow data indicates that the combined sewage generated during rainfall events has an impact on total flows at the WWTP. During 2022, the region received 51 inches of rain, which was 4 inches above the normal annual average rainfall amount (47 inches). In 2022, there were two (2) wet-weather CSO events at Outfall 012. The CSO events were caused by heavy rainfall from storms and several influent pumps being out-of-service for repairs.

As compared to 2021, the monthly average influent flow for 2022 slightly decreased from 11.1 mgd to 10.9 mgd and the maximum three consecutive month average influent flow slightly increased from 11.8 to 12.0 mgd. The 2022 plant flow remained at typical, expected level based on near normal rainfall amounts. The August 2018-July 2019 period had 78 inches of rain, the third wettest 12-months on record. Since August 2019, regional rainfall and subsequently plant flows have decreased back to more typical levels.

Per PADEP regulations, an organic overload is based on the maximum month average loading exceeding the WWTP's organic design capacity. The WWTP's current organic capacity is based on a loading of 39,365 lbs/day of BOD5. As compared to 2021, the monthly average influent loading for 2022 decreased from 36,674 to 34,463 lbs/day and the maximum month average influent loading decreased from 39,096 to 37,952 lbs/day. The projected maximum month

TABLE 3-4

CITY OF BETHLEHEM

HYDRAULIC AND ORGANIC LOADINGS - PAST AND PROJECTED

	Influent H	lydraulic Loadi	ng (Flow)	Influent Organic Loading (BOD5)						
Year	Annual Avg. (mgd)	Max. 3-Month (mgd)	Peaking Factor	Annual Avg. (lbs/day)	Max. Month (lbs/day)	Peaking Factor	Strength (lbs/gal)			
2018	12.4	14.6	1.18	32,413	39,056	1.20	0.0026			
2019	13.0	15.8	1.22	33,030	37,580	1.14	0.0025			
2020	10.7	10.8	1.01	32,176	37,109	1.15	0.0030			
2021	11.1	11.8	1.06	36,674	39,096	1.07	0.0033			
2022	10.9	12.0	1.10	34,463	37,952	1.10	0.0032			
5-Year Average	11.6	13.0	1.11	33,751	38,159	1.13	0.0029			
Projections										
2023	11.8	13.1	1.11	33,880	38,374	1.13	0.0029			
2024	11.9	13.3	1.11	34,012	38,524	1.13	0.0029			
2025	12.0	13.4	1.11	34,240	38,782	1.13	0.0029			
2026	12.2	13.6	1.11	34,504	39,081	1.13	0.0029			
2027	12.3	13.7	1.11	34,735	39,343	1.13	0.0029			

Projections -

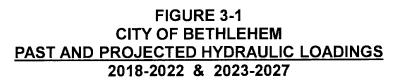
Based on past 5-Year Averages

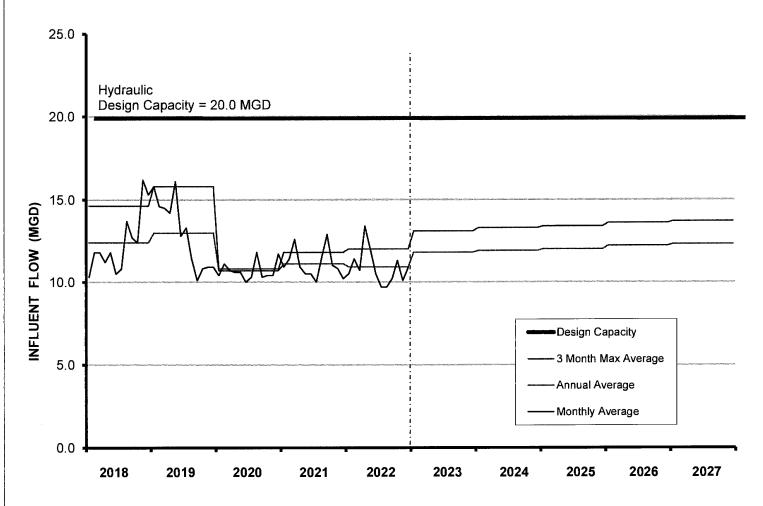
and Contributing Municipalities' Reports projected flows.

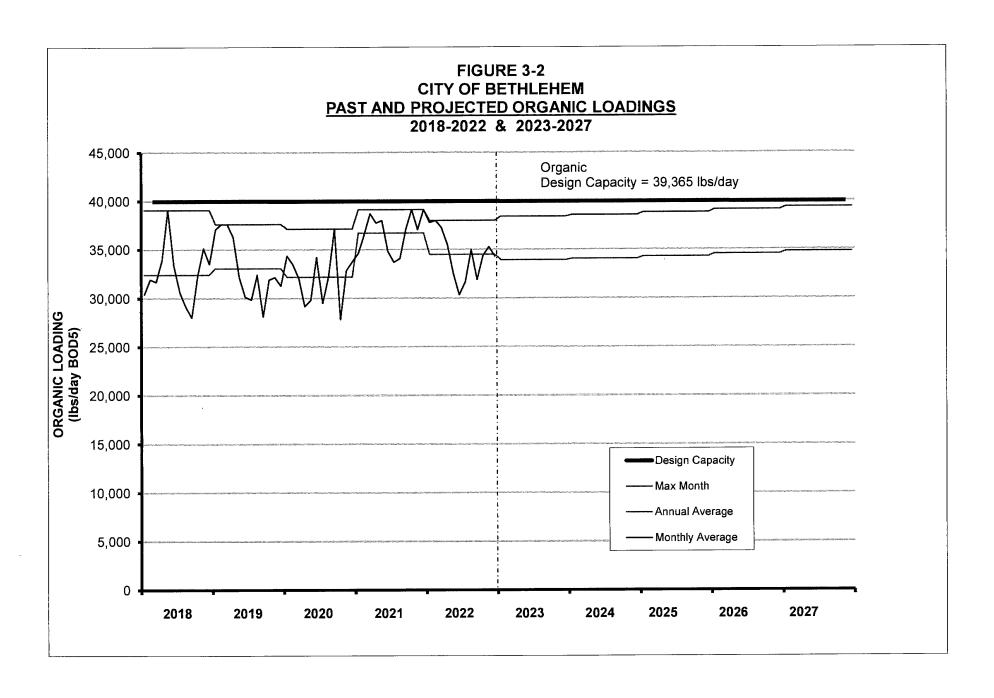
Plant Capacity -

Hydraulic Design Capacity - 20.0 mgd Flow

Organic Design Capacity - 39,365 lbs/day BOD5







#### **TABLE 3-5**

#### **CITY OF BETHLEHEM**

#### BASIS FOR HYDRAULIC AND ORGANIC LOADING PROJECTIONS

# Hydraulic Loading Projections - Flow

(See Table 3-4)

• Projected Flow – Annual Average (mgd)

Projected Flow Annual Average = [Average of Past 5-Year Flow Annual Averages + Projected Flow from Contributing Municipalities]

Average of Past 5-Year Flow Annual Averages = 11.6 mgd

2018-2022 = 12.4, 13.0, 10.7, 11.1, 10.9

• Projected Flow – Maximum 3-Month (mgd)

Projected Flow Maximum 3-Month = [Projected Flow Annual Average x Projected Flow Peaking Factor]

• <u>Projected Flow – Peaking Factor</u> [Max 3-Month / Annual Average] Projected Flow Peaking Factor = Average of Past 5-Year Flow Peaking Factors Average of Past 5-Year Flow Peaking Factors = 1.11 2018-2022 = 1.18, 1.22, 1.01, 1.06, 1.10

## Organic Loading Projections - BOD5

(See Table 3-4)

• Projected BOD5 Load - Annual Average (lbs/day)

Projected BOD5 Annual Average = [Average of Past 5-Year BOD5 Annual Averages + Projected EDU BOD5 Load from Contributing Municipalities]

Average of Past 5-Year BOD5 Load Averages = 33,751 lbs/day 2018-2022 = 32,413, 33,030, 32,176, 36,674, 34,463

Projected BOD5 Load – Maximum Month (lbs/day)

Projected BOD5 Maximum Month = [Projected BOD5 Annual Average x Projected BOD5 Peaking Factor]

Projected BOD5 Load – Peaking Factor [Max 3-Month / Annual Average]
 BOD5 Peaking Factor = Average of BOD5 Peaking Factors
 Average of BOD5 Peaking Factors = 1.13

2018-2022 = 1.20, 1.14, 1.15, 1.07, 1.10

• Projected BOD5 Load - Strength (lbs/gal)

BOD5 Strength = Average of BOD5 Strengths

[BOD5 Annual Average / (Flow Annual Average x 1,000,000)]

Average of BOD5 Strengths = 0.0029 lbs/gal

2018-2022 = 0.0026, 0.0025, 0.0030, 0.0033, 0.0032

TABLE 3-6
CITY OF BETHLEHEM

# AVERAGE MONTHLY HYDRAULIC LOADINGS DURING THE PAST 5 YEARS

Average Monthly Influent Flow (mgd)							
2018	2019	2020	2021	2022			
10.3 11.8	<b>15.8</b> 14.6	10.4 11.1	10.9 11.4	10.5 11.4			
11.2	14.5 14.2 16.1	10.7 10.6 10.6	10.9 10.5	10.7 13.4 12.0			
10.5 10.8	12.8 13.3	10.0 10.3	10.5 10.0	10.5 9.7			
12.7	10.1	10.3	12.9	9.7 10.2 11.3			
16.2 15.3	10.9 10.9	10.4 11.7	10.8 10.2	10.1 10.9			
12.4	13.0	10.7	11 1	10.9			
14.6	15.8	10.8	11.8	12.0			
1.18	1.22	1.01	1.06	1.11			
	10.3 11.8 11.8 11.2 11.8 10.5 10.8 13.7 12.7 12.4 16.2 15.3	2018       2019         10.3       15.8         11.8       14.6         11.8       14.5         11.2       14.2         11.8       16.1         10.5       12.8         10.8       13.3         13.7       11.4         12.7       10.1         12.4       10.8         16.2       10.9         15.3       10.9         12.4       13.0         14.6       15.8	2018         2019         2020           10.3         15.8         10.4           11.8         14.6         11.1           11.8         14.5         10.7           11.2         14.2         10.6           11.8         16.1         10.6           10.5         12.8         10.0           10.8         13.3         10.3           13.7         11.4         11.8           12.7         10.1         10.3           12.4         10.8         10.4           16.2         10.9         10.4           15.3         10.9         11.7           12.4         13.0         10.7           14.6         15.8         10.8	2018         2019         2020         2021           10.3         15.8         10.4         10.9           11.8         14.6         11.1         11.4           11.8         14.5         10.7         12.6           11.2         14.2         10.6         10.9           11.8         16.1         10.6         10.5           10.5         12.8         10.0         10.5           10.8         13.3         10.3         10.0           13.7         11.4         11.8         11.5           12.7         10.1         10.3         12.9           12.4         10.8         10.4         11.0           16.2         10.9         10.4         10.8           15.3         10.9         11.7         10.2           12.4         13.0         10.7         11.1           14.6         15.8         10.8         11.8			

2019 - Max 3-Month Ave = Nov 18, Dec 18, Jan 19

TABLE 3-7
CITY OF BETHLEHEM

# AVERAGE MONTHLY ORGANIC LOADINGS DURING THE PAST 5 YEARS

	<u>Average Monthly Influent BOD5</u> (Ibs/day)						
Month	2018	2019	2020	2021	2022		
January February March April May June July August September October November December	30,404	37,045	34,318	34,584	37,739		
	31,935	<b>37,580</b>	33,445	36,521	<b>37,952</b>		
	31,673	37,546	32,053	38,670	37,204		
	33,883	36,244	29,156	37,702	35,488		
	<b>39,056</b>	32,172	29,797	37,931	32,529		
	33,392	30,128	34,174	34,786	30,332		
	30,590	29,856	29,502	33,647	31,656		
	29,129	32,395	32,228	34,023	34,942		
	28,012	28,115	<b>37,109</b>	37,024	31,885		
	32,283	31,891	27,833	39,087	34,340		
	35,111	32,131	32,802	37,012	35,229		
	33,486	31,255	33,698	39,096	34,262		
Annual Average  Maximum Month  Peaking Factor	32,413	33,030	32,176	36,674	34,463		
	39,056	37,580	37,109	39,096	37,952		
	1.20	1.14	1.15	1.07	1.10		

TABLE 3-8 CITY OF BETHLEHEM SUMMARY OF MUNICIPAL POPULATION PROJECTIONS

Municipality	Reported 2022	Population Projections					
<u>indinoipanty</u>	Population	2023	2024	2025	2026	2027	
Bethlehem	75,624	75,724	75,824	75,924	76,024	76,124	
Allentown	240	240	240	240	240	240	
Bethlehem Township	22,491	22,705	22,910	23,135	23,390	23,500	
East Allen Township	304	394	423	423	423	423	
Fountain Hill	4,808	4,813	4,846	4,849	4,851	4,854	
Freemansburg	2,900	2,905	2,910	2,916	2,921	2,926	
Hanover Township Lehigh County	1,046	1,067	1,088	1,110	1,132	1,154	
Hanover Township Northampton County	13,456	13,506	13,556	14,056	14,556	15,056	
Hellertown	5,920	5,920	5,980	6,010	6,090	6,200	
Lower Nazareth Township	188	210	216	222	228	234	
Lower Saucon Township	5,288	5,288	5,301	5,317	5,398	5,463	
Palmer Township **	291	291	294	294	294	294	
Salisbury Township	1,550	1,556	1,562	1,568	1,574	1,580	
Total Population	133,815	134,328	134,856	135,770	136,827	137,754	
Total Population Increase		(+) 513	(+) 528	(+) 914	(+) 1057	(+) 927	
Total EDU increase (3.5 Persons / EDU)	38,233	147	151	261	302	265	
Flow / EDU (2018-2022 Average)	301						

Reported 2022 Population and Population Projections - Based on Contributing Municipalities' Reports
City of Bethlehem - Based on U. S. Census Bureau and Lehigh Valley Planning Commission Projections
\*\* Palmer Township's 2022 Population - Included in Bethlehem Township's 2022 Report

TABLE 3-9
CITY OF BETHLEHEM
SUMMARY OF MUNICIPAL FLOW PROJECTIONS

Municipality	2022 Flow Reported	Flow Projections (gal/day)					
	(gal/day)	2023	2024	2025	2026	2027	
Bethlehem	6,883,801	6,963,801	7,043,801	7,103,801	7,163,801	7,223,801	
Allentown	15,000	15,000	15,000	15,000	15,000	15,000	
Bethlehem Township	1,909,000	1,930,000	1,950,000	1,975,000	2,000,000	2,010,000	
East Allen Township	10,333	56,940	61,100	61,100	61,100	61,100	
Fountain Hill	575,388	575,890	579,220	579,470	579,720	579,970	
Freemansburg	152,000	154,000	156,000	158,000	160,000	162,000	
Hanover Township Lehigh County	104,563	106,654	108,787	110,963	113,182	115,446	
Hanover Township Northampton County	1,801,023	1,816,523	1,822,833	1,847,833	1,897,833	1,922,833	
Hellertown	550,000	550,000	570,000	570,000	585,000	585,000	
Lower Nazareth Township	16,750	18,750	19,250	19,750	20,250	20,750	
Lower Saucon Township	238,751	238,800	240,100	241,600	249,400	255,700	
Palmer Township **	18,864	18,864	19,025	19,025	19,025	19,025	
Salisbury Township	127,243	127,820	128,413	129,016	129,623	130,232	
		12,554,178	12,694,504	12,811,533	12,974,909	13,081,832	
Total Annual Flow Increase (gal/day)	12,383,852	(+) 170,326	(+) 140,326	(+) 117,029	(+) 163,376	(+) 106,923	

Reported 2022 Flow and Flow Projections - Based on Contributing Municipalities' Reports Bethlehem's 2022 Flow - Based on Water/Sewer Records

<sup>\*\*</sup> Palmer Township's 2022 Flow - Included in Bethlehem Township's 2022 Report

City of Bethlehem and Allentown	Hanover Township Northampton County	Bethlehem Township	Hellertown	Lower Saucon Township	Fountain Hill	Hanover Township Lehigh County	Salisbury Township	Freemansburg	Lower Nazareth Township	East Allen Township	
		Projecte	ed Annual Avera	ge Flows & Total	Approved Modu	le Amounts - 201	6 through 2021	(MGD)			
7.523126	2.018113	2.052900	0.504325	0.227425	0.642430	0.131363	0.161854	0.174460	0.009366	0.000860	13.44
	and the second second			2022 - Total App	roved Module A	mounts (MGD)					
0.0799005	0.00539	0.0335955	0.002277	0.03995		0.001575	0	0.004725	Ó	0	0.16
	**************************************				pproved Module A		· -			***************************************	
0.001571	0.0052	0.00125	0.002277	0.03995	,,,,,,,,,,,,,,,,,,,,,,,,,,,,,,,,,,,,,,,	0.001575		0.004275			
0.0102595	0.00019	0.0008455						0.00045			
0.00045		0.024									
0.00315		0.0075									ļ
0.000225											i
0.003											1
0.00315											
0.00075								<u> </u>			ļ
0.0046255						-					
0.008218	-			<u> </u>							1
0.0012995				+		<u> </u>	<del></del>	<b></b>			1
0.00195 0.0009375					<del></del>		-				ı
0.0009375						-		<del> </del>			1
0.00290				-				<del> </del>			1
0.006356											1
0.00009											1
0.00198											1
0.00245											1
0.0008											1
0.000927											1
0.0025		,									ı
0.0061875											1
0.0096											1
0.0009						<u> </u>					1
0.003764								ļ			
0.0009				<b>_</b>							
				<u> </u>							
				+				ļ			
	<del> </del>			-		<del> </del>					
	<u> </u>	0000 B	L	FI (MOD) 5	14 1 1 2000	<u> </u>	L				
<u> 19. j. maj saras (Ab. y.</u>				e Flow (MGD) Pe					<u>n diba Aspable</u>		
7.603026	2.023503	2.086496	0.506602	0.267375	0.642430	0.132938	0.161854	0.179185	0.009366	0.000860	13.6
			V								
	2022 -	Projected Annual	Average Flow	(MGD) Per Sewe	r Consumptions	(Sewer Bills or M	leters)				
6.895	1.439	1.886	0.620	0.238	0.629	0.105	0.129	0.152	0.011	0.010	12.1
022 Flow from	2022 Flow from	2022 Flow from	2022 Flow from		2022 Flow from	2022 Flow from	2022 Flow from	2022 Flow from	2022 Flow from	2022 Flow from	
ethlehem and	HTNC	Bethlehem Twsp.	Hellertown	Lower Saucon	Fountain Hill	HTLC	Salisbury Twsp.	Freemansburg	Lower Naz.Twsp.	East Allen Twsp.	5.23
lentown water	water meters.	sewer meters.	sewer meters.	sewer meters.	sewer meters.	water meters.	sewer meters.	water meters.	sewer meter.	sewer meter.	
meters	(No I/I included)					(No I/I included)		(No I/I included)			
6.883801											
0.011659											
No I/I included)				1			1				

average organic loading for 2027 is 39,343 lbs/day which is close to the WWTP's current organic capacity of 39,365 lbs/day of BOD5.

The upward trend in the projected maximum month average influent organic loading is nearing the plant's organic capacity limit of 39,365 lbs/day of BOD5. In 2022, the City and AECOM submitted to PADEP a Water Quality Management (WQM) Part II Permit Application for the Chemically Enhanced Primary Treatment (CEPT) Project. PADEP issued the Part II Permit to the City on April 28, 2022. This project can increase the plant's organic capacity to 50,000 lbs/day of BOD5. In 2023, the City and AECOM will be submitting to PADEP an Act 537 Plan Update and WQM Part II Permit Application requesting a revision to the influent organic loading capacity of the WWTP. The City has had discussions with PADEP's Planning Section and Permit Section on how to proceed.

#### 3.4 FLOW METER CALIBRATION

In September 2016, the WWTP installed a new Rosemont 8750WA 36" Magnetic Flow Meter in the plant effluent line (Outfall 001). This new meter replaced three Pulsar Open Channel meters. The new effluent meter was calibrated by W. G. Malden. The flow meter's Calibration Reports can be found in Appendix D.

In September 2016, as part of the CSO 004 Relocation Project, four (4) new ISCO Signature Flow Meters with LaserFlow Non-Contact Velocity Sensors were installed at various locations. Locations include the North Influent (Manhole No. 101), the Northeast Trunkline (Manhole No. 402), the North Interceptor (Manhole No. 108), and the South Influent (Manhole No. 7). In addition, a new ADFM Velocity Profiling Flow Meter was installed at the CSO 012 discharge to the Lehigh River. The new meters were installed and calibrated by W. G. Malden. The flow meters' Calibration Reports are attached in Appendix D.

The City's Bureau of Engineering and Sewer Maintenance Bureau uses Hach Flo-Dar flow meters to monitor sewage flows in the collection system. The meters are calibrated before each use or sent back to the manufacturer for repair and factory calibration. Meters are installed at strategic locations in the system to monitor flows for I & I identification. These meters allow real-time monitoring during rainfall events and have provided valuable information.

# **ATTACHMENT 1**

# STREET DEPARTMENT ANNUAL REPORT

# City of Bethlehem Street Department Water and Debris 2022 Yearly Report

	Debris	Water
Sweeper #708	497	4,560
Sweeper #713	448	4,720
Sweeper #190	2,100	22,320
Sweeper #717	2306.5	29,280
Flusher #152		451,002
Vac-Truck #154	1,190	322,500
Brine Operations-	4	72,000

Debris Totals-

6,541.5 CY

Water Totals-

906,382 Gallons

DATE	71	92X329200 55X3V	LS	CY	2 20 mile 20	80'	GAL	S CY		190	GAL	CY	1 7	717	GALS	CY		TOTALS			152				154			TOTALS	5
November	W	D			W	D			W	/ D			W	D	10000000	Yell	GALS	CY	Lbs	Ŋ	GALS	W	GALS	D	CY.	Lbs	GALS	CY	T to
11/1/2022	<u> </u>		0.000	0 .			0	0.			O.	D			0	0	0	0			O.	1	1500	1	10.		1500	10	1 0
11/2/2022	2	6 1		24	2	8	160	28			Ö.	0	2	. 4	160	28	480	80			., 0		Ü		Ö		480	80	0
11/3/2022	2	5 f	00	20	1	7	80	24.5			0	0	2		160	24,5	400	69			6		O.		0		400	69	o o
11/4/2022	. 2	6 1	ю	24	1	5	80	17.5			0	0	. 1		3 80	28	320	69.5			Q.		ø		. 0		320	69.5	D
11/5/2022			١ .	0 :			g	0-			O	d			;e	0	0	Q			0		0		Ó		Ó	0.	1 7
11/6/2022			)	0		1	0	9			0	. 0	1		0	Ö	0	6			0		0.		l o		0	0	1 0
11/7/2022			1	0			D	g			0	0		T	D	0	0	Ó			Ö		0		o		0	n	Ö
11/8/2022				0			Ø	0			0	Ó			D	a	0	b			ō		- C		o .		ā	Ö	0
11/9/2022				ø			0	0	CMC		0	0			О	0	0	0		1	a		O		n		0	0	0
11/10/2022				0			0	. 0		T	. 0	0		1	T 0	0	0	Ö		1	0	1	D'	1	n		ő	n	Ō
11/11/2022		j		0			0	0			O	0		T	ĺσ	l o	ġ	à			0		D		0		ō	o o	0
11/12/2022				0			a	0	2		0	ū		1	0	0	0	0			0		0		b		ò	0	0
11/13/2022				0			Ö	0	Š	T	0	Ö		T	0	0	0	Ó			Ď		6		Ö		n	6	0
11/14/2022		(		ø			0	O.		T	0	- 0	1	9	80	31.5	60	31.5		1	D D	1	0		0		80	31.5	1 0
11/15/2022		t		0			0	0		T	.0	.0	1	7	80	24.5	80	24.5			0	1	0		0		80	24.5	0
11/18/2022		, i		0			0	l ò	î.		0	0,	1	8	80	28	80	28	Park Chr		a		0		Ö		80	28	0
11/17/2022				0			0.	Ô		1	0	-0	1	7	80	24.5	80	24.5		1	Ö		0		ō		80	24.5	D
11/18/2022				0			.0	0		T	0	0	1	. 7	80	24.5	. 80	24.5		1	o o		О		0		80	24.5	1 o
11/19/2022				Ö.			ø	0		1	O	0		T	Ö	Ó	Ö	0	The State of the	-	Ó		0		0		ő	0	1 0
11/20/2022		Ö		0			0	D D	86°		0	D.		1	0	Ö	0	0			.0		0		0		a	ō	0
11/21/2022		0		0			0	0	102		Ö.	g.		1	D	o o	0	0		1	0		Ó		0		o.	ō	o
11/22/2022		Û		0			0	a			0	G			o i	6	0	0	5-54 - TELLES	1	Ů.	<b>†</b>	0		D		0	o	0
11/23/2022		0		0			0	Ø			0	q			Ö	o	0	0		1	Ö	<b>!</b>	0		Ö		0	0	0
11/24/2022				0			0	Ø		1	D	0			o o	0	0	0			р		ō		D		0	Ö	0
11/25/2022	I	Ó		0			0	ē			Ó	D		1	0	0	Ö	0			6		0		0		0	o.	0
11/26/2022		. 0		0			0	0		T	O.	g	1		0	0	0	0		1	o.		Ö		0		a	O O	0
11/27/2022		g		0			0	ū		1	ů.	0			0	Ö	o	0		1	0		0		n		6	n o	0
11/28/2022		Ō		9		4	.0	14		4	e .	20	1	6	80	21	80	55		1	0		0		0		80	55	0
11/29/2022	I	0		0			0	0		6	0	30	I	6	0	21	Ü	51		1	† ŏ	-	a		o l		0	51	0
1/30/2022		9		0			Ö	0	1	4	0	20	l	5	0	17.5	0	37.5		1	6		ō	1	.0		0	37.5	0
		.0		0			0	Ø		9	0.	45		8	0	28	0	73		1	0		0		D.		Ö	73	0
TOTA	LS	480		68			320	84	1		0	115			880	301	1680	568	0	1	0		1500	H	10	D	3180	578	
2022 TO	TALS	472	-	448	0	0	4560	497	Ó.	0	22320	2100	0	ò	29280	2306.5	50880	5351.5	178240	0	451002	n.	322500	D	1190	376120	526882	5/8 6541.5	88901

# **ATTACHMENT 2**

# **CSO PUBLIC NOTICE**

# Proof of Publication Notice in the Morning Call

SS:

Under Act No. 587, Approved May 16, 1929 and its amendments

### Sold To:

City of Bethlehem WWTP - CU00547695 10 E Church St Bethlehem,PA 18018-6005

### Bill To:

City of Bethlehem WWTP - CU00547695 10 E Church St Bethlehem.PA 18018-6005

STATE OF PENNSYLVANIA )
COUNTY OF LEHIGH )

### <u>ЛМ FEHER</u>

of THE MORNING CALL, LLC. of the County of Lehigh and State of Pennsylvania, being duly sworn, deposes and says that THE MORNING CALL is a newspaper of general circulation as defined by the aforesaid Act, whose place of business is in the City of Allentown, County of Lehigh and State of Pennsylvania, and that the said newspaper was established in 1888 since which date THE MORNING CALL has regularly issued in said County, and that the printed notice or advertisement attached hereto is exactly the same as was printed and published in regular editions and issues of the said THE MORNING CALL on the following dates, viz::

Jan 28, 2022.

Affiant further deposes that he is the designated agent duly authorized by THE MORNING CALL, LLC., a corporation, publisher of said THE MORNING CALL, a newspaper of general circulation, to verify the foregoing statement under oath, and the affiant is not interested in the subject matter of the aforesaid notice or advertisement, and that all allegations in the foregoing statements as to time, place and character of publication are true.

Designated Agent, THE MORNING CALL, LLC.

Sworn to and subscribed before me on this 3rd day of February, 2022

Pristine Curto

Notary Public

Commonwealth of Pennsylvania - Notary Seal CHRISTINE CURTO - Notary Public Lehigh County

My Commission Expires Jul 2, 2024

Commission Number 1373269

# Proof of Publication Notice in the Morning Call

**PUBLIC NOTICE** 

The City of Bethlehem Wastewater Treatment Plant (WWTP) is providing PUBLIC NOTICE that it currently operates two (2) Combined Sewer Overflow (CSO) discharge points within its service area. These CSOs have the potential to discharge combined sowage potential to discharge combined sewage (sanitary sewage mixed with storm water runoff) to the Sand in Production Lehigh River during and immediately after major rainfall events. The CSO discharge points are authorized and regulated under the City's National Pollutant Discharge Elimination regulated under the City's National Pollutant Discharge Elimination System (NPDES) Permit issued by the PADEP. They are utilized in major wet weather high flow situations in order to save the WWTP from severe property damage. The CSO discharge points have been clearly marked for identification by the general public. CSO Outfall 003 is located at latitude 40°36′53″, longitude 75°20′03″ on the Saucon Creek at the WWTP. CSO Outfall 012 is located on the south bank of the Lehigh River upstream of the Saucon Creek. Outfall 012 is located at latitude 40°37′10″, longitude 75°20′58″.

Please be advised that the public should refrain from contact with the Saucon Creek and the Lehigh River downstream of the CSO discharge points for a period of at least 24 hours after a rainfall event of 2.0 inches or greater.

In the event that an overflow is observed during dry weather conditions, the public is asked to notify the WWTP of the occurrence as soon as possible.

For further information regarding the City's Combined Sewer Overflow Program or to report a dry weather overflow occurrence, please contact the Jack Lawrence, Superintendent City of Bethlehem Wastewater Treatment Plant 144 Shimersville Road Bethlehem, PA 18015 Tele: 610-865-7168 Fax: 610-865-7216 7136699 1/28/22

Order # - 7136699

# APPENDIX A

# CITY OF BETHLEHEM SANITARY SEWER EXTENSION DATA

PERMITTING V9.0 DATE: 03/14/2023 TIME: 13:02:17

# CITY OF BETHLEHEM PERMIT ACTIVITY REPORT FROM 01/01/22 TO 12/31/22

SELECTION CRITERIA: cpmpermit.permit\_type='SAN CONN'

ACTIVITY/	DATE-2/	OWNERS NAME	DESCRIPTION SITE ADDRESS
STATUS	TYPE	PARCEL	
22030292	03/09/2022	WEST MARKET STREET PARTNERS LLC	INSTALL (2) SEWER LATERALS
C	SAN CONN	207-004394	30 W MARKET ST
22030381	03/11/2022	KVH LLC	SANITARY CONNECTION & ROAD EXCAV
C	SAN CONN	113-009660	2011 CITY LINE RD
22030567	03/16/2022	1015 PARTNERS LLC	SANITARY CONNECTION
C	SAN CONN	113-010592	1332-1334 GENOA ST
22050810	06/14/2022	CTHL 3 INC	SANITARY & WATER CONNECTION 1245 E 7TH ST
C	SAN CONN	216-022965	
22050811	06/14/2022	CTHL 3 INC	SANITARY & WATER CONNECTION 1248 E 7TH ST
C	SAN CONN	216-022979	
22050812	06/14/2022	CTHL 3 INC	SANITARY & WATER CONNECTION 1249 E 7TH ST
C	SAN CONN	216-022963	
22050813	06/14/2022	CTHL 3 INC	SANITARY & WATER CONNECTION
C	SAN CONN	216-022980	1250 E 7TH ST
22051038	05/31/2022	LOVELY DAY PROPERTIES LLC	INSTALL SANITARY SEWER LATERAL E 8TH ST
C	SAN CONN	205-002735	801-803 ATLANTIC ST
22060878	06/28/2022	CTHL 3 INC	SANITARY CONNECTION
C	SAN CONN	216-022962	1251 E 7TH ST
22060885	06/28/2022	CTHL 3 INC	SANITARY CONNECTION
C	SAN CONN	216-022981	1252 E 7TH ST
22060890	06/28/2022	CTHL 3 INC	SANITARY CONNECTION
C	SAN CONN	216-022961	1257 E 7TH ST
22060892	06/28/2022	CTHL 3 INC	SANITARY CONNECTION
C	SAN CONN	216-022982	1256 E 7TH ST
22070424		CTHL 3 INC	SANITARY CONNECTION
C		216-022967	1231 E 7TH ST
22070425		CTHL 3 INC	SANITARY CONNECTION
C		216-022966	1239 E 7TH ST
22070426	07/13/2022	CTHL 3 INC	SANITARY CONNECTION
C	SAN CONN	216-022977	1240 E 7TH ST
22070427	07/13/2022		SANITARY CONNECTION
C	SAN CONN		1244 E 7TH ST
22090100	09/02/2022	LEHIGH UNIVERSITY	SANITARY SEWER CONNECTION
C	SAN CONN	203-023589	201 E PACKER AVE

PAGE NUMBER: 1 MODULE : rp\_ytdconstr PERMITTING V9.0 DATE: 03/14/2023 TIME: 13:02:17

# CITY OF BETHLEHEM PERMIT ACTIVITY REPORT FROM 01/01/22 TO 12/31/22

PAGE NUMBER: 2 MODULE : rp\_ytdconstr

SELECTION CRITERIA: cpmpermit.permit\_type='SAN CONN'

	DATE-2/	OWNERS NAME	DESCRIPTION
	TYPE	PARCEL	SITE ADDRESS
22090514	09/14/2022	STEELE KIRTH W/KAREN L	SANITARY CONNECTION 3141 APOLLO DR
C	SAN CONN	214-018775	
22100382	10/17/2022	BETHWORKS RENOVATIONS LLC	SANITARY CONNECTION - REPLACE 275' OF MAIN 600 E 3RD ST
C	SAN CONN	204-002649	
22100436 0	11/01/2022 SAN CONN		REPLACE SANITARY LINE IN STREET 674 EDGEBORO BLVD
22100594 C	10/25/2022 SAN CONN		SANITARY SEWER CONNECTION(ON PRIVATE) 774 HELLERTOWN RD
22110153		COLLABORATION 3 LLC	SANITARY CONNECTION & WATER LINE
E		203-001852	30 E 3RD ST
22110354	11/15/2022	250 E BROAD LLC/PD PROPERTY HO	LDINGSANITARY CONNECTION - CONNECTION ON PRIVATE PROP.
C	SAN CONN	207-004064	250 E BROAD ST
22110535	11/22/2022	250 E BROAD LLC/PD PROPERTY HO	LDINGSANITARY CONNECTION 250 E BROAD ST
C	SAN CONN	207-004064	
22110636	11/30/2022	NEW PIERCE STREET HOLDINGS LLC	SANITARY CONNECTION 326 PIERCE ST
C	SAN CONN	204-002490	

GRAND TOTAL

25

### Lawrence, Jack J

From:

Yandem, Basel

Sent:

Tuesday, March 14, 2023 8:45 AM

To:

Lawrence, Jack J

Cc:

Boscola, Edward J; Herbold, Adam

Subject:

RE: 2023-2027 Flow Projections

Hello Jack,

Based on the numbers we have, I would estimate the following:

2023 - (+) 80,000

2024 - (+) 80,000

2025 - (+) 60,000

2026 - (+) 60,000

2027 - (+) 60,000

Let me know if you have any questions.

Thank you.

Regards,

Basel.

From: Lawrence, Jack J < JLawrence@bethlehem-pa.gov>

Sent: Tuesday, March 14, 2023 8:25 AM

To: Yandem, Basel <BYandem@bethlehem-pa.gov>; Herbold, Adam <AHerbold@bethlehem-pa.gov>

Cc: Boscola, Edward J < EBoscola@bethlehem-pa.gov>

Subject: 2023-2027 Flow Projections

### Basel:

Please forward the City sanitary flow projections (increase above current baseline) for next 5 yrs (2023-2027) for the annual Chapter 94 Report to PADEP. It is due by March 31.

They are based on projected developments and planning modules.

In 2022, you estimated the following: (see attached email)

### 2022

Based on the numbers we have, I would estimate the following:

2022 - (+) 80,000

2023 - (+) 80,000

2024 - (+) 60,000

2025 - (+) 60,000

2026 - (+) 60,000

Please discuss with Ed if you have any questions.

Thanks.

# Jack Lawrence Superintendent Bethlehem Wastewater Treatment Plant 144 Shimersville Road Bethlehem, PA 18015 610-865-7168

### Lawrence, Jack J

From:

Rohrbach, Amy B

Sent:

Friday, February 24, 2023 2:27 PM

To:

Lawrence, Jack J; Yandem, Basel; Herbold, Adam

Subject:

RE: 2022 Chapter 94 Report

I'm not aware of any main extensions in 2022 nor am I aware of any planned for 2023.

Amy B. Rohrbach
Project Engineer
City of Bethlehem
Department of Public Works
10 E Church St
Bethlehem, PA 18018
610-865-7040 (office)
610-865-7331 (fax)
arohrbach@bethlehem-pa.gov

From: Lawrence, Jack J <JLawrence@bethlehem-pa.gov>

Sent: Friday, February 24, 2023 2:23 PM

To: Yandem, Basel <BYandem@bethlehem-pa.gov>; Rohrbach, Amy B <ARohrbach@bethlehem-pa.gov>; Herbold, Adam

<AHerboid@bethlehem-pa.gov> **Subject:** 2022 Chapter 94 Report

Basel, Amy, Adam:

I'm working on the 2022 Annual Wasteload Management Report (Chapter 94). It must be submitted to PADEP by March 31.

As such, please forward the following information:

- List and description of any sewer main extensions during 2022.
- List and description of any sewer main extensions planned for 2023.
- Projected sewer flows for the next five years. Each year 2023, 2024, 2025, 2026, 2007.
- Act 537 related update. Planned upgrades or replacements.
- Planning Module Summary for 2022.

I attached last year's info as a reference.

Thanks.

# Jack Lawrence

SUPERINTENDENT Bethlehem Wastewater Treatment Plant 144 Shimersville Road Bethlehem, PA 18015 610-865-7168 jlawrence@bethlehem-pa.gov

# **APPENDIX B**

# **CONTRIBUTING MUNICIPALITIES' REPORTS**



1053 Spruce Street \* P.O. Box 3348 \* Allentown, PA 18106-0348 (610)398-2503 \* FAX: (610)398-8413 \* Email: service@lehighcountyauthority.org

Every drop matters. Every customer counts.

	LETTER OF TRANSMITTAL
TO:	Mr. Jack Lawrence, WWTP Superintendent City of Bethlehem 144 Shimersville Rd Bethlehem, PA 18015
CC:	M: CHARLES VOLK, P.E., CHIEF CAPITAL WORKS OFFICER  2022 WASTELOAD MGMT REPORT REQUEST FOR INFORMATION
	For your Information For Review & Return to This Office For Your Comments For Action by You For Your Files X Per Your Request
Mr. I Pleas	CARKS:  Lawrence: e see attached completed form as requested. k Volk

# **2022 SEWER SYSTEM QUESTIONNAIRE**

Muni	icipalit	y Name: C	ITY OF ALLER	STOWN / LC	A	Date:	1/18/23
Curr	ent All	ocation:		GPD *			
<u>Not</u>	e: I	f any ques	tion is not a	pplicable, p	lease write	e N/A. Do no	ot leave blank.
A.	<u>SEW</u>	ER SYSTEM	DETAILS				
	1.	Connected H	ydraulic Loading (	Flow): * (GPD	or MGD)		
		<u>Current</u> 2022	2023	<u>Project</u> 2024	<u>ed Flow</u> 2025	<u> 2026</u>	2027
			<del></del>				<del></del>
		15,000	(5,000	15,000	15,000	15, ab	15,000
		Number of A	ctual Connections	at the End of 202	2: <u>96</u>		
		1 Equivalent	Dwelling Unit (ED	U)= <u>156</u>	Gallons Per Da	y	
	2.		rganic Loading (B		L of LBS/DAY)	)	
		<u>Current</u> 2022	<u>2023</u>	<u>Project</u> 2024	ed BOD5 2025	2026	<u>2027</u>
		40	40	40	40	40	40
	3.	Connected Po	pulation: *				
		Current	<b>Y</b>	Project	ed Population		
		<u>2022</u>	<u>2023</u>	<u>2024</u>	<u>2025</u>	<u>2026</u>	<u>2027</u>
		2.40	7.40	240	240	240	240

4.	Total Length of	System: * 4	4 00 Feet	,		
5.	Range of Pipe S	izes: *				
	Smallest: 8 Largest: 8	Inches Inches		* If estimated, plea	ase note.	
6.	Total Number o	of Manholes: *	22			
7.	Construction M	aterial:				
	Pipes:V Manholes:	3riek				
8.	Combined Sewe	ers:				
	Location: Percent of Total	N/A System:				
9.	Major Intercep	tors: N/A	•			
<u>Na</u>	<u>me</u>	Length <u>(Feet)</u>	Pipe Diameter (Inches)	Pop. Served	<u>Design</u> <u>EDUs</u>	Flow (mgd)
	· · · · · · · · · · · · · · · · · · ·					
<del></del>						

10. Five Year Projections: Major Interceptors \* N/A

Name/Segment	Limiting Section Capacity (GPD)	Current 2022	<u>2023</u>	Projected Projec	eak Flows (GPD) 2025	<u>2026</u>	<u>2027</u>
		4.1				190000	
* At	tach supporting document	ntation.					
11. Miti	gating Measures: $N/$	Д.					
prop succ	e projected flow exceeds osed and on-going effort ess of these mitigating ts if necessary.	ts to correct the	he potential o	verload for eac	h instance. Estim	nate the prol	bable

# B. PUMPING STATIONS $\lambda / A$

1. De	scription:				Force	Main	
Name/Number	Location	Cap <u>Existin</u>	acity (GPD) g Ultimate	Metered * (Yes/No)	Length (Feet)	Diameter (Inches)	Estimated Population
Tunio Tunio ei	<u>Boomon</u>						
	neter record summari ve-Year Projections:			ion expansion.			
Name	Capacity (GPD)	<u>Current</u> 2022		ojected Peak Flo 2024 2		<u> 2026</u>	<u>2027</u>
* Attach s	supporting data.						

3.	Mitigating 1	Measures
----	--------------	----------

	proposed and on-	going efforts to	correct the potent	tial overload for e	t any time during the five each instance. Estimate th on. Use additional sheets it	e probable success
C.	METER PITS * N / F Name/Number	Location	Size/Type **	Sensor ***	Connected Population (est.)	Flows (gpd) <u>Peak/Averag</u>

<sup>\*</sup> Attach meter record summaries.
\*\* Weir, flume, pipe, etc.

<sup>\*\*\*</sup> Float, bubbler, sonar, etc.

# D. OPERATION AND MAINTENANCE

Pump Stations:		
	· · · · · · · · · · · · · · · · · · ·	
Meter Pits:		
Location	Nature of Problem *	Corrective Measures Taken
Location	Nature of Problem *	•
Location		•
Location		•
Location		•
Known Problem Areas:  Location		•

	Sewer	Extension	PADEP		Owelling Units		(gpd) **
Name/Area Served	<u>Size</u>	<u>Length</u>	Code No.	Connected	Total Planned	Curre	ent/Desigr
* Attach plan of canita	ry sewer system detailin	σ additions ma	de this year				
Attach plan of samia	v acvice avalem detailin	g additions ma	ac and your.				
** 1 Fauivalent Dwelli		Gallons F					
	ng Unit (EDU) =		Per Day	1 Section A 1	please explain the	difference	e.)
(If there is a diff		U calculation ε	Per Day and that on Page	1, Section A.1.,	please explain the	difference	e.)
(If there is a diff	ng Unit (EDU) =	U calculation a	Per Day  and that on Page  es) * ~   A  Proposed E	Equivalent Dwell	ling Units		<u>Flow</u> *
(If there is a diff	ng Unit (EDU) =  erence between this ED  EVELOPMENTS (Pla	U calculation ย กุกกากฐ Modul	Per Day  and that on Page  es) * ~   A			difference 2027	
(If there is a diff	ng Unit (EDU) = erence between this ED EVELOPMENTS (Plate)  PADEP <u>Current</u>	U calculation a	Per Day  and that on Page  es) * ~   A  Proposed E	Equivalent Dwell	ling Units		<u>Flow</u> *
(If there is a diff	ng Unit (EDU) = erence between this ED EVELOPMENTS (Plate)  PADEP <u>Current</u>	U calculation a	Per Day  and that on Page  es) * ~   A  Proposed E	Equivalent Dwell	ling Units		<u>Flow</u> *
(If there is a diff	ng Unit (EDU) = erence between this ED EVELOPMENTS (Plate)  PADEP <u>Current</u>	U calculation a	Per Day  and that on Page  es) * ~   A  Proposed E	Equivalent Dwell	ling Units		<u>Flow</u> *
(If there is a diff	ng Unit (EDU) = erence between this ED EVELOPMENTS (Plate)  PADEP <u>Current</u>	U calculation a	Per Day  and that on Page  es) * ~   A  Proposed E	Equivalent Dwell	ling Units		<u>Flow</u> *
(If there is a diff	reg Unit (EDU) =  Perence between this ED  PEVELOPMENTS (Plate   PADEP	U calculation anning Modul  2023	Per Day  and that on Page  es) * ~   A  Proposed E  2024	Equivalent Dwell 2025	ling Units		<u>Flow</u> *

- \* Attach plan of sanitary sewer system detailing proposed developments.
- \*\* 1 Equivalent Dwelling Unit (EDU) = 156 Gallons Per Day

(If there is a difference between this EDU calculation and that on Page 1, Section A.1., please explain the difference.)

# G. <u>CERTIFICATION</u>

Prepared By:		Approved By (Municipal Contact):
Signature: Name: Title:	Charles F. Volk Charles F. Volk CCWO LCA	Signature:  Name:  Title:
Company:		Municipality:
Address:	Allerton PA 18106	Address:
Phone No.:	610-398-2503	Phone No.:
E-mail:	charles volk@lelinhounts, org	E-mail:
Date:	1/18/23	Date:

# **2022 SEWER SYSTEM QUESTIONNAIRE**

Muni	cipality	y Name:	Bethlehem Township			<u></u>	Date:	February 8, 2023
Curr	ent Allo	ocation:	3,000,000	GPD :	<u>*</u>			
Note: If any question is not applicable, please write N/A. Do not leave blank!								eave blank!
A.	SEW	ER SYSTE	EM DETAILS					
	1.	Connected	d Hydraulic Loading (F	low): * (MG	·D)			
		Current		Projec	ted Flow			
		2022	<u>2023</u>	2024	2025	<u>2026</u>		<u>2027</u>
		1.909	1.930	1.950	1.975	2.000		2.010
	Number of Actual Connections at the End of 2022: 9,011  1 Equivalent Dwelling Unit (EDU) = 250 Gallons Per Day							
	2.	Connected	d Organic Loading (BO	D5): * (LBS	S/DAY)			
		Current		Projec	ted BOD5			
		2022	<u>2023</u>	2024	<u>2025</u>	<u>2026</u>		<u>2027</u>
		3,980	4,024	4.066	4,118	4,170		4,191
		*(Estimate	ed based on 250 mg/l tim	es flow in MGD	times 8.34)			
	3.	Connected	d Population: *Based or	n 2020 Census da	ata using 2.55 p	eople per residen	tial connec	tion
		Current		Projec	ted Population			
		2022	<u>2023</u>	2024	2025	<u>2026</u>		<u>2027</u>
		22,491	22,705	22,910	23,135	23,390		23,500

4.	Total Length of System: * 718,000 (Est.) Feet							
5.	Range of Pipe Sizes: *							
	Smallest: 1-1 Largest: 24		orce Main) (Interceptor)	* If estimated, please note.				
6.	Total Number	of Manholes: *_3	3,211 (Est.)					
7.	Construction 2	Material:						
8.	Pipes: VTC (*), AC, PVC, DI  Manholes: Precast Concrete  * All VTC pipe has been lined via CIPP  Combined Sewers:  Location: N/A  Percent of Total System: 0							
9.	Major Interce	•						
<u>Na</u>	<u>ıme</u>	Length ( <u>Feet</u> )	Pipe <u>Diameter (Inches)</u>	Pop. Served	<u>Design</u> EDUs	Flow (mgd)		
<u>Oakla</u>	nd Hills	5,667	12	1,446	1,744	0,145		
<u>Ohio</u>	Street	6,251	12	2,083	1,744	0.208		
Nancy	y Run	10,940	21	5,715	5,472	0.571		

6,237

4,720

10,000

19,360

0.578

0.239

24

18

9,800

4,500

Prospect Park

St. Luke's

# 10. Five Year Projections: Major Interceptors \*

	Limiting							
Name/Segment	Section Capacity (MGD)	<u>Current</u> <u>2022</u>	2023	Projected Po 2024	eak Flows (MC 2025	<u>3D)</u> 2026	2027	
Oakland Hills	1.090	0.145	0.360	0,361	0.363	0.364	0.365	
Ohio Street	1.090	0.208	0.520	0.521	0.522	0.523	0.524	
Nancy Run	3.420	0.571	1.400	1.405	1.410	1.415	1.420	
Prospect Park	8.470	0.578	1,460	1.470	1.500	1.525	1.550	
St. Luke's	4.848	0.239	0.585	0.590	0.595	0.600	0.610	

Current flow is the estimated average daily flow. Projected peak flows are estimated based on projected connected EDUs times 250 gallons per day times 2.5 peaking factor.

# 11. Mitigating Measures:

If the projected flow exceeds the limiting section capacity at any time during the five-year period, explain proposed and on-going efforts to correct the potential overload for each instance. Estimate the probable success of these mitigating measures in eliminating the potential overload condition. Use additional sheets if necessary.

No current or projected capacity issues during the next 5 years or longer				
-				
	· · · · · · · · · · · · · · · · · · ·			

### B. PUMPING STATIONS

### 1. Description:

			*	Force Main			
		Capacity	(GPD)	Metered *	Length	Diameter	Estimated
Name/Number	<u>Location</u>	Existing	<u>Ultimate</u>	(Yes/No)	(Feet)	(Inches)	<b>Population</b>
#1	Sculac Rd.	1.900	1.900	Yes	3,000	16	13,560
<u>#2</u>	Hope Road	3.410	3.410	Yes	4,500	12	4,720
#3	Country Club Rd.	0.050	0.050	No	1,800	2-1/2	141
#4	Rt. 191 south of Rt. 22	1.250	1.250	Yes	1,800	8	2,100
#5	Rt. 191 at Santee Mill Rd.	1,900	1.900	Yes	7,000	12	4,098
#6	Greenwood Drive	0.060	0.060	No	250	2-1/2	151
#7	Esquire Drive	0.130	0.130	No	1,050	4	320
#8	Bethman Rd	0.110	0.110	No	1,100	4	201
#9	Township Line Rd.	0.650	0.650	Yes	1,300	6	3,330**
#10	Rt. 191 north of Rt. 22	0.140	0.140	No	1,400	4	210
#11	Church Rd. @ Loyal Lane	0298	0298	No	1,600	6	121
#12	Green Pond Road	0.115	0.115	No	800	4	86
11 1 4	Groom rong Road	0.113	<u> </u>	110	300		- 00

Pump Stations 1, 2, 5, and 9 are metered. Meter flows are provided to the City on a quarterly basis. Pump Station 9 is currently under consideration for expansion under the Act 537 Plan Update currently ongoing.

Pump Station 11 was only put into service in July 2021. Connected population is estimated.

Pump Station 12 was only put into service in December 2020. Connected population is estimated.

<sup>\*\*</sup> Flow to Pump Station #9 is all commercial/industrial. Population shown is equivalent population based on average daily flow and 100 gpcd.

### 2. Five-Year Projections: Pumping Stations \*

	Capacity	Current		Projected Pe	eak Flows (GPD	2)	
<u>Name</u>	(GPD)	<u>2022</u>	<u>2023</u>	2024	<u>2025</u>	<u>2026</u>	<u>2027</u>
#1	1.900	0.513	0.900	1.000	1.100	1.200	1.250
#2	3.400	0,235	0.475	0.500	0.525	0.550	0.600
#3	0.050	0.014	0.030	0.032	0.033	0.034	0,035
#4	1.250	0.285	0.605	0.610	0.615	0.620	0.625
#5	1.900	0,298	0.850	0.855	0.860	0.865	0.870
#6	0.060	0.014	0.029	0.029	0.030	0.030	0.031
#7	0.130	0.031	0.068	0.070	0.072	0.075	0.076
#8	0.110	0.022	0.046	0.048	0.049	0.050	0.050
#9	0.650	0.333	0.500	0.550	0.575	0.600	0.625
#10	0.140	0.021	0.045	0.050	0.075	0.085	0.090
#11	0.300	0.030	0.050	0.060	0.080	0.100	0.125
#12	0.115	0.022	0.030	0.035	0.040	0.045	0.050

<sup>\*</sup> Attach supporting data.

## 3. Mitigating Measures

If the projected peak flow exceeds the pumping station capacity at any time during the five-year period, explain proposed and on-going efforts to correct the potential overload for each instance. Estimate the probable success of these mitigating measures in eliminating the potential overload condition. Use additional sheets if necessary.

Pump Station #9 is included in the current Act 537 Plan update (to be submitted to DEP later this year) for expansion of pumping capacity and wet well capacity. This will resolve any future needs for that drainage area. It is expected that design will commence in the latter half of 2023 with construction to begin in the second quarter of 2024. Peak flows are not expected to exceed capacity of all other existing stations over the next five years. However, the Township will continue an ongoing televising program to address any apparent infiltration/inflow to reduce any unusual peak demands.

## C. METER PITS \*

Name/Number	Location	Size/Type **	Sensor ***	Connected <u>Population (est.)</u>	Flows (gpd) Peak/Average
M1A	Johnston Dr.	15"/Pipe	Electronic/Laser	From City	0.835/0.422
M1	Main Street	24"/Pipe	Electronic/Laser	17,200	2,695/1.719
M5	P.S. #5	12" FM	Electronic	3,000	0.765/0.298
<u>M9</u>	P.S. #9	8" FM	Mag Meter	3,300 (see Part B)	0.474/0.333
PS1	P.S. #1	16" FM	Mag Meter	13,560	0.731/0.513
PS2	P.S. #2	12" FM	Mag Meter	4,720	0.391/0.235

<sup>\*</sup> Attach meter record summaries.

# D. OPERATION AND MAINTENANCE

# 1. Describe Routine Operation and Maintenance Procedures:

Sewer System:	Sewer jetting and televising performed on a regular scheduled basis. Manhole rehabilitation					
when needed and manhole inserts (to reduce I/I). Sewer line repairs as needed based on televising information. All						
	sed prior to acceptance.					
now tines are televi	soa prior to acceptance.					
Pump Stations:	Daily inspection of all pump stations, preventative maintenance in accordance with					
	nanufacturers' recommendations and established procedures. Wet wells are cleaned out approx, every month.					
manufacturers reco	infile idations and established procedures. Wet wens are cleaned out approx. every monar.					
Meter Pits: Wee	kly downloads of meter data, annual calibration, and routine checks.					
IVICICI FILS. WCC	KIV UUWIIIUAUS UI IIIGIGI UAIA. AIIIIUAI CAIIUIAIIUII, AIIU IUUIIIG CIICCKS.					

<sup>\*\*</sup> Weir, flume, pipe, etc.

<sup>\*\*\*</sup> Float, bubbler, sonar, etc.

Location	Nature of Problem * C	Corrective Measures Taken
N	No known problem areas within the sewer system at this time. Occ	casional blockage of open channel flow
m	neters due to debris, which is removed when meter readings indica	ate bad data.
* Surchar	rging, line blockage, etc.	

# E. SANITARY SEWER EXTENSIONS (2022 ONLY) \*

Name/Area Served	Sewer <u>Size</u>	Extension Length	PADEP Code No.	Equivalent D Connected	Owelling Units <u>Total Planned</u>	Flow (gpd) ** Current/Design
Penn Center 33	8"-12"	2,633		0	24	0/6,000
Grace Church	8"	1,386		0	7	0/1,800
		· · · · · · · · · · · · · · · · · · ·				

(If there is a difference between this EDU calculation and that on Page 1, Section A.1., please explain the difference.)

<sup>\*</sup> Attach plan of sanitary sewer system detailing additions made this year.

<sup>\*\* 1</sup> Equivalent Dwelling Unit (EDU) = \_\_\_\_\_ 250 \_\_\_ Gallons Per Day

# F. PROPOSED DEVELOPMENTS (Planning Modules) \*

TTI deste	PADEP	Current		Proposed Eq	uivalent Dwell	ing Units (Tota	<u>1)</u>	
Flow ** Name/Area Served	Code No.	<u>2022</u>	2023	<u>2024</u>	<u>2025</u>	<u>2026</u>	<u>2027</u>	(GPD)
Windrift (Easton Commo	ns Apts.)	0	10	60	180	200	220	55,000
Falmer Drive Garden Apt	s,	0	0	10	25	30	30	7,500
Lehigh Valley Trade Cent	ter III	0	5	20	20	20	20	5,000
Harveys Comer		0	0	20	25	25	25	6,300
St. Luke's Medical Office	Bldg.	0	00	5	5	5	5	1,250
Route 191 Wawa		0	0	6	6	6	6	1,500
Highview Commercial		0	0	5	25	75	96	24,000

<sup>\*</sup> Attach plan of sanitary sewer system detailing proposed developments.

(If there is a difference between this EDU calculation and that on Page 1, Section A.1., please explain the difference.)

<sup>\*\* 1</sup> Equivalent Dwelling Unit (EDU) = \_\_\_\_\_ 250 \_\_\_ Gallons Per Day

# G. <u>CERTIFICATION</u>

Prepared By:	$\sim$	Approved By	(Municipal Contact):
Signature:	all and the second	Signature:	SOM
Name:	William L. Bohner, Jr., P.E.	Name:	Steven J. Hunsberger
Title:	Asst. Vice President	Title:	BTMA Managing Agent
Company:	ARRO Consulting, Inc.	Municipality:	Bethlehem Twp.
Address:	321 Furnace Street	Address:	3535 Orth Street
	Suite 200		Bethlehem, PA 18020
	Birdsboro, PA 19508		
Phone No.:	610-495-2102	Phone No.:	484-239-1761
E-mail:	bill.bohner@arroconsulting.com	E-mail:	shunsberger@bethlehemtwp.com
Date:	2/8/23	Date:	2/8/23

# **Industrial User Information Form**

Municipality: Bethlehem Township

<u>Industrial User</u>	<u>Address</u>	Type of Manufacturing	Flow (GPD)
Fresh Pet	176 N. Commerce Way	On File with City	153,841
Crayola (Hallmark Global Services)	2475 Brodhead Road	On File with City	19,700
Avient	2315 Highland Avenue	On File with City	14,735
BSLW, LLC	9 S. Commerce Way	On File with City	2,229
Piramal Critical Care	3950 Sheldon Circle	On File with City	32,836
St. Luke's Hospital	1872 St. Luke's Blvd.	On File with City	29,119
Steel Eagle LLC (Sharp)	2400 Baglyos Circle	On File with City	1,930
Strong Brews	5000 Township Line Road	On File with City	11,441

# **2022 SEWER SYSTEM QUESTIONNAIRE**

Municipality Name:	Fountain Hill Bo	orough		Date:	February 1, 2023	
Current Allocation:	700,00	0 GPD *				
	(See attached re	sponse)	_			
Note: If any qu	uestion is not	applicable, ple	ase write N/A.	Do not leave b	lank!	
A. SEWER S	SYSTEM DETAI	<u>LS</u>				
1.	Connected Hydr	aulic Loading (Flov	v): * (GPD or <del>MGD</del>	(Total includes Ea	stern Salisbury + so	me CoB flows)
	Current			Projected Flow		
	2022	2023	2024	2025	<u>2026</u>	2027
Borough Flow:	575,388	575,890	579,220	579,470	579,720	579,970
Total Flow:	708,837	709,300	712,600	712,900	713,200	713,500
	Number of Actu	al Connections at E	nd of 2022 :	1,562 (Fountain Hil	<u> </u> ]) + 514 (Salisbury)	+ 23 (City)
	1 Equivalent Dw	elling Unit (EDU) =	= 297	Gallons Per Day	(Based on 2022 av flow meter reading	-
2.	Connected Orga	nic Loading (BOD5	): * ( <del>MG/L</del> or LBS	S/DAY) (Calculation	n includes only Boro	ugh connections)
	Current			Projected BOD5		
	2022	<u>2023</u>	<u>2024</u>	2025	<u>2026</u>	<u>2027</u>
	1,150	1,151	1,157	1,157	1,157	1,157
	•	•	d annual average va uivalent person from		•	and an assumed
3.	Connected Popu	lation: * (Equivalen	t Borough population	served - based on	census data and wa	ter meter data)
	Current			Projected Population	<u>l</u>	
	2022	2023	2024	2025	2026	2027
	4,808	4,813	4,846	4,849	4,851	4,854

4.	Total Length of	System: *	63,666	Feet		
5.	Range of Pipe S	Sizes: *		NOTE: Pipe length 2021 sewer system		int verified during oject FH20-20(TV).
	Largest:	21	Inches		* If estimated, ple	ase note.
6.	Total Number of	of Manholes: *	349			
7.	Construction M	laterial:				
	Pipes:	Majority of pipes a	are vitrified clay; newer	pipes are PVC		
	Manholes:	Majority of manho	les are brick; newer m	anholes are precas	st concrete	
8.	Combined Sew	ers:				
	Location:	1	None			
	Percent of Total	System:	0%			
9.	Major Intercep	tors:				
Name		Length (Feet)	Pipe <u>Diameter (Inches)</u>	Pop. Served	<u>Design</u> EDU's	(Design) Flow (MGD)
Fountair	n Hill Interceptor	5,040	21	4,851 (Ft Hill)*	10,300 **	6.4
				1,318 (Salisbury	Twp)*	
				57 (City of Bet	hlehem)	
				6,226 (Total)		
* Popula	ation Served is estir	nated - based on 202	20 census value of 2.49	9 persons per EDU	in Borough of Fou	ntain Hill
and 20	020 census value o	f 2.52 persons per El	DU in Salisbury Towns	hip.		
** Based	d on PA DEP Dome	estic Wastewater Mar	nual criteria of 250 GPI	D/person for interce	eptor design	

### 10. Five Year Projections: Major Interceptors \*

Limiting Section

	Capacity (GPD)	Current		Projected	Peak Flows (GP)	D) (MGD)	
Name/Segment	(MGD)	2022	<u>2023</u>	<u>2024</u>	2025	2026	<u>2027</u>
Fountain Hill	6.4	1.77	1.77	1.78	1.78	1.78	1.78
Interceptor	(20" VCP @ 0.68%	in Cherokee	Street)				
(The peak flow	rate is estimated at '	2 5 times aver	age daily flow )				

(The peak flow rate is estimated at 2.5 times average daily flow.)

### 11. Mitigating Measures:

If the projected flow exceeds the limiting section capacity at any time during the five-year period, explain proposed and on-going efforts to correct the potential overload for each instance. Estimate the probable success of these mitigating measures in eliminating the potential overload condition. Use additional sheets if necessary.

The estimated instantaneous peak flow rate does not exceed the Interceptor's limiting capacity.

During 2022, the Public Works staff routinely cleaned the master meter primary nozzle to reduce the number of days where meter readings are adversely influenced by clogging in the Kennison nozzle.

<sup>\*</sup> Attach supporting documentation.

### **PUMPING STATIONS**

### 1. Description:

				Force	e Main	
	Capacit	y (GPD)	Metered *	Length	Diameter	Estimated
Name/Number Location	Existing	<u>Ultimate</u>	(Yes/No)	(Feet)	(Inches)	<u>Population</u>
St. Luke's Area Pump Station	720,000	720,000	Yes	2,860	8	869 **
(Located at 599 Brighton St	reet)					
* Flow is computed using 500 GP and the run time meter reading.		· · · · · · · · · · · · · · · · · · ·				6/24/2022)
** Estimated population served inc	cludes approxim	ately 220 in resid	lential and equival	ent small office	occupancies plus	s the former
Reeb Millwork site on River Roa	ad and the portio	ns of the St. Luk	e's Hospital camp	us located north	neast of Bishopth	orpe Street.
(See Drainage Basin 2 on the Boro	ough Sanitary Sew	er Index Map)				

<sup>\*</sup> Attach meter record summaries. Note plans for future pumping station expansion.

# 2. Five-Year Projections: Pumping Stations \*

<u>2027</u> 180,455
180,455
eak flow rate).

<sup>\*</sup> Attach supporting data.

3.	Mitigating	Measures:
		1,2000

proposed and on-going efforts to correct the potential overload for each instance. Estimate the probable success of these mitigating measures in eliminating the potential overload condition. Use additional sheets if necessary.

Projected peak flows do not exceed the capacity of the pump station, which is based on total daily discharge from one pump, at 500 GPM (720,000 GPD).

METER PITS \*

Connected Flows (gpd)

If the projected peak flow exceeds the pumping station capacity at any time during the five-year period, explain

		Manaisan Manai	_			
Broadway Meter Pit	MH FH-1	12"	Ultrasonic	6,226	1,770,000	708,837
Name/Number	Location	Size/Type **	Sensor ***	Population (est.)	Peak/A	verage

Kennison Nozzle

(Population estimate includes Fountain Hill, Salisbury, and City connections draining through the interceptor & meter pit.)

(Peak flow rate is estimated based on 2.5 times average.)

<sup>\*</sup> Attach meter record summaries.

<sup>\*\*</sup> Weir, flume, pipe, etc.

<sup>\*\*\*</sup> Float, bubbler, sonar, etc.

#### **OPERATION AND MAINTENANCE**

#### 1. Describe Routine Operation and Maintenance Procedures:

Sewer System: Borough forces usually clean the sewers annually utilizing a Jet Flush equipped with a root cutter. This work is conducted over 2 to 3 weeks in the Spring or Fall.

Pump Stations: Checked by Borough forces two to three times each week. Borough routine O&M includes: Grease bearings, check packing and float switches, check comminutor, degrease wet well.

All valves exercised quarterly. Wet well pumped down and cleaned in March and October 2022.

Annual maintenance contract with Kappe Assoc. - Re-packed both pumps in June.

Meter Pits: Inspections and cleaning, when necessary, by Borough forces.

Meter calibration was last performed by W G Malden on 8/31/2022. Logger at meter site was replaced in April 2020.

#### 2. Known Problem Areas:

<u>Location</u>	Nature of Problem *	Corrective Measures Taken				
Borough wide	Inflow & Infiltration (I&I)	Continued monitoring of system flows.				
The Borough awarded a	a contract for a system-wide inspection	n of all sewer mains, street laterals, and manholes				
in late 2020. The inspec	ction work began in March 2021. The r	esults of this inspection are being evaluated				
	s in subsequent I&! reduction rehab. p	valanta				

<sup>\*</sup> Surcharging, line blockage, etc.

E.	SANITARY SEW	ER EXTENSIONS	(2022 ONLY)	*				
		Sewer	Extension	PADEP	Equivalent I	Owelling Units	Flow (g	gpd) **
	Name/Area Served	<u>Size</u>	Length	Code No.	Connected	Total Planned	Current	/Design
	NONE	•						
							***	
	·							
* At	tach plan of sanitary sewer	system detailing add	litions made thi	s year.				
** 1	Equivalent Dwelling Unit	(EDU) = 284	Gallons Per l	Day				
		ence between this ED		nd that on pag	e 1, Section A.	l., please explain t	he differen	ice.)
F.	PROPOSED DEV	ELOPMENTS (Pla	nning Modules	<u>s)</u> *				
Name	PADEP e/Area Served Code N		2023	Proposed 2024	Equivalent Dv 2025	velling <u>Units</u> 2026	2027	Flow ** (GPD)
(See	attached table of approve	d or planned develop	ments)					
** Pro	ejections of flow from new	and future connectio	ns are based o	n 250 GPD/EI	OU, which refle	cts conservative v	alues for a	ctual
dor	nestic flow when new units	s connect to the exist	ing sewer main	s and do not i	nvolve pipe ex	tensions (i.e., new	units do n	ot
cor	tribute to I&I at the same	rate as existing syste	m). For any de	velopment pro	posing extensi	on of the public se	wer syster	n
the	per-unit flow will be analy	zed based on the site	e specific propo	sal.				

- \* Attach plan of sanitary sewer system detailing proposed developments.
- \*\* 1 Equivalent Dwelling Unit (EDU) = 250 Gallons Per Day

(If there is a difference between this EDU calculation and that on page 1, Section A.1., please explain the difference.)

#### G. <u>CERTIFICATION</u>

Prepared B	ty:	Approved By (	Municipal Contact):			
Signature:	9 Bradley Jonst	Signature:	In			
Name:	J. Bradley Youst, P.E.	Name:	Eric Gratz			
Title:	Borough Engineer, Planning & Zoning	Title:	Borough Manager			
Company:	Hanover Engineering Associates, Inc.	Municipality:	Borough of Fountain Hill			
Address:	252 Brodhead Rd., Suite 100	Address:	941 Long Street			
	Bethehem, PA 18017-8944	_	Fountain Hill, PA 18015-2260			
		_				
Phone No.:	610-691-5644 ext 1067 fax: 610-691-6968	Phone No.:	610-867-0301 fax: 610-867-7153			
E-mail:	jbyoust@hanovereng.com	E-mail:	egratz@fhboro.org			
Date:	February 1, 2023	Date:	2/1/2023			

## **Industrial User Information Form**

Municipality: Fountain H	ill Borough		
<u>Industrial User</u>	Address	Type of  Manufacturing	<u>Flow</u> (GPD)
St. Lukes Hospital	801 Ostrum St	Hospital	68,386
		s. The City of Bethlehem administers Indust er meter readings for main hospital and dial	
-			

	ved or Planned Subdivisions or Co		Total	Proposed				Project	ted Total N	lumber of	EDUs Cor	nected	Future
Group	Subdivision/Area Served	PA DEP Code No.	Proposed EDUs	Flow (GPD)	EDUs Connected prior to 1-1-2022	EDUs Added 2022	EDUs Connected as of 12-31-2022	2023	2024	2025	2026	2027	Flow (GPD)
Α	Approved Developer Projects												
	Solivan 3-lot Subdivision	N/A	3	750	2	0	2	2	2	3	3	3	250
	Herritage Estates 3-lot Subdivision	N/A	3	750	2	0	2	2	2	2	2	3	250
	Bottom Dollar Food Store Building	N/A	1	250	Store closed 2014 -	Divided into 2 I	easeholds; Dollar Ge	neral occu	ipied 2018	; Second ι	ınit remain	s vacant.	250
В	Municipal Sewer Extension Projects		2-1117										
	None planned												
С	Developer Projects in Planning Phase												
_ <u>~</u> _	Bennick Subdivision, 1410 Carmen Street	N/A	1	250	0	0	0	0	1	1	1	1	250
	(One lateral installed in 2018 pror to street	1			_	<u> </u>	ļ <u>-</u>		<del>                                     </del>	<u>-</u>	<u> </u>		
	1336 Russell Ave. Apartment Building	2-39806008-3E	12.3	3.075	n	0	0	0	12.3	12.3	12.3	12.3	3.075
	(Fountain Hill Hose Co. social club closed.				1		·						<u> </u>
	940 Cherokee St - Apartment bldg. proposal	Tredevelopment pi	an Submitted	2020. 00110	alonally approved.)								
	Owner has inquired; only Sketch Plan subr	nitted to-date.											
D	Miscellaneous Fill In and Conversions									,			
	835 Delaware Ave. (bldg demo open lot)		1	250	0	0	0	0	0	0	1	1	250
	932 Dodson Street (single residence built on a	an open lot.)	1	250	0	1	1	1	1	1	11	1	0
	Two additional homes on N Bergen Street		2	500	0	0	0	2	2	2	2	2	500
	(might not be connected to the sewer syste	em)											
	960 Broadway - Strip mall - Apartment re-devi	elopment.											
	Owner has inquired; only Sketch Plan subr	nitted to-date.											
	Other miscellaneous connections					0	0	0	0	0	0	0	1.005
	Borough of Fountain Hill Subtotals:		24.3	6,075	4	1	5	7.0	20.3	21.3	22.3	23.3	4,825
	Net projected increase: EDUs			GPD				2	13	1	1	1	GPD
	Net projected increase: GPD							500	3,325	250	250	250	<b></b>
E	Salisbury Township Treatment Allocation											ļ	<del></del>
	Miscellaneous Fill In (usually, none)			-		4							<del>                                     </del>
	Salisbury Township Subtotals:		0			4	0	0	0	0	0	0	0
	(Net annual increase):							0	0	0	0	0	GPD
F	City of Bethlehem Treatment Allocation												ļ
	None known												
	Miscellaneous Fill In (usually, none)					0							
	City of Bethlehem Subtotals:		0	<del> </del>		0	0	0	0	0	0	0	0
	(Net annual increase):				***************************************			0	0	0	0	0	GPD
	TOTAL PLANNED EDUs		24.3			5.0	5.0	7.0	20.3	21.3	22.3	23.3	4,825
	Net projected increase: EDUs					5 (Actual)		2.0	13.3	1.0	1.0	1.0	GPD
	Net projected increase: GPD					1,250		500	3,325	250	250	250	

# 2022 SEWER SYSTEM QUESTIONNAIRE BOROUGH OF FOUNTAIN HILL

#### RESPONSE TO QUESTION REGARDING "CURRENT ALLOCATION"

The City of Bethlehem and the Borough of Fountain Hill entered into a Sewer Agreement dated December 19, 1927. This Agreement was superseded by an Agreement dated March 30, 1954, providing for the transportation and treatment of Fountain Hill's sewage through the City's interceptor and treatment works. The 1954 Agreement did not establish flow quantity limitations or treatment allocation. The City later developed allocations for treatment of sewage from various municipalities, including the Borough, in establishing its design basis for the capacity of the City's treatment plant. The allocation for the Borough, as established by the City without specific Agreement or formal approval by the Borough, was 0.625 MGD.

In response to a request by the City to resolve disagreement about the Borough's treatment allocation, in late 2003 the Borough proposed an Amendment to the 1954 Agreement to formally establish the Borough's treatment allocation at 0.700 MGD.

In subsequent City review of that Amendment, the City requested that the document include provisions for the Borough to take reasonable steps to reduce inflow and infiltration in its sewer system in order to reach an ultimate sewer flow of 0.625 MGD no later than ten (10) years from the date of the Amendment. The Borough has begun I&I identification and reduction efforts, and expects to continue with additional efforts to reduce extraneous flows in the Borough's sewer system. However, the proposed modified Amendment was not ratified by the City and the Borough.

On the basis of the Borough's good faith in attempting to resolve the question of its allocation and to reduce I&I in its sewer system, Fountain Hill's treatment allocation is, therefore, shown to be 0.700 MGD at this time.

#### FOUNTAIN HILL - BROADWAY SEWER FLOW METER DATA - 2022

(From: Public Works Supervisor's field log of meter pit O&M)

_	
Date	Notes
2/17/2022	Flow metering equipment cleaned.
5/3/2022	Flow metering equipment cleaned.
8/31/2022	Flow metering equipment cleaned; metering equipment calibrated.

#### NOTES:

Flow is continuously monitored and recorded electroncally. Annual sewer operations reporting is based on daily flow records obtained periodically by Borough Engineer's download of stored flow data from the field recorder to an office PC. The downloaded daily flow meter readings for the entire calendar year are on file in the Bethlehem Office of Hanover Engineering Associates, Inc., and are available upon request.

The above chart presents an "operator's log" of field maintenance of the flow meter station as tracked by the Public Works Supervisor. This meter pit is located in the middle of Broadway, a high traffic volume arterial roadway, thus making more frequent meter pit inspections and maintenance very difficult.

This meter station includes a Kennison Nozzle with an ultrasonic level sensor connected to a recorder unit. As the flow increases, the outlet nozzle geometry causes the upstream flow depth to rise. The meter & recorder then convert the measured depth to a flow rate. By design, the flow rate is proportional to flow depth. Although these nozzles are well suited to measuring flow of liquids containing sewage solids, the nozzle often accumulates debris, resulting in a reduced waterway area and producing artificially HIGHER flow readings. When the flow is noticed to average above 1.0 MGD for extended periods of time (especially during dry weather, when it should be lower), it serves as an indicator of nozzle blockage. The meter is generally cleaned after extended high flow rates are observed, and thereafter, the flow reverts to normally fluctuating readings in the range of 0.6 to 0.9 MGD. Accordingly, it must be understood that when the meter nozzle is obstructed, the meter OVER-registers flow in the Fountain Hill interceptor.

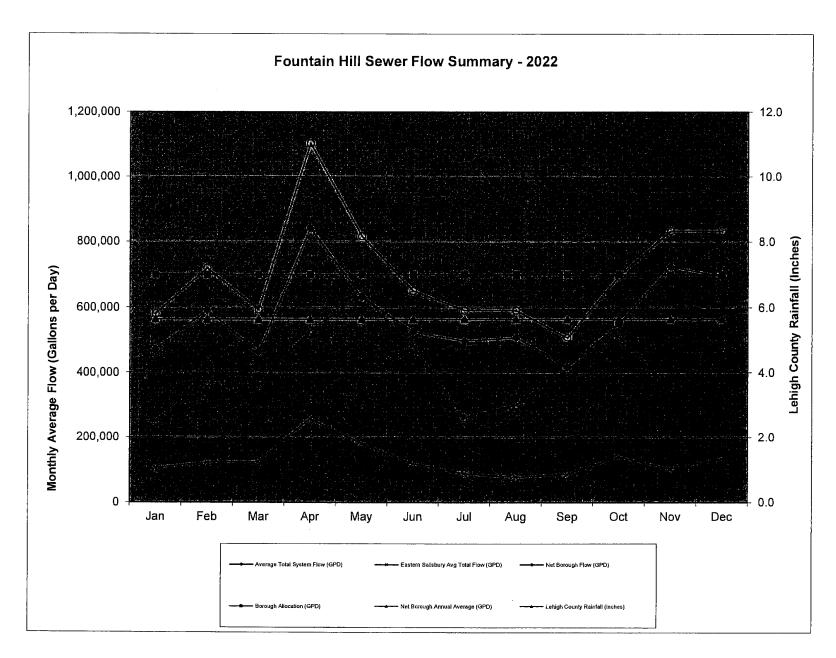
The City of Bethlehem is currently planning a reconstruction of its Broadway interceptor sewer. The Borough's understanding is that a date for bidding of the reconstruction has not been determined. The Borough has prepared final design for a replacement meter pit, which would be constructed in conjunction with the City's project. The new facility will utilize an open channel ultrasonic flow meter and will be located in a sidewalk area near the municipal boundary for easier and safer access.

The meter was field checked and calibrated by W G Malden on 08/31/2022, under annual maint. contract.

	FOUNT	AIN HIL	.L - P	UMP ST	ATION RL	IN TIME	DATA 8	FLOW CA	LCULAT	ONS - 202	2
	Pump 1	Pump 2		Pump 1	Pump 1	Pump 1	Pump 2	Pump 2	Pump 2		Total
	Meter	Meter		Run Time	Gallons	Average	Run Time	Gallons	Average	Total Gallons	Average
Date	(hours)	(hours)	Days	(hours)	Pumped	Flow GPD	(hours)	Pumped	Flow GPD	Pumped	Flow GPD
12/30/21	11,050.0	1,959.0		Est. flow ra	te (GPM) =	500	Est. flow ra	/	500		
01/03/22	11,054.0	1,964.0	4	4	120,000	30,000	5	150,000	37,500	270,000	67,500
01/14/22	11,069.0	1,979.0	11	15	450,000	40,909	15	450,000	40,909	900,000	81,818
01/18/22	11,074.0	1,985.0	4	5	150,000		6	180,000	45,000	330,000	82,500
01/24/22	11,081.0	1,993.0	6	7	210,000			240,000		450,000	75,000
01/26/22	11,084.0	1,996.0	2	3	90,000	45,000		90,000	45,000	180,000	90,000
01/28/22	11,087.0	1,999.0	2	3	90,000	45,000		90,000	45,000	180,000	90,000
02/04/22	11,090.0 11,096.0	2,003.0	3	6	90,000 180,000	30,000 45,000		120,000	40,000 52,500	210,000 390.000	70,000 97,500
02/04/22	11,100.0	2,010.0	3	4	120,000			210,000 90,000	30,000	210,000	70,000
02/07/22	11,103.0	2,013.0	2	3	90,000			120,000	60,000	210,000	105,000
02/03/22	11,106.0	2.020.0	2	3	90,000			90,000	45,000	180,000	90,000
02/14/22	11,109.0	2,024.0	3	3	90,000			120,000	40,000	210,000	70,000
02/16/22	11,112.0	2,027.0	2	3	90,000	45,000		90,000	45,000	180,000	90,000
02/17/22	11,115.0	2,030.0	1	3	90,000	<u> </u>		90,000	90,000	180,000	180,000
02/22/22	11,120.0	2.036.0	5	5	150,000	<u>'                                      </u>		180,000	36,000	330,000	66,000
02/24/22	11,123.0	2,039.0	2	3	90,000			90,000	45,000	180,000	90,000
02/25/22	11,125.0	2,041.0	1	2	60,000			60,000	60,000	120,000	120,000
02/28/22	11,128.0	2,044.0	3	3	90,000	30,000		90,000	30,000	180,000	60,000
03/02/22	11,131.0	2,048.0	2	3	90,000			120,000	60,000	210,000	105,000
03/04/22	11,134.0	2,051.0	2	3	90,000			90,000	45,000	180,000	90,000
03/07/22	11,137.0	2,054.0	3	3	90,000	<del></del>		90,000	30,000	180,000	60,000
03/09/22	11,140.0	2,058.0	2	3	90,000	<u> </u>		120,000	60,000	210,000	105,000
03/11/22	11,143.0	2,061.0	2	3	90,000			90,000	45,000	180,000	90,000
03/14/22	11,147.0	2,065.0	3	4	120,000			120,000	40,000	240,000	80,000
03/16/22	11,151.0	2,069.0	2	4	120,000	. ,	1	120,000	60,000	240,000	120,000
03/18/22 03/21/22	11,153.0	2,071.0 2,075.0	3	2	60,000	<del></del>		60,000	30,000 40,000	120,000	60,000
03/23/22	11,157.0 11,160.0	2,079.0	2	3	120,000 90,000	· · · · · · · · · · · · · · · · · · ·		120,000 120,000		240,000 210,000	80,000 105,000
03/25/22	11,163.0	2,079.0	2	3	90,000	<u> </u>	<del>•</del>	90,000	45,000	180,000	90,000
03/28/22	11,167.0	2,086.0	3	4	120,000	<u> </u>		120,000		240,000	80,000
03/30/22	11,170.0	2,090.0	2	3	90,000			120,000	· · · · ·	210,000	105,000
04/01/22	11,173.0	2,094.0	2	3	90,000	<u> </u>		120,000		210,000	105,000
04/04/22	11,177.0	2,098.0	3	4	120,000	<u> </u>	<del></del>	120,000	<del></del>	240,000	80,000
04/06/22	11,181.0	2,102.0	2	4	120,000			120,000	<del></del>	240,000	120,000
04/08/22	11,184.0	2,106.0	2	3	90,000	45,000	4	120,000		210,000	105,000
04/11/22	11,188.0	2,110.0	3	4	120,000	40,000	4	120,000	40,000	240,000	80,000
04/14/22	11,193.0	2,115.0	3	5	150,000	50,000		150,000	50,000	300,000	100,000
04/18/22	11,198.0	2,121.0	4	5	150,000	<del></del>		180,000	<u> </u>	330,000	82,500
04/20/22	11,201.0	2,125.0	2	3	90,000			120,000		210,000	105,000
04/22/22	11,205.0	2,128.0	2	4	120,000	<del></del>	4	90,000		210,000	105,000
04/25/22	11,208.0	2,132.0	3	3	90,000			120,000		210,000	70,000
04/27/22	11,211.0	2,136.0	2	3	90,000			120,000			105,000
04/29/22	11,215.0	2,139.0	2	4	120,000	<del></del>		90,000		210,000	105,000
05/02/22 05/04/22	11,218.0	2,143.0	3	3	90,000	<del></del>		120,000		210,000 210,000	70,000
05/04/22	11,221.0 11,224.0	2,147.0 2,150.0	2	3	90,000			120,000 90,000		180,000	105,000 90,000
05/09/22	11,224.0	2,155.0	3	5	150,000	<u> </u>		150,000		300,000	100,000
05/09/22	11,229.0	2,155.0	2	4	120,000			120,000		240.000	120,000
05/13/22	11,235.0	2,162.0	2	2	60,000			90,000		150,000	75,000
05/17/22	11,243.0	2,171.0	4	8	240,000			270,000		510,000	127,500
05/20/22	11,247.0	2,174.0	3	4	120,000			90,000	,	210,000	70,000
05/23/22	11,251.0	2,179.0	3	4	120,000			150,000		270,000	90,000
05/25/22	11,254.0	2,183.0	2	3	90,000	<del> </del>		120,000		210,000	105,000
05/27/22	11,257.0	2,187.0	2	3	90,000			120,000		210,000	105,00
05/31/22	11,263.0	2,192.0	4	6	180,000			150,000		330,000	82,50
06/03/22	11,269.0	2,199.0	3	6	180,000			210,000		390,000	130,00
06/08/22	11,275.0	2,206.0	5	6	180,000			210,000	42,000	390,000	78,00
06/10/22	11,279.0	2,211.0	2	4	120,000			150,000		270,000	135,000
06/13/22	11,283.0	2,215.0	3	4	120,000			120,000		240,000	80,000
06/15/22	11,287.0	2,219.0	2	4	120,000			120,000		240,000	120,000
						45 000			45.000	400000	90,000
06/17/22	11,290.0	2,222.0	2	3	90,000			90,000			
	11,290.0 11,294.0 11,297.0	2,222.0 2,227.0 2,230.0	3 2	3 4 3	90,000 120,000 90,000	40,000	5	150,000 90,000	50,000	270,000	90,000

Date   Chourn   Chourts   Days   Promped   Flow GPD   Chourn   Pumped   Flow GPD   Septime   Flow GPD   Septime   Flow GPD   Septime   Flow GPD   Chourn   Flow GPD	F	FOUNT	AIN HIL	L - P	UMP ST	ATION RU	JN TIME	DATA 8	FLOW CA	LCULAT	IONS - 202	2
Date   Chours   Chours   Chours   Days   Chours   Pumped   Flow GPD   Pumped   Chours   Pumped   Cho		• •	•			•		•				Total
08/27/22   11,3840   2,2390   3	_								1		Total Gallons	Average
98289/22   11,308.0   2,243.0   2		<u>`</u>	<u></u>									Flow GPD
07/07/22 11,311.0   2246.0   2   3   99,000   45,000   3   99,000   45,000   36,000   360,000   07/08/22   11,322.0   2258.0   3   5   150,000   6   180,000   60,000   330,000   07/08/22   11,322.0   2258.0   3   6   180,000   6   07/08/22   11,332.0   2258.0   3   6   180,000   6   07/08/22   11,334.0   2271.0   3   6   180,000   6   07/08/22   11,334.0   2271.0   3   6   180,000   6   07/08/22   11,334.0   2271.0   3   6   180,000   6   07/08/22   11,334.0   2271.0   3   6   180,000   6   07/08/22   11,345.0   2284.0   4   8   240,000   6   000.00   5   5   50,000   5   07/08/22   11,345.0   2284.0   4   8   240,000   6   000.00   8   240,000   6   00.000   380,000   77/27/22   11,345.0   2283.0   2   3   90,000   45,000   3   90,000   45,000   70,000   70/07/28/22   11,354.0   2293.0   2   3   90,000   45,000   3   90,000   45,000   70/07/28/22   11,358.0   2286.0   2   4   120,000   60,000   5   150,000   75,000   270,000   80,0322   11,368.0   22,303.0   3   4   120,000   60,000   5   150,000   60,000   270,000   80,0322   11,370.0   2,311.0   2   4   120,000   60,000   4   120,000   60,000   270,000   88/08/22   11,370.0   2,311.0   2   4   120,000   60,000   4   120,000   60,000   270,000   88/08/22   11,378.0   2,3250.0   2   4   120,000   60,000   4   120,000   60,000   240,000   88/19/22   11,385.0   2,385.0   3   4   120,000   60,000   4   120,000   60,000   240,000   88/19/22   11,385.0   2,385.0   3   4   120,000   60,000   4   120,000   60,000   240,000   88/19/22   11,385.0   2,385.0   3   4   120,000   60,000   4   120,000   60,000   240,000   88/19/22   11,385.0   2,385.0   3   4   120,000   60,000   4   120,000   60,000   240,000   88/19/22   11,385.0   2,385.0   3   4   120,000   60,000   4   120,000   60,000   240,000   88/19/22   11,385.0   2,385.0   3   4   120,000   60,000   4   120,000   60,000   240,000   88/19/22   11,385.0   2,385.0   3   4   120,000   60,000   4   120,000   60,000   4   120,000   60,000   240,000   88/19/22   11,385.0   2,385.0   3   4   120,000   60,000   4   120,00							1				270,000	90,000
57769822   11,387.0   2,282.0   4   6   180,000   6.000   6.   180,000   6.000   330,000   57769822   11,382.0   2,286.0   4   6   180,000   45,000   7.   210,000   62,550   390,000   7776722   11,382.0   2,276.0   3   4   120,000   60,000   6   180,000   6.   60,000   60,000   6.   60,000   60,000   6.   60,000   60,000   6.   60,000   60,00												120,000
0779722 11,322.0												90,000
07718722 133840 2276.0 3 6 180.000 45.000 7 210.000 52.500 39.00718722 133840 2277.0 3 6 180.000 60.000 6 6 180.000 6 50.000 250.000 270.000 7728722 133840 2287.0 3 4 120.000 60.000 5 160.000 60.000 480.00 7728722 133840 2289.0 3 5 150.000 50.000 6 180.000 60.000 180.000 7728722 133540 2289.0 2 4 120.000 60.000 5 160.000 7728722 133540 2289.0 2 4 120.000 60.000 5 160.000 7728722 133540 2289.0 2 4 120.000 60.000 5 160.000 7728722 133840 2289.0 2 4 120.000 60.000 5 160.000 7728722 133840 2289.0 3 4 120.000 60.000 5 160.000 7728722 133860 2307.0 2 4 120.000 60.000 5 160.000 7728722 133860 2307.0 2 4 120.000 60.000 5 160.000 7728720 133860 2307.0 2 4 120.000 60.000 5 160.000 7728720 133860 2307.0 2 4 120.000 60.000 4 120.000 60.000 240.000 6806922 133740 2316.0 3 4 120.000 60.000 4 120.000 60.000 240.000 6806922 133740 2316.0 3 4 120.000 60.000 4 120.000 60.000 240.000 6816922 13380 23240 2 3 90.000 4 120.000 60.000 270.000 6816922 13380 23240 2 3 90.000 4 50.000 4 120.000 60.000 270.000 6816922 13380 23310 2 3 90.000 45.000 4 120.000 60.000 240.000 6816922 13380 23310 2 3 90.000 45.000 4 120.000 60.000 240.000 6816922 13380 23310 2 3 90.000 45.000 4 120.000 60.000 240.000 6816922 13380 23310 2 3 90.000 45.000 4 120.000 60.000 240.000 6816922 13380 23310 2 3 90.000 45.000 4 120.000 60.000 240.000 6826222 134.000 2340.000 60.000 5 150.000 60.000 240.000 6826222 134.000 2340.000 60.000 5 150.000 60.000 120.000 60.000 240.000 60.0000 240.000 60.000 240.000 60.0000 240.000 60.0000 240.000 60.0000 240.000											·	110,000
07718722 11,334.0 2,271.0 3 6 180,000 6 180,000 6 0,000 80,000 1718722 11,334.0 2,275.0 3 4 120,000 40,000 5 150,000 50,000 80,000 1727222 11,346.0 2,284.0 4 8 240,000 60,000 8 240,000 60,000 480,000 1727222 11,346.0 2,284.0 4 8 240,000 60,000 8 240,000 60,000 480,000 1727222 11,354.0 2,293.0 2 3 90,000 450,000 3 90,000 450,000 330,000 1727222 11,354.0 2,293.0 2 3 90,000 460,000 5 150,000 7728922 13,354.0 2,293.0 2 3 90,000 450,000 3 90,000 450,000 1270,000 180,000 1270,000 180,000 120,000 180,000 120,000 180,000 120,000 180,000 120,000 180,000 120,000 180,000 120,000 180,000 120,000 180,000 120,000 180,000 120,000 180,000							<u> </u>				390,000	97,500
07725/22 11,346.0 2,284.0 4 8 240,000 6 0,000 8 240,000 60,000 330,00 07727/22 11,354.0 2,293.0 3 5 150,000 9,000 6 180,000 60,000 330,00 07727/22 11,354.0 2,293.0 2 3 90,000 45,000 3 90,000 45,000 130,00 080,000 6 180,000 60,000 5 156,000 7726/22 11,354.0 2,283.0 2 4 120,000 60,000 5 156,000 750,000 2770,00 08/072/2 11,386.0 2,303.0 3 4 120,000 60,000 5 156,000 750,000 2770,00 08/072/2 11,370.0 2,311.0 2 4 120,000 60,000 4 120,000 60,000		11,334.0		3			1				360,000	120,000
07725722 11,384.0 2,293.0 3 5 150,000 6 180,000 6 0,000 330,00 07727722 11,384.0 2,293.0 2 3 9,000 45,000 1 3 9,000 75,000 270,00 0772722 11,386.0 2,288.0 2 4 120,000 60,000 5 150,000 75,000 270,00 0807322 11,386.0 2,307.0 2 4 120,000 60,000 5 150,000 60,000 270,00 0807322 11,386.0 2,307.0 2 4 120,000 60,000 4 120,000 60,000 240,00 0807322 11,374.0 2,316.0 3 4 120,000 60,000 4 120,000 60,000 240,00 0807322 11,374.0 2,316.0 3 4 120,000 60,000 4 120,000 60,000 240,00 0807322 11,386.0 2,320.0 2 4 120,000 60,000 4 120,000 60,000 240,00 0807322 11,386.0 3,336.0 3 4 120,000 60,000 4 120,000 60,000 240,00 0807322 11,386.0 3,337.0 2 3 90,000 45,000 4 120,000 60,000 240,00 0807322 11,386.0 3,337.0 2 3 90,000 45,000 4 120,000 60,000 240,00 0807322 11,386.0 3,337.0 2 3 90,000 45,000 4 120,000 60,000 240,00 0807322 11,386.0 3,337.0 2 3 90,000 45,000 4 120,000 60,000 240,00 0807322 11,386.0 3,337.0 2 3 90,000 45,000 4 120,000 60,000 240,00 0807322 11,386.0 2,337.0 2 3 90,000 45,000 4 120,000 60,000 180,000 0807322 11,386.0 2,337.0 2 3 90,000 45,000 3 90,000 60,000 240,00 0807322 11,386.0 2,337.0 2 3 90,000 45,000 3 90,000 60,000 240,00 0807322 11,386.0 3,337.0 2 3 90,000 45,000 3 90,000 60,000 240,00 0807322 11,386.0 3,337.0 2 3 90,000 45,000 3 90,000 60,000 240,000 0807322 11,386.0 3,340.0 3 4 120,000 60,000 5 150,000 60,000 240,000 0807322 11,480.0 2,344.0 2 4 120,000 60,000 5 150,000 60,000 270,00 0807322 11,480.0 2,344.0 2 4 120,000 60,000 5 150,000 60,000 180,000 0807322 11,480.0 2,344.0 2 4 120,000 60,000 5 150,000 60,000 240,000 0807322 11,480.0 2,344.0 3 3 90,000 45,000 180,000 0807322 11,480.0 2,340.0 3 3 5 160,000 60,000 5 150,000 60,000 5 150,000 60		11,338.0	2,276.0	3	4	120,000	40,000	5			270,000	90,000
97727722 11,354.0 2,293.0 2 3 90,000 45,000 3 90,000 45,000 180,00 9789722 11,386.0 2,293.0 2 4 120,000 60,000 5 150,000 75,000 270,00 9807322 11,386.0 2,237.0 2 4 120,000 60,000 4 120,000 60,000 240,00 9807522 11,376.0 2,311.0 2 4 120,000 60,000 4 120,000 60,000 240,00 9807522 11,376.0 2,311.0 2 4 120,000 60,000 4 120,000 60,000 240,00 9807522 11,376.0 2,311.0 2 4 120,000 60,000 4 120,000 60,000 240,00 9807522 11,376.0 2,320.0 2 4 120,000 60,000 5 150,000 50,000 270,00 9807622 11,376.0 2,320.0 2 4 120,000 60,000 4 120,000 60,000 240,00 9807622 11,386.0 2,328.0 3 4 120,000 60,000 4 120,000 60,000 240,00 9807622 11,386.0 2,328.0 3 4 120,000 60,000 4 120,000 60,000 240,00 9807622 11,386.0 2,331.0 2 3 90,000 45,000 1 120,000 60,000 240,00 9807622 11,386.0 2,331.0 3 4 120,000 60,000 4 120,000 60,000 240,00 9807622 11,386.0 2,331.0 3 4 120,000 60,000 4 120,000 60,000 240,00 9807622 11,395.0 2,340.0 3 4 120,000 60,000 4 120,000 60,000 270,00 9807622 11,402.0 2,347.0 2 3 90,000 45,000 1 150,000 50,000 270,00 9807622 11,402.0 2,347.0 2 3 90,000 45,000 3 90,000 45,000 180,00 9807622 11,402.0 2,347.0 2 3 90,000 45,000 3 90,000 45,000 180,00 9807622 11,402.0 2,347.0 2 3 90,000 45,000 5 150,000 75,000 240,000 9807622 11,402.0 2,347.0 2 4 120,000 60,000 5 150,000 75,000 240,000 9807622 11,402.0 2,347.0 2 4 120,000 60,000 5 150,000 75,000 240,000 9807622 11,445.0 2,337.3 3 5 150,000 50,000 5 150,000 75,000 240,000 9807622 11,445.0 2,337.3 3 5 150,000 50,000 5 150,000 75,000 270,00 9807622 11,445.0 2,337.0 3 5 150,000 50,000 5 150,000 75,000 270,00 9807622 11,445.0 2,337.0 3 5 150,000 50,000 5 150,000 75,000 300,00 9807622 11,445.0 2,337.0 3 5 150,000 50,000 5 150,000 75,000 270,00 9807622 11,445.0 2,337.0 3 5 150,000 50,000 5 150,000 75,000 270,00 9807622 11,445.0 2,337.0 3 5 150,000 50,000 5 150,000 75,000 270,00 9807622 11,445.0 2,340.0 2 4 120,000 60,000 5 150,000 75,000 270,00 9807622 11,445.0 2,340.0 3 3 90,000 45,000 180,000 5 150,000 75,000 270,00 9807622 11,445.0 2,340.0 3 3 90,000 45,000 5 150,000 75,000 180,00 9807							,				480,000	120,000
07729722 11,358.0 2,298.0 2 4 120,000 60,000 5 150,000 75,000 270,00   08070122 11,360.0 2,307.0 2 4 120,000 60,000 4 120,000 60,000 240,00   0807022 11,374.0 2,316.0 3 4 120,000 60,000 4 120,000 60,000 240,00   0807022 11,374.0 2,316.0 3 4 120,000 60,000 4 120,000 60,000 240,00   0807022 11,374.0 2,316.0 3 4 120,000 60,000 4 120,000 60,000 240,00   0807022 11,381.0 2,324.0 2 3 90,000 40,000 4 120,000 60,000 270,00   0807022 11,381.0 2,324.0 2 3 90,000 45,000 4 120,000 60,000 210,00   08071722 11,381.0 2,324.0 2 3 90,000 45,000 4 120,000 40,000 240,00   08071722 11,381.0 2,335.0 2 3 90,000 45,000 3 90,000 44,000 240,00   08071722 11,391.0 2,335.0 2 3 90,000 45,000 3 90,000 45,000 180,00   08071722 11,395.0 2,340.0 3 4 120,000 60,000 4 120,000 60,000 210,00   08071722 11,395.0 2,340.0 3 4 120,000 60,000 4 120,000 60,000 270,00   08072722 11,395.0 2,340.0 3 4 120,000 60,000 4 120,000 60,000 270,00   08072722 11,405.0 2,340.0 3 4 120,000 60,000 4 120,000 60,000 270,00   08072722 11,402.0 2,347.0 2 3 90,000 45,000 1 120,000 60,000 270,00   08072722 11,402.0 2,347.0 2 3 90,000 45,000 1 120,000 60,000 270,00   08072722 11,407.0 2,352.0 3 5 150,000 50,000 6 150,000 60,000 180,00   0807272 11,407.0 2,352.0 3 5 150,000 50,000 6 150,000 60,000 180,00   0907222 11,414.0 2,360.0 2 3 90,000 45,000 1 3 90,000 45,000 180,00   0907222 11,414.0 2,360.0 2 3 5 150,000 50,000 6 150,000 50,000 180,00   0907222 11,414.0 2,360.0 2 3 5 150,000 50,000 6 150,000 50,000 180,00   0907222 11,434.0 2,380.0 2 4 120,000 60,000 5 150,000 60,000 180,00   0907222 11,445.0 2,373.0 3 5 150,000 60,000 6 150,000 60,000 45,000 180,00   0907222 11,445.0 2,373.0 3 5 150,000 60,000 6 150,000 60,0		,									330,000	110,000
0801722											180,000	90,000
08096222   11,386,0   2,397,0   2			<u> </u>									135,000
0.0005/222   11,370.0   2.311.0   2			<del></del>	1								90,000 120,000
08/07/02   11,374.0   2,316.0   3							<u>, , , , , , , , , , , , , , , , , , , </u>					120,000
08/10/22   11,378.0   2,320.0   2   4   120,000   60,000   4   120,000   60,000   240,000   08/12/22   11,381.0   2,328.0   3   4   120,000   40,000   4   120,000   40,000   240,000   08/15/22   11,385.0   2,328.0   3   4   120,000   40,000   4   120,000   40,000   240,000   08/15/22   11,381.0   2,335.0   2   3   90,000   45,000   3   90,000   60,000   270,000   08/26/22   11,381.0   2,335.0   2   3   90,000   45,000   4   120,000   60,000   270,000   08/26/22   11,389.0   2,340.0   3   4   120,000   60,000   5   150,000   50,000   270,000   08/26/22   11,399.0   2,344.0   2   4   120,000   60,000   4   120,000   60,000   270,000   08/26/22   11,402.0   2,347.0   2   3   90,000   45,000   3   90,000   45,000   180,000   08/26/22   11,402.0   2,347.0   2   3   90,000   45,000   3   90,000   45,000   180,000   08/26/22   11,407.0   2,352.0   3   5   150,000   50,000   5   150,000   50,000   300,000   08/36/22   11,411.0   2,357.0   2   4   120,000   60,000   5   150,000   50,000   300,000   09/06/22   11,420.0   2,367.0   4   6   180,000   45,000   3   90,000   45,000   180,000   99/06/22   11,420.0   2,367.0   4   6   180,000   45,000   3   90,000   45,000   180,000   09/06/22   11,420.0   2,367.0   4   6   180,000   45,000   5   150,000   50,000   300,000   09/06/22   11,420.0   2,367.0   4   6   180,000   45,000   5   150,000   5   50,000   300,000   09/06/22   11,420.0   2,367.0   3   5   150,000   5   150,000   5   50,00					~~~~						270,000	90,000
08/11/22   11,381.0   2,324.0   2   3   90,000   45,000   4   120,000   60,000   240,000   08/11/5/22   11,385.0   2,381.0   2   3   90,000   45,000   3   90,000   45,000   180,000   08/19/22   11,385.0   2,381.0   2   3   90,000   45,000   4   120,000   60,000   270,000   08/21/22   11,385.0   2,381.0   2   3   90,000   45,000   4   120,000   60,000   270,000   08/21/22   11,385.0   2,344.0   2   4   120,000   60,000   4   120,000   60,000   270,000   08/24/22   11,385.0   2,344.0   2   4   120,000   60,000   4   120,000   60,000   240,000   08/28/22   11,407.0   2,352.0   3   5   160,000   50,000   5   150,000   50,000   300,000   08/28/22   11,407.0   2,352.0   3   5   160,000   50,000   5   150,000   50,000   300,000   08/31/22   11,411.0   2,357.0   2   4   120,000   60,000   5   150,000   75,000   270,000   09/09/22   11,445.0   2,387.0   2   3   90,000   45,000   3   90,000   45,000   300,000   09/09/22   11,425.0   2,373.0   3   5   160,000   50,000   5											240,000	120,000
08/17/22   11,385 0   2,331 0   2   3   90,000   45,000   3   90,000   45,000   210,000   08/19/22   11,395 0   2,340 0   3   4   120,000   40,000   5   150,000   50,000   270,000   08/24/22   11,395 0   2,344 0   2   4   120,000   60,000   4   120,000   60,000   240,000   68/26/22   11,407 0   2,352 0   3   5   150,000   50,000   5   150,000   60,000   240,000   68/26/22   11,407 0   2,352 0   3   5   150,000   5   50,000   5   150,000   60,000   300,000   68/31/22   11,411 0   2,357 0   2   4   120,000   60,000   5   150,000   75,000   270,000   69/09/22   11,441 0   2,360 0   2   3   90,000   45,000   3   90,000   45,000   300,000   69/09/22   11,420 0   2,367 0   4   6   180,000   45,000   3   90,000   45,000   180,000   69/09/22   11,420 0   2,378 0   3   5   150,000   50,000   6   180,000   69/09/22   11,434 0   2,383 0   3   5   150,000   50,000   6   180,000   60,000   5   55,000   6   180,000   69/14/22   11,434 0   2,383 0   2   4   120,000   60,000   5   150,000   60,000   330,000   69/14/22   11,434 0   2,383 0   2   4   120,000   60,000   5   150,000   75,000   300,000   69/14/22   11,434 0   2,383 0   2   4   120,000   60,000   5   150,000   75,000   300,000   69/14/22   11,434 0   2,383 0   2   4   120,000   60,000   5   150,000   75,000   300,000   69/14/22   11,434 0   2,383 0   2   4   120,000   60,000   5   150,000   75,000   270,000   69/19/22   11,445 0   2,383 0   2   4   120,000   60,000   5   150,000   75,000   270,000   69/23/22   11,445 0   2,383 0   2   4   120,000   60,000   5   150,000   60,000   240,000   69/23/22   11,445 0   2,384 0   2   4   120,000   60,000   5   150,000   60,000   240,000   69/23/22   11,445 0   2,384 0   2   4   120,000   60,000   5   150,000   60,000   240,000   69/23/22   11,445 0   2,344 0   2   4   120,000   60,000   5   150,000   60,000   240,000   69/23/22   11,445 0   2,344 0   2   4   120,000   60,000   5   150,000   60,000   240,000   69/23/22   11,445 0   2,444 0   3   4   120,000   60,000   5   150,000   60,000   240,000   60/23/22   11,445 0   2		11,381.0	2,324.0	2	3	90,000	45,000	4	120,000	60,000	210,000	105,000
08/19/22   11,391.0   2,335.0   2   3   90,000   45,000   4   120,000   60,000   270,000   08/22/22   11,395.0   2,344.0   2   4   120,000   60,000   5   150,000   60,000   270,000   08/24/22   11,399.0   2,344.0   2   4   120,000   60,000   4   120,000   60,000   240,000   08/29/22   11,407.0   2,347.0   2   3   90,000   45,000   5   150,000   50,000   5   150,000   5   150,000   60,200   240,000   60,220   211,407.0   2,352.0   3   5   150,000   5   50,000   5   150,000   5   50,000   5   150,000   60,220   211,411.0   2,357.0   2   4   120,000   60,000   5   150,000   75,000   270,000   290,000   290,000   211,414.0   2,357.0   2   4   120,000   60,000   5   150,000   75,000   270,000   290,000   290,000   211,414.0   2,360.0   2   3   90,000   45,000   7   210,000   60,000   221,000   290,002/22   11,430.0   2,378.0   3   5   150,000   50,000   5   150,000   52,500   390,000   290,000   211,425.0   2,373.0   3   5   150,000   50,000   5   150,000   50,000   300,000   200,000   200,000   211,430.0   2,378.0   3   5   150,000   50,000   5   150,000   50,000   300,000   200,00				1							240,000	80,000
08/22/22   11,395.0   2,344.0   3   4   120,000   40,000   5   150,000   50,000   240,000   08/26/22   11,402.0   2,347.0   2   3   90,000   45,000   3   90,000   45,000   300,000   08/26/22   11,407.0   2,352.0   3   5   150,000   50,000   5   150,000   75,000   270,000   08/31/22   11,411.0   2,367.0   2   4   120,000   60,000   5   150,000   75,000   270,000   09/02/22   11,414.0   2,360.0   2   3   90,000   45,000   3   90,000   45,000   180,000   99/06/22   11,425.0   2,373.0   3   5   150,000   50,000   3   90,000   45,000   180,000   09/06/22   11,425.0   2,373.0   3   5   150,000   50,000   6   180,000   60,000   5   150,000   60,000   5   150,000   6				<b>4</b>			<u> </u>				180,000	90,000
08/24/22   11,490.0   2,344.0   2   4   120,000   60,000   4   120,000   60,000   240,000   08/26/22   11,407.0   2,352.0   3   90,000   45,000   3   90,000   45,000   300,000   08/31/22   11,417.0   2,357.0   2   4   120,000   60,000   5   150,000   75,000   270,00   09/02/22   11,441.0   2,357.0   2   4   120,000   60,000   5   150,000   75,000   270,00   09/02/22   11,440.0   2,367.0   4   6   180,000   45,000   7   210,000   52,500   390,000   45,000   180,000   09/02/22   11,430.0   2,378.0   3   5   150,000   50,000   6   180,000   60,000   5   50,000   50,000   5   50,000   50,000   300,000   09/12/22   11,430.0   2,378.0   3   5   150,000   50,000   5   150,000   50,000   300,000   09/14/22   11,430.0   2,378.0   3   5   150,000   50,000   5   150,000   50,000   300,000   09/14/22   11,430.0   2,383.0   2   4   120,000   60,000   5   150,000   75,000   270,000   09/16/22   11,440.0   2,383.0   2   4   120,000   60,000   5   150,000   75,000   270,000   09/16/22   11,445.0   2,390.0   3   4   120,000   40,000   4   120,000   40,000   240,000   09/23/22   11,444.0   2,390.0   3   4   120,000   60,000   4   120,000   60,000   240,000   09/23/22   11,449.0   2,399.0   2   4   120,000   60,000   4   120,000   60,000   240,000   09/23/22   11,449.0   2,399.0   2   4   120,000   60,000   5   150,000   75,000   270,000   09/26/22   11,469.0   2,411.0   4   7   210,000   52,500   8   240,000   60,000   240,000   240,000   09/26/22   11,469.0   2,411.0   4   7   210,000   50,000   5   150,000   75,000   270,000   10/06/22   11,469.0   2,414.0   3   4   120,000   60,000   5   150,000   75,000   270,000   10/06/22   11,469.0   2,414.0   3   4   120,000   60,000   5   150,000   75,000   240,000   10/06/22   11,469.0   2,414.0   3   4   120,000   60,000   5   150,000   75,000   240,000   10/06/22   11,469.0   2,440.0   3   90,000   45,000   3   90,000   45,000   40,000   240,000   10/06/22   11,469.0   2,440.0   3   90,000   45,000   3   90,000   45,000   10/06/22   11,469.0   2,450.0   3   90,000   45,000   5   15												105,000
08/26/22   11,402.0   2,347.0   2   3   90,000   45,000   3   90,000   45,000   50							<del></del>					90,000 120,000
08/29/22   11,407.0   2,352.0   3   5   150,000   50,000   5   150,000   50,000   300,00   08/31/22   11,411.0   2,357.0   2   4   120,000   60,000   5   150,000   75,000   270,00   09/08/22   11,420.0   2,367.0   4   6   180,000   45,000   7   210,000   52,500   390,000   45,000   11,425.0   2,373.0   3   5   150,000   50,000   6   180,000   60,000   330,00   60,000   330,00   300,000   45,000   300,000   45,000   300,000   45,000   300,00												90,000
08/31/22   11,411,0											300,000	100,000
09/09/222   11,414.0   2,360.0   2   3   90,000   45,000   3   90,000   45,000   390,000   99/06/22   11,420.0   2,367.0   4   6   180,000   45,000   7   210,000   52,500   390,000   69/09/22   11,425.0   2,373.0   3   5   150,000   50,000   6   180,000   50,000   300,000   99/14/22   11,434.0   2,383.0   2   4   120,000   60,000   5   150,000   50,000   300,000   99/14/22   11,434.0   2,383.0   2   4   120,000   60,000   3   90,000   45,000   180,000   09/14/22   11,441.0   2,380.0   3   4   120,000   40,000   4   120,000   40,000   240,				L							270,000	135,000
09/09/22	9/02/22	11,414.0		2				3			180,000	90,000
09/12/22		11,420.0	2,367.0			180,000	45,000	7	210,000		390,000	97,500
09/14/22			, , ,				<del></del>				330,000	110,000
09/16/22			<u> </u>								300,000	100,000
09/19/22   11,441.0   2,390.0   3				<u> </u>							·····	135,000
09/21/22												90,000 80,000
09/23/22							<del></del>				<u> </u>	120,000
09/26/22								L	· ' -		270,000	135,000
10/03/22											210,000	70,000
$ \begin{array}{c ccccccccccccccccccccccccccccccccccc$	9/30/22	11,459.0	2,411.0	4	7	210,000	52,500	8	240,000	60,000	450,000	112,500
$ \begin{array}{c ccccccccccccccccccccccccccccccccccc$							<del></del>	_			210,000	70,000
10/10/22         11,473.0         2,427.0         3         3         90,000         30,000         5         150,000         50,000         240,000           10/12/22         11,477.0         2,430.0         2         4         120,000         60,000         3         90,000         45,000         210,00           10/14/22         11,481.0         2,435.0         2         4         120,000         60,000         5         150,000         75,000         270,00           10/17/22         11,485.0         2,439.0         3         4         120,000         40,000         4         120,000         60,000         240,000           10/19/22         11,488.0         2,443.0         2         3         90,000         45,000         3         90,000         40,000         240,00         10/21/22         11,491.0         2,446.0         2         3         90,000         45,000         3         90,000         45,000         3         90,000         45,000         3         90,000         40,000         4         120,000         60,000         240,000           10/28/22         11,591.0         2,454.0         2         3         90,000         45,000         3         90,000				4					<u> </u>	,	240,000	120,000
10/12/22         11,477.0         2,430.0         2         4         120,000         60,000         3         90,000         45,000         210,00           10/14/22         11,481.0         2,435.0         2         4         120,000         60,000         5         150,000         75,000         270,00           10/17/22         11,485.0         2,443.0         3         4         120,000         40,000         4         120,000         40,000         240,00           10/19/22         11,488.0         2,443.0         2         3         90,000         45,000         3         90,000         60,000         210,00           10/21/22         11,499.0         2,446.0         2         3         90,000         45,000         3         90,000         45,000         180,00           10/28/22         11,495.0         2,454.0         2         3         90,000         45,000         4         120,000         60,000         210,00           10/28/22         11,501.0         2,457.0         2         3         90,000         45,000         3         90,000         45,000         180,00           11/03/122         11,505.0         2,465.0         2         3							<u> </u>					105,000
10/14/22				_								80,000 105,000
10/17/22         11,485.0         2,439.0         3         4         120,000         40,000         4         120,000         40,000         240,00           10/19/22         11,488.0         2,443.0         2         3         90,000         45,000         4         120,000         60,000         210,00           10/21/22         11,491.0         2,446.0         2         3         90,000         45,000         3         90,000         45,000         180,00           10/24/22         11,495.0         2,454.0         2         3         90,000         45,000         4         120,000         40,000         240,00           10/28/22         11,591.0         2,457.0         2         3         90,000         45,000         3         90,000         45,000         210,000           10/28/22         11,505.0         2,462.0         3         4         120,000         40,000         5         150,000         50,000         270,00           10/31/22         11,508.0         2,465.0         2         3         90,000         45,000         3         90,000         45,000         180,00           11/02/22         11,516.0         2,465.0         2         3				1								135,000
$ \begin{array}{c ccccccccccccccccccccccccccccccccccc$											240,000	80,000
$ \begin{array}{c ccccccccccccccccccccccccccccccccccc$			<del></del>	<u> </u>		<del></del>					210,000	105,000
10/24/22         11,495.0         2,450.0         3         4         120,000         40,000         4         120,000         40,000         240,00           10/26/22         11,498.0         2,454.0         2         3         90,000         45,000         4         120,000         60,000         210,00           10/28/22         11,501.0         2,457.0         2         3         90,000         45,000         3         90,000         45,000         180,00           10/31/22         11,505.0         2,462.0         3         4         120,000         40,000         5         150,000         50,000         270,00           11/02/22         11,508.0         2,465.0         2         3         90,000         45,000         3         90,000         45,000         180,00           11/04/22         11,512.0         2,469.0         2         4         120,000         60,000         4         120,000         60,000         240,00           11/07/22         11,516.0         2,474.0         3         4         120,000         60,000         5         150,000         50,000         270,00           11/09/22         11,519.0         2,477.0         2         3	0/21/22						to the second				180,000	90,000
$\begin{array}{c ccccccccccccccccccccccccccccccccccc$					4						240,000	80,000
$ \begin{array}{c ccccccccccccccccccccccccccccccccccc$											210,000	105,000
$ \begin{array}{c ccccccccccccccccccccccccccccccccccc$											180,000	90,000
$ \begin{array}{c ccccccccccccccccccccccccccccccccccc$												90,000
$\begin{array}{c ccccccccccccccccccccccccccccccccccc$								L				90,000
$\begin{array}{c ccccccccccccccccccccccccccccccccccc$				1								120,000 90,000
$ \begin{array}{c ccccccccccccccccccccccccccccccccccc$											180,000	90,000
$\begin{array}{c ccccccccccccccccccccccccccccccccccc$											270,000	135,000
$\begin{array}{c ccccccccccccccccccccccccccccccccccc$	1/14/22	11,527.0				<u> </u>	40,000			40,000	240,000	80,000
11/21/22     11,537.0     2,497.0     3     4     120,000     40,000     4     120,000     40,000     240,000       11/28/22     11,546.0     2,507.0     7     9     270,000     38,571     10     300,000     42,857     570,00       11/30/22     11,549.0     2,510.0     2     3     90,000     45,000     3     90,000     45,000     180,00       12/02/22     11,552.0     2,514.0     2     3     90,000     45,000     4     120,000     60,000     210,00       12/05/22     11,556.0     2,518.0     3     4     120,000     40,000     4     120,000     40,000     240,000						<del></del>	<del></del>				180,000	90,000
11/28/22     11,546.0     2,507.0     7     9     270,000     38,571     10     300,000     42,857     570,00       11/30/22     11,549.0     2,510.0     2     3     90,000     45,000     3     90,000     45,000     180,00       12/02/22     11,552.0     2,514.0     2     3     90,000     45,000     4     120,000     60,000     210,00       12/05/22     11,556.0     2,518.0     3     4     120,000     40,000     4     120,000     40,000     240,00											210,000	105,000
11/30/22     11,549.0     2,510.0     2     3     90,000     45,000     3     90,000     45,000     180,00       12/02/22     11,552.0     2,514.0     2     3     90,000     45,000     4     120,000     60,000     210,00       12/05/22     11,556.0     2,518.0     3     4     120,000     40,000     4     120,000     40,000     240,000											240,000	80,000
12/02/22         11,552.0         2,514.0         2         3         90,000         45,000         4         120,000         60,000         210,00           12/05/22         11,556.0         2,518.0         3         4         120,000         40,000         4         120,000         40,000         240,000							· · · · · · · · · · · · · · · · · · ·					81,429
12/05/22 11,556.0 2,518.0 3 4 120,000 40,000 4 120,000 40,000 240,00						·	<del></del>					90,000
				<u> </u>			<u> </u>					105,000 80,000
4 TZ/07/22   TT.559.0   2.522.0   2   3   90.000! 45.000  4   120.000! 60.000! 210.00		11,559.0	2,518.0	2	3	90,000		4	120,000	60,000		105,000
							1				210,000	105,000

	FOUNT	AIN HIL	.L - P	UMP ST	ATION RU	IN TIME	DATA 8	FLOW CA	LCULAT	IONS - 202	2
	Pump 1	Pump 2		Pump 1	Pump 1	Pump 1	Pump 2	Pump 2	Pump 2		Total
	Meter	Meter		Run Time	Gallons	Average	Run Time	Gallons	Average	Total Gallons	Average
Date	(hours)	(hours)	Days	(hours)	Pumped	Flow GPD	(hours)	Pumped	Flow GPD	Pumped	Flow GPD
12/12/22	11,566.0	2,530.0	3	4	120,000	40,000	4	120,000	40,000	240,000	80,000
12/14/22	11,569.0	2,533.0	2	3	90,000	45,000	3	90,000	45,000	180,000	90,000
12/16/22	11,573.0	2,537.0	2	4	120,000	60,000	4	120,000	60,000	240,000	120,000
12/19/22	11,576.0	2,541.0	3	3	90,000	30,000	4	120,000	40,000	210,000	70,000
12/27/22	11,587.0	2,553.0	8	11	330,000	41,250	12	360,000	45,000	690,000	86,250
12/30/22	11,591.0	2,558.0	3	4	120,000	40,000	5	150,000	50,000	270,000	90,000
01/03/23	11,596.0	2,563.0	4	5	150,000	37,500	5	150,000	37,500	300,000	75,000
Annual Tot	als and Ave	rage Flow	369	546	16,380,000	44,390	604	18,120,000	49,106	34,500,000	93,496



, ...

## **2022 SEWER SYSTEM QUESTIONNAIRE**

Municip	ality Name:	<u>Freemansb</u>	<u>urg Borough</u>	<u></u>	<b>Date:</b>	February 9, 2023	
Current	Allocation:	190,800	GPD	*			
			applicable,	please write	e N/A. Do n	ot leave blank!	
A. <u>S</u>	SEWER SYSTE	M DETAILS					
1	. Connected	Hydraulic Loadin	g (Flow): * (GI	PD or MGD)			
	Current 2022 0.152*	2023 0.154	<u>Proje</u> <u>2024</u> <b>0.156</b>	ected Flow 2025 0.158	<u>2026</u> <b>0.160</b>	2027 0.162	
* (Refe	r to Bulk Sewer l	Billings)				· •	
	Į.	based on five connection	<u>.</u>		and a 10,000 gpd f	inture development (assume	1)
		ent Dwelling Unit (F			iy		
2		Organic Loading (		G/L or LBS/DAY)			
	<u>Current</u> 2022 493 (2) Based 6	2023 494 on 0.17 pounds per	2024 <b>495</b>	cted BOD5 2025 496	<u>2026</u> <b>497</b>	<u>2027</u> <b>498</b>	
3	. Connected	Population: *					
3	<u>Current</u> 2022 2,900	2023 2,905 on 2.6 persons per c	2024 <b>2,910</b>	cted Population 2025 2,916	2026 2,921	2027 2,926	

4.	Total Length of System: *38,949Feet		
5.	Range of Pipe Sizes: *		
	Smallest: 6 Inches  Largest: 8 Inches *	* If estimated, please note.	
6.	Total Number of Manholes: *233		
7.	Construction Material:		
	Pipes: VCP, CIP, PVC  Manholes: Precast concrete, brick		
8.	Combined Sewers:		
	Location: n/a (none known of) Percent of Total System: Unknown		
9.	Major Interceptors:		
<u>Na</u>	Length Pipe  Name (Feet) Diameter (Inches)	Design           Pop. Served         EDUs         Flow (mgd)	

There are two major sewer trunk lines running through the Borough that are owned by the City of Bethlehem. The first one, the N.E. trunk line (Nancy Run Interceptor) runs through the Borough of Freemansburg from the northern limits of the Borough at the municipal boundary with the Township of Bethlehem, to the inverted siphon crossing the Lehigh River. The second line, located within Washington Street, is known as the Washington Street sanitary sewer line and runs from the old pump station located on Pembrooke Road, northwest of Cambria Street intersection, down Washington Street to MH #14 in the NE trunk line.

## 10. Five Year Projections: Major Interceptors \*

Name/Seg	<u>ement</u>	Limiting Section Capacity (GPD)	<u>Current</u> 2022	<u>2023</u>	Projected Pe	eak Flows (GPD 2025	<u>2026</u>	<u>2027</u>	
The Boro	The Borough has recently been made aware of a possible 1,000,000 square foot warehouse to be located at 1600 Freemansburg								
Avenue ir	Avenue in the Borough. A projected sewer flow has not been provided to date to the Borough. In addition, a 24 unit apartment								
complex of	on Cambria	Street is also near c	ompletion. T	<u>Γhe Borough an</u>	ticipates reque	sting additional	l allocation fro	m the City.	
					<del>-</del>				
11.	Mitigating  If the project a	supporting documents  g Measures:  ected flow exceeds and on-going effort	the limiting s	he potential ov	erload for each	instance. Esti	mate the prob	able	
	success of these mitigating measures in eliminating the potential overload condition. Use additional sheets if necessary.  N/A								
								<del></del> 	

### B. **PUMPING STATIONS**

### 1. Description:

2, 2000	**************************************				Force?	Main	
		Capacity (	(GPD)	Metered *	Length	Diameter	Estimated
Name/Number	<u>Location</u>	<b>Existing</b>	<u>Ultimate</u>	(Yes/No)	(Feet)	(Inches)	<u>Population</u>
			122 000	2.7	1.000	(" DID	1.076
Maiden Lane	Maiden Lane	432,000	432,000	No	1,320	6" DIP	1,076
The Maiden Lar	ne Pump Station was upg	raded in 2018. Upgra	ades included t	wo (2) new sub	mersible pun	ps operating	on VFD's, a
3-Phase controller a	nd a sewage grinder (Mu	ıffin Monster) inside	of the wet wel	1 for improved	effluent disch	arge to the pla	<u>ınt. İn</u>
addition, the pumps now operate off of a pressure transducer and are controlled through a VFD via graphical user interface control							
panel. The pump station is observed on a regular basis by the Borough and is on a SCADA system. Refer to Pump Station							
Maintenance record	s in the Attachments						

<sup>\*</sup> Attach meter record summaries. Note plans for future pumping station expansion.

### 2. Five-Year Projections: Pumping Stations \*

<u>Name</u>	Capacity (GPD)	<u>Current</u> <u>2022</u>	<u>2023</u>	Projected Pe 2024	<u>ak Flows (GPE</u> <u>2025</u>	<u>2026</u>	2027
Maiden Lane	432,000	358,000	358,500	359,000	359,500	360,000	360,500
		****					

3.	Mitigating Mea	asures				
	proposed and o	n-going efforts to	correct the potent	ial overload for e	t any time during the five each instance. Estimate the on. Use additional sheets it	e probable success
	N/A					
MET	<u> FER_PITS</u> *					71 ( 1
Nan	ne/Number	Location	Size/Type **	Sensor ***	Connected <u>Population (est.)</u>	Flows (gpd <u>Peak/Avera</u>
None	e					

\* Attach supporting data.

<sup>16-1124.37</sup>\_2022Chpt94\_Questionnaire.doc

## D. OPERATION AND MAINTENANCE

	Describe Routine Operation and Maintenance Procedures:				
Sewer System:	Clean and inspect a percentage of manholes and sewer lines yearly.				
***************************************					
Pump Stations:	Refer to the attached Annual Report of O&M for the Maiden Lane Pump Station				
Meter Pits:	None				
Known Problem	Areas:				
Location					
Location Note: Ther	Nature of Problem * Corrective Measures Taken				
Location Note: Ther	Nature of Problem * Corrective Measures Taken  e was previously a manhole surcharging problem within the Borough located on the City's NE Trunk				
Location Note: Ther Line involve interim measures to	Nature of Problem * Corrective Measures Taken  re was previously a manhole surcharging problem within the Borough located on the City's NE Truniving MH's #413-423 which condition was previously reported to DEP. The City implemented to address the problem and is proceeding with a Long Term Control Plan. No surcharging occurred				
Location Note: Ther Line involv interim measures t in 2021. Pursuant	Nature of Problem * Corrective Measures Taken  The was previously a manhole surcharging problem within the Borough located on the City's NE Truniving MH's #413-423 which condition was previously reported to DEP. The City implemented to address the problem and is proceeding with a Long Term Control Plan. No surcharging occurred to an Agreement between the Borough and the City of Bethlehem, the Borough implemented a Plan				
Location Note: Ther Line involv interim measures t in 2021. Pursuant to install sewer back	Nature of Problem * Corrective Measures Taken  e was previously a manhole surcharging problem within the Borough located on the City's NE Trunk  ving MH's #413-423 which condition was previously reported to DEP. The City implemented				

E.	SANITARY SI	EWER EXTENSION	ONS (2022 ONL)	<u>Y)</u> *				
Name	'Area Served	Sewer <u>Size</u>	Extension Length	PADEP Code No.	Equivalent I Connected	Owelling Units <u>Total Planned</u>		(gpd) ** ent/Design
None								
	·							
* Atta	ach plan of sanitar	y sewer system deta	iling additions ma	nde this year.				
** 1 E	quivalent Dwellin	ng Unit (EDU) =	137 Gallons I	Per Day				
	(If there is a diffe	erence between this	EDU calculation a	and that on Page	1, Section A. 1.,	please explain the	differenc	e.)
F.	PROPOSED D	EVELOPMENTS (	Planning Modul	<u>es)</u> *				
Name/	'Area Served	PADEP <u>Curr</u> <u>Code No.</u> <u>202</u>	<del></del>	Proposed E	quivalent Dwell 2025	ing <u>Units</u> 2026	<u>2027</u>	<u>Flow</u> ** ( <u>GPD)</u>
The B	orough has been n	nade aware of a pote	ntial warehouse/i	ndustrial building	g to be installed	at 1600 Freemansb	urg Aven	ue. No
forma	Land Developme	ent or Planning Mod	ule submission ha	s been made to the	he Borough and	the projected sewer	flow has	not been
<u>submi</u>	tted by the develor	per. There is also a	new 24 unit housi	ng complex loca	ted on Cambria	Street anticipated to	be on-li	ne in 2023.
	* Attach plan of sanitary sewer system detailing proposed developments.  ** 1 Equivalent Dwelling Unit (EDU) =137 Gallons Per Day  (If there is a difference between this EDU calculation and that on Page 1, Section A. 1., please explain the difference.)							

## G. <u>CERTIFICATION</u>

Prepared By:		Approved By	(Municipal Contact):
Signature:	gutto MS lo	Signature:	On Pag
Name:	Justin M. Coyle	Name:	Jonathan Itterly
Title:	Borough Engineer	Title:	Borough Manager
Company:	Carroll Engineering Corp.	Municipality:	Borough of Freemansburg
Address:	949 Easton Road	Address:	600 Monroe Street
	Warrington, PA		Freemansburg, PA 18017
Phone No.:	215-343-5700 ext. 317	Phone No.:	610-866-2220
E-mail:	jcoyle@carrollengineering.com	E-mail:	$\underline{manager@boroughoffreemansburg.org}$
Date:	Feb. 13,2023	Date:	

## **Industrial User Information Form**

## Municipality: Freemansburg Borough

<u>Industrial User</u>	<u>Address</u>	<u>Type of</u> <u>Manufacturing</u>	Flow (GPD)
None			
·			
			-

10 East Church Street Bethlehem, PA 18018-6025

Message Center

Your 2020 annual water quality report is now available! Please go to https://www.bethlehem-pa.gov/CityOfBethlehem/ media/WSRMedia/CCR%20Reports/ consumerConfidence2020.pdf to view the report to learn more about your drinking water. This report contains important information about the source and quality of your drinking water. For translation of the water quality report or to speak with someone about the report please call (610) 865-7000. If you would like a copy of the report mailed to your home, please call (610) 865-7000.


Email us at custserv@bethlehem-pa.gov

Visit us on the web at www.bethlehem-pa.gov

During regular business hours call 610-865-7070

Emergencies... Available 24 hours call 610-865-7077

Water Consumption



Customer Name

Service Address

BOROUGH OF FREEMANSBURG

QUARTERLY BULK SEWER BILLING

Billing Date

Due Date

March 25, 2022

036579-00

Total Amount Due

Account Number

\$ 31,668.58

**Account Summary** 

Prior Balance

Payments THANK YOU!

Balance forward as of March 25, 2022

Total Bulk Sewer Freemansburg Charges

\$ 34,186,94 - 34,186.94

> 0.00 \$

Page 1 of 2

**Current Charges** 

Consumption Charge 13,311.72000 TG X \$ 2.37900 per TG 31,668.58

Somer

**Total Current Charges** 

\$ 31,668.58

**Total Amount Due** 

\$ 31.668.58

To avoid penalty, please pay Total Amount Due by April 14, 2022. A fee of \$20.00 will be charged for all returned checks.

**RECEIVED** JAN 25 2023 CARROLL ENGINEERING CORP CEC #16-1124.052

Meter Readings - Dec 17 to Mar 18

Acct #: 036579-00

Service

Previous Read

Present Read

Usage

Units

**Bulk Sewer Freemansburg** 

81045000 Actual

94356000 Actual

13311.7

Thousand Gallons

Bring the entire bill when paying in person. See reverse for information about your bill

Detach at fold and return bottom portion when mailing your payment in the supplied envelope.

Water, Sewer & Miscellaneous Services

Service Address

Account Number

10 East Church Street \* Bethlehem, PA 18018-6025

QUARTERLY BULK SEWER BILLING

036579-00

Due Date

04/14/22

Total Amount Due

\$ 31,668.58

Please allow 5 days for mailing

Amount Enclosed



Make check Payable to: City of Bethlehem

Mail to address on back of stub



036579 00 0003166858

\*\*AUTO\*\*SCH 5-DIGIT 18017 C 7 P 2 2316 1 AV 0.423

BOROUGH OF FREEMANSBURG 000 600 MONROE ST FREEMANSBURG PA 18017-7280



10 East Church Street Bethlehem, PA 18018-6025

Message Center

Your 2021 annual water quality report is now available! To view the report, please go to https://www.bethlehem-pa.gov/CityOfBethlehem/ media/WSRMedia/CCR%20Reports/ consumerConfidence2021.PDF. This report contains important information about the source and quality of your drinking water. For translation of the water quality report, to speak with someone about the report, or if you would like a copy of the report mailed to your home, please call (610) 865-7000.


Email us at custserv@bethlehem-pa.gov

Visit us on the web at www.bethlehem-pa.gov

During regular business hours call 610-865-7070

Emergencies... Available 24 hours call 610-865-7077

Water Consumption



Customer Name

#### BOROUGH OF FREEMANSBURG

Service Address

#### QUARTERLY BULK SEWER BILLING

Billing Date

June 24, 2022

Due Date

July 14, 2022

Account Number

036579-00

**Total Amount Due** \$ 33,777.64

**Account Summary** 

Page 1 of 2 \$ 31,668.58

Prior Balance

Payments THANK YOU!

-31.668.58

Balance forward as of June 24, 2022

0.00

**Current Charges** 

Consumption Charge 14,198.25000 TG X \$ 2.37900 per TG


Total Bulk Sewer Freemansburg Charges

33,777.64

Total Current Charges

\$ 33,777.64

**Total Amount Due** 



To avoid penalty, please pay Total Amount Due by July 14, 2022. A fee of \$20.00 will be charged for all returned checks.

**RECEIVED** JAN 25 2023 CARROLL ENGINEERING CORP CEC #16-1124.052

Meter Readings - Mar 18 to Jun 17

Previous Read

Acct #: 036579-00

Present Read

Usage

Units

**Bulk Sewer Freemansburg** 

94356000 Actual

108554000 Actual

14198,3

Thousand Gallons

Bring the entire bill when paying in person. See reverse for information about your bill

Detach at fold and return bottom portion when mailing your payment in the supplied envelope:

Water, Sewer & Miscellaneous Services

Service

10 East Church Street \* Bethlehem, PA 18018-6025

036579 00 0003377764

Service Address

Account Number

**QUARTERLY BULK SEWER BILLING** 

Due Date

036579-00

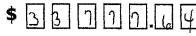
Total Amount Due

07/14/22

\$ 33,777.64

Please allow 5 days for mailing

Amount Enclosed



Make check Payable to: City of Bethlehem

Mail to address on back of stub



BOROUGH OF FREEMANSBURG 000 600 MONROE ST FREEMANSBURG PA 18017-7280

\*\*AUTO\*\*SCH 5-DIGIT 18017 C 7 P 2 2321 1 AV 0 423

190000042187

21-1



10 East Church Street Bethiehem, PA 18018-6025

Message Center

Your 2021 annual water quality report is now available! To view the report, please go to https://www.bethlehem-pa.gov/CityOfBethlehem/ media/WSRMedia/CCR%20Reports/ consumerConfidence2021.PDF. This report contains important information about the source and quality of your drinking water. For translation of the water quality report, to speak with someone about the report, or if you would like a copy of the report mailed to your home, please call (610) 865-7000.

Email us at custserv@bethlehem-pa.gov

Visit us on the web at www.bethlehem-pa.gov

During regular business hours call 610-865-7070

Emergencies... Available 24 hours call 610-865-7077

**Water Consumption** Q4°21 Q1°22 Q2°22 Q3 '22 PREVIOUS PERIOD CURRENT PERIOD Customer Name

#### BOROUGH OF FREEMANSBURG

Service Address

### QUARTERLY BULK SEWER BILLING

Billing Date

September 23, 2022

036579-00

Due Date

Total Amount Due

Account Number

October 13, 2022

\$ 34.335.58

**Account Summary** 

\$ 33,777.64

Prior Balance Payments THANK YOU!

- 33,777,64

Balance forward as of September 23, 2022

0.00

Page 1 of 2

Current Charges

Consumption Charge 14,432.78000 TG X \$ 2.37900 per TG

Total Bulk Sewer Freemansburg Charges

**Total Current Charges** 

\$ 34,335.58

**Total Amount Due** 

To avoid penalty, please pay Total Amount Due by October 13, 2022. A fee of \$20.00 will be charged for all returned checks.

RECEIVED JAN 25 2023 CARROLL ENGINEERING CORP CEC #16-1124.052

Meter Readings - Jun 17 to Sep 16

Acct #: 036579-00

**Previous Read** 

**Present Read** 

Usage

Units

**Bulk Sewer Freemansburg** 

108554000 Actual

122986000 Actual

14432.8 Thousand Gallons

Bring the entire bill when paying in person. See reverse for information about your bill

Detach at fold and return bottom portion when mailing your payment in the supplied envelope.

10 East Church Street \* Bethlehem, PA 18018-6025

Water, Sewer & Miscellaneous Services

Service Address

Account Number

QUARTERLY BULK SEWER BILLING

036579-00

Due Date

Total Amount Due

10/13/22

\$ 34,335.58

Please allow 5 days for mailing

Amount Enclosed

Make check Payable to: City of Bethlehem

Mail to address on back of stub



036579 00 0003433558

\*\*AUTO\*\*SCH 5-DIGIT 18017 C 7 P 2 2321 1 AV 0.452

«ՄայրգՄյիլիկորմիկինվինորՄիկրդինկինոՄիայիրՈնվիվըն

600 MONROE ST



BOROUGH OF FREEMANSBURG 000 FREEMANSBURG PA 18017-7280





City of Bethlehem Water, Sewer and Miscellaneous Services 10 East Church Street Bethlehem, PA 18018-6025

#### Message Center

Your 2021 annual water quality report is now available! To view the report, please go to https://www.bethlehem-pa.gov/CityOfBethlehem/ media/WSRMedia/CCR%20Reports/ consumerConfidence2021.PDF. This report contains important information about the source and quality of your drinking water. For translation of the water quality report, to speak with someone about the report, or if you would like a copy of the report mailed to your home, please call (610) 865-7000.


Email us at custserv@bethlehem-pa.gov

Visit us on the web at www.bethlehem-pa.gov

During regular business hours call 610-865-7070

Emergencies... Available 24 hours call 610-865-7077

**Water Consumption** 



Customer Name

#### BOROUGH OF FREEMANSBURG

Service Address

#### **QUARTERLY BULK SEWER BILLING**

Billing Date

December 23, 2022

Due Date

Account Number 036579-00

January 12, 2023

Total Amount Due \$ 32,123.38

**Account Summary** 

Page 1 of 2

Prior Balance

\$ 34,335,58

Payments THANK YOU!

-34,335.58

Balance forward as of December 23, 2022

0.00

**Current Charges** 

Consumption Charge 13,502.89000 TG X \$ 2.37900 per TG

Total Bulk Sewer Freemansburg Charges

32,123,38

**Total Current Charges** 

\$ 32,123.38

**Total Amount Due** 

\$ 32,123.38

To avoid penalty, please pay Total Amount Due by January 12, 2023. A fee of \$20.00 will be charged for all returned checks.

RECEIVED JAN 25 2023 **CARROLL ENGINEERING CORP** CEC #16-1124.052

Meter Readings - Sep 16 to Dec 16

Acct #: 036579-00

Service

Previous Read

Present Read

Usage

Units

Bulk Sewer Freemansburg

122986000 Actual

136488000 Actual

13502.9

Thousand Gallons

Bring the entire bill when paying in person. See reverse for information about your bill

Detach at fold and return bottom portion when mailing your payment in the supplied envelope.



Water, Sewer &

Miscellaneous Services

Service Address

Account Number

10 East Church Street \* Bethlehem, PA 18018-6025

QUARTERLY BULK SEWER BILLING

Due Date

036579-00

Total Amount Due

01/12/23

\$ 32,123.38

Please allow 5 days for mailing

Amount Enclosed

Make check Payable to: City of Bethlehem

Mail to address on back of stub



036579 00 0003212338

Sec=2171

BOROUGH OF FREEMANSBURG 000 600 MONROE ST FREEMANSBURG PA 18017-7280



# Borough of Freemansburg

600 Monroe Street, Freemansburg PA. 18017 Phone: (610)866-2220 Fax: (610)868-2402

### **PUMPS**

RECEIVED FEB 02 2023 CARROLL ENGINEERING CORP CEC #16-1124.052

Pumps	Total Run Time	vveekiy kuri iirile	Daily Run Time
#1	1041.85	20.04	2.86
#2	960.12	18.46	2.64
Totals	2001.97	38.5	5.5

Pumps Details	Serial #	
#1	C1867613	4819.29
#2	C1867615	4613.24
#3 **	Spare	0

## **GENERATOR**

Hour Meter as of 12/31/2022: 607.3 Hrs.

Hours in Use: 16.5 hrs. (Testing and Emergency Use)

Hours in Use since last Service: 25.3 Hrs. Serviced on 07/21/2021 (582.0 Hrs. at time of service)

Preventative Maintenance and Repairs: Generator Testing Every Monday for 30 min. Coolant and Oil checked weekly.

## **ALARMS**

Total of 4

Type: Power Failure – Level 4

## **SEWER LINE MAINTENANCE**

2,166 linear feet of sewer line was cleaned/flushed and inspected.



## Freemansburg Borough Pump Station Log

Date	Time	Desc	ription of work / Problems enc	ountered ? Personnel on site.
1[3]	त्र <del>व ४:व।</del>	1=377244	a=3(653, 1 a.	Chenerottor Test JRKR
1,10	9:39	1= 3797.17	a=3670,73	Generator Test JR/AM
Iliy	8:18	j= 3807,95	2:3680.03	Clean debris JR AM KR
1/31	8:13	1= 3828.49	2=3698.10	Chenerator Test JR/Am/KR
128	9:16	1= 3848.13	a= 3715.37	Generator Test JRIAM
<u> </u>	8:12	1=3870.14	a= 3734.56	Generator Test MAMICR
<u> </u>	7:53	1=3879.06	3=3142,60	Generator Test JR Am
alu_	3:10	1= 3889,47	a= 315a.07	Clean Debris JR/AM/KR
<u> Will</u>	8:03	1= 3898.35	2= 3759,77	Generator Test JR Am
≥/i8_	7:59	1= 3909,85	J: 3769,55	Clean Debris JKJAMKR
2123 223	8:10	୍ର 3ମ୍ବର୍ଷ ଦୃକ୍	a= 3780.34	Grenerator Test JR
	11:08	1=3930.92	2=3787.96	RECEIVED General Inspection KR
20138	₹:03	1= 3939.68	2=3195.41	FEB 02 2023 Generator Test JK AM
34	8:17	= 3950.98	2=3404.85	CARROLL ENGINEERING CORP Clean debris JR AM KR
3/7	8:19	1= 3959,99	a=3812.42	CEC#16-1124.052 Generator Test JR/Am
3/14	\$157	1= 3981.08	2= 3830.23	Generator test JR Am
3/18	8:04	1= 3992.13	2 = 3839,70	Clean Debris JRKR
3121	8:01	1= 4001.18	2=3847.87	Generator Test JR
3/35	7:43	1= 4012.11	<b>এ</b> =	Clean Depn's JR/KR
3/36	5:1D	\= 4033. GT	3=3868.92	Generator Test JR
uli	8:06	1=4032.43	2=397693	Clean Debris JRKR
4/4	8:19	1=4040.92	2= 3884.73	Generator Test JR
<u>4/8</u>	<u> </u>	1= 4056.81	2= 3896.41	Clean Debris JKKK
<u> 4//1</u>	8715	1= 4064.17	2=3904.46	Generator Test JK/DD
4/18	8;29	1= 4082.46	9=399192	Generator Test JR/DD
40r	722 730	1= 4094.71	2 = 3932,21	Remove Debris KRCS, DD
4/25	8:10	1= 4102,77	<i>a = 3</i> 939, 55	Chenerator Test JR PD
4/50	1 8:12	1= 4112.94	2= 3949,18	Remove Debris JKKR
5/6	7:57	1= 4131.54	Z= 3967.07 a= 3976.90	Kemove Debris JR/KR
519	8:15	j= 4142.09	a= 3976.90	Generator Test JR
511	3 7:30	1=4152.85	2= 3987.01	Remove Debris

# Freemansburg Borough Pump Station Log

	<u>Time</u>	<b>Description of</b>	work / Problems encountered	Personnel on site
alla	7:36	1=4161.54	2=3994.85	Generator Test JR
5/20	7,35	<u>1= 4172.73</u>	Z = 4004, 80	Remove Debris JR, KR.
<u>5493                                    </u>	8:18	1=4181.05	a= 4013, 51	Generator Test UK
5/27	7:30	1=4/92.86	2= 4023,23	Remove Debis KRUR
5/31	7:40	1= 4204.57	a= 4033, 87	Generator Test IR.
10/3	7:35	1=4212.03	2= 4041.32	Bemore Debris JRKR
6/10	7:35	1=4233.75	7=4060.00	Remove Debits JR/KR
*//Jrc		1=4236,42	2= 4062.57	Alarm Level 4 = Power Failure C. K
10/13_	8:03	1= 4242.38	2=4067.48	Generator Test JR
* who	11:40	1= 4251.00	2-4076.08	Alarm Level 4= Power Failure DRCS
4	7:44	1= 4253.09	2= 4078.09	Removed Debris JRKR
* 6/17 =	Lorge	Mass of Unknown M	Interial Removed	From Bar Screen
် သို့ဝ	8:04	4= 4261.30 /	2=4086,28	Cremerator test JR
6/24	9:44	(=4272.0)	2=4096,90	Remove Debris JRKR
		leaned All Floats	and Transche	
روار	7:30	1= 4280. IST	2= 4105.32	Remove Debris JRKR
7/1		1=4290:17	Z=4116.01	K.R.
MIL	7:45	1= 4317.83	2=4142.92	Generator Test JR
7/15	7:41	1= 4329.32	2=415,2,94	Remove Debris JR/KR
118	7:47	<u>\= 4338.80</u>	2= 4160.99	Generator Test JR
* 1/18	9:32	1= 4341.13	2= 4162.90	Alarm Level 4= Power Failure JR
7/22	7:39	1= 4351.52	2=4171.73	Remove Debris JR/KR
7/29	7,44	1= 4373.13	2=4190.93	" " (5/KR
(13-	8:16	1: 4384.73	<u> </u>	Generator Test JR
8/5	7:29	[=439Z4 <i>0</i>	2 = 42/0.18	Remove Debris
\$\\\\\\\\\\\\\\\\\\\\\\\\\\\\\\\\\\\\\	7:38	1= 4400.58	<u> </u>	Generator Test JR
8/5	7:32	1=44 10.96	2 = 4230.24	Kemove Debris
8/19		<u> </u>	2=4248 99	
8/36	7:31	1: 4451.73	a: 4205,15	Remove Debris
829	<u>8:04</u> 7:32	1= 4461, 26 1= 4473.04	ঐঃ ৭২7 <sub>6</sub> ,53 ৯: ৭২১7, ৯3	Generator Test JR
9/2	1:05	1: 11/0:04	3- A301, 3)	Remove Debris KIKR



## Freemansburg Borough Pump Station Log

Date	Time	Description of work / Proble	ms encountered / Personnel	on site
94	7:33	1=4495.74	2 = 4306, 95	Remove Debris JR, KR
્યાંપ્ર	8:08	1=4506.29	2= 4316.32	Generator Test JR
9-16	7:45	1= 45 18 : 64	2= 4326.34	Cleard Bar Screen KR.
4 A	8:33	1= 4527.51	a = 4333,95	Generator test JR
9/33	1:32	1=4538.36	a= 4344.72	Remove Debris JRKR
व्यक्ष	7:56	1=4647.64	2= 4353,80	Generator Test 18
9/30	7:54	1= 4559.77	2= 4365.44	Remove Debris JR/KR
10/7	7:41	1* 4583 09	2: 4388.81	Kemove Debas JR/KR
10/14	<u> </u>	1= 4604.97	2= 4411, 35	Remove Debris JK/KR
10117	7:43	1= 4618.34	D=4419-81	Generator Test JR
10/01	7:38	1= 4623.08	ə= 44 <u>ə</u> ४,43	Remove Debris JB
10/04	8:16	1= 4631, 35	a= 4436, a7	Generator Test JA
0/28	1:50	1=4641.28	2: 4446.10	Remove Debris JR/KR
031	8:14	1=4449.70	2:4453.85	Generator Test JR
11/4	7:46	1=4660.00	2=4464.68	K.R.
415	8:00	1=4608.43	2=4471.66	Generator Test JR
<u> 17 //1</u>	8:58	1=4679.18	2=4481.33	Verbatim Was NOT
11/14	\$:13	)= 4688°O0	2=4489.39	Gentest IK ARMED KR.
11/18	7:45	1=4699.13	2= 4499.74	Demove Pebris JR / K.R.
Mai	<u> </u>	1= 4706,80	3-4507,03	Generator tast 1R
25/16		1= 4717.08	2=4517.21	Cleaned Bar Screen KK.
11/38	8=26	1:4786,12	2:4525.35	Generator test JR
<u>2'De</u>		1=4737.01	2 = 4535, 29	Crom Bar Streen, Flood KR
12/5	४१०७	1: 4795.37	2=4543,49	Chenerator Test DB
Wa		[=4756.31	2= 4554.42	CREATER TRUTH )R/ K.R.
13/13	<u> </u>	1=4764,30	<u> 2=4562,82</u>	Generator test JR/PE
16 L)a	7:40	<u>1 = 4775,31</u>	2= <i>4573 5</i> 7	Clean debris JR KR
13/19	5:33 ℃ 7:37	1= 4784,71	9:4289.6	Generator test JR PE
		1= 4793.55	2=4589.67	Remove Debris KRUBIT
	·c. 7:42	7 = 48 19.29	2=4573.24	
1/3	8:12	1=4835.75	J=4638.04	Generator test JR/PE

Éicemansburg Pump Station Alarm Situations
Date: // June Time: 0720 Personnel on site Chuck, Kelly Weather conditions Mostly. Sunny
Alarm code Level 1 2 3 4 = Power Failure
Note relevant information gen. times, pump times, other,
Initial evaluation /observations
Generator OFF
Actions taken/contacts made (note times)  No Actions Necessary - All Systems
Normal
Re-set system @ $O809$ (A.M.) P.M.
Gen. hour meter <u>598.9</u> North Pump <u>4236.42</u> South Pump <u>4062.57</u>

Freemansburg Pump Station Alarm Situations
Personnel on site JR C5 Weather conditions Cloudy 70's
Alarm code Level 1 2 3 (4) = Power Failure
Note relevant information gen. times, pump times, other,
Initial evaluation /observations  Generator Running
Actions taken/contacts made (note times) Disarmed alarm, waited for generator to shut down
Re-set system <u>@ 11349</u> A.M. P.M.
Gen. hour meter 549.1 North Pump 4351.00 South Pump 4076.08

Freemansburg Partie Station Alarm Stations
Date: 7/18 Time: Q:38  Personnel on site JK
Weather conditions Boxin
Alarm code Level 1 2 3 4 = Power Failure
Note relevant information gen. times, pump times, other,
Initial evaluation /observations <u>Generator OFF</u>
Actions taken/contacts made (note times) No actions needed, all systems
Re-set system @ 9:36 A.M. P.M.)
Gen. hour meter 600. 4 North Pump 4341.13 South Pump 4160. 90

Freeminsburg Pump Station Alarm Sit	Hat ican-commenced by
Date: 10 U Time: 10:05 pm  Personnel on site 10:05 pm  Weather conditions Clear 60's	
Alarm code Level 1 2 3 4	
Note relevant information gen. times, pump times, other.	
Initial evaluation /observations Chenerator off, normal	all systems
Actions taken/contacts made (note times) reset alarm	
Re-set system @ 10°.07 A.M. (P.	M

Gen. hour meter 1003. 2 North Pump 4562.26 South Pump 4387.98

Date: 13 22 Time: 8:23 Weather Cloudy 20'S
Initials JRIKR
N= ON (Jen Hrs. 3777, 44 Pump used to remove debris N S (N/A)
S= OH Gen Hrs. 3653-13 Grease light 1 2 3 4 5 Heavy
Hosed walls Yes No Comments
Cleaned floats ON OFF LL Comments 40
Fuel 10010 104010 Water meter 912 Generator hrs. 5908.1 Atter Test=5912.0
Emptied debris basket Yes No Comments $N \mid P$
Other: Chemerotor Test: Start = 8:39 Normal =8:39 off=8:55
Chemerator Fluids -OK Removed a bags of Nebris
Alarm=OK Cleaned metal screen
Re-set @ 8-55
Date: 1/10/22 Time: 4:40 Weather Sunny 30°'s
Initials JR AM
N= Gen Hrs. 3797, 30 Pump used to remove debris N S N/A
S= NGEN Hrs. 3(070.73 Grease light 1 2 3 4 5 Heavy
Hosed walls Yes (No) Comments
Cleaned floats ON OFF LL Comments 140
$\sigma^{-2}$
Fuel (1) 10, (141) Water meter 112 Generator hrs. 5912 PATE TEST = 3911.1
Fuel (5) 13 (:41) Water meter 912 Generator hrs. 5912 PFHC Test = 5917.1  Emptied debris basket Yes No Comments NA
· · · · · · · · · · · · · · · · · · ·
Emptied debris basket Yes No Comments WA
Emptied debris basket Yes No Comments NA Other: Generator Test: Start=9:46 Normal=9:56 off=10:12
emptied debris basket Yes No Comments NA  Other: Chenerator Icst: Start=9:46 Normal=9:56 off=10:10  Chenerator Fluids=0k Removed 3 bags of debris
Emptied debris basket Yes No Comments NA  Other: Generator Icst: Start=9:46 Normal=9:56 off=10:10  Chenerator Fluids=ok Removed 3 bags of debris  Alarm= Ok cleaned metal screen
Emptied debris basket Yes No Comments NA  Other: Generator Icst: Start=9:46 Normal=9:56 off=10:10  Chenerator Fluids=ok Removed 3 bags of debris  Alarm= Ok cleaned metal screen
Emptied debris basket Yes No Comments NA  Other: Generator Test: Start=9:46 Normal=9:56 AH=10:13  Chenerator Fluids=0k Removed 3 bags of debris  Alarm= Ok cleaned metal screen  Re-set@ 10:13
Emptied debris basket Yes No Comments NA  Other: Generator Test: Start=9:46 Normal=9:56 off=10:13  Chenerator Fluids=0k Removed 3 bags of debris  Alarm= Ok cleaned metal screen  Re-set@ 10:13  Date: 1/21/22 Time: 8:14 Weather Cloudy 12
Emptied debris basket Yes No Comments NA  Other: Generator Test: Start = 9:56 At = 10:13  Chenerator Fluids = OK Removed 3 bags of debris  Alarm = OK cleaned metal screen  Re-set@ 10:13  Date: 1/21/22 Time: 8:14 Weather Cloudy 12  Initials DR Am KR
Emptied debris basket Yes No Comments NA  Other: Generator Test: Start = 9:46 Normal = 9:56 At = 10:13  Chenerator Fluids = OK Removed 3 bags of debris  Alarm = OK cleaned metal screen  Re-set@ 10:13  Date: 1/21/22 Time: 8:14 Weather Cloudy 12  Initials JR Am KR  N= OK Hrs. 3828, 169 Pump used to remove debris N S N/A
Emptied debris basket Yes No Comments NA  Other: Generator Test: Start = 9:46 Normal = 9:56 off = 10:13  Chenerator Fluids = OK Removed 3 bags of debris  Alarm = OK cleaned metal screen  Re-set@ 10:13  Date: 1/31/32 Time: 8:14 Weather Cloudy 12  Initials JR Arm KR  N=04 Creen  N=04 Pump used to remove debris N S N/A  S=04 Gen Hrs. 3628, 10 Grease light 1 2 3 4 5 Heavy
Emptied debris basket Yes No Comments NA  Other: Generator Test: Start = 9:46 Hormal = 9:56 Aff = 10:13  Chenerator Fluids = Ok Removed 3 bags of debris  Alarm = Ok Cleaned metal screen  Re-set@ 10:13  Date: 1/21/22 Time: 8:14 Weather Cloudy 12  Initials JR Am KR  N=0 Cen. Hrs. 3828 & Pump used to remove debris N S N/A  S=046en Hrs. 3608 fo Grease light 1 2 3 4 5 Heavy  Hosed walls Yes No Comments
Emptied debris basket Yes No Comments NA  Other: Generator Test: Start = 9:46 Normal = 9:56 Aff = 10:13  Chenerator Fluids = OK Removed 3 bags of debris  Alarm = OK Cleaned metal screen  Re-set @ 10:13  Date: 1 2 1 2 2 4 5 Heavy  Hosed walls Yes NO Comments NO
Emptied debris basket Yes No Comments NA  Other: Generator Test: Start = 9:46 Normal = 9:56 At = 10:13  Chenerator Fluids = OK Removed 3 Dags of debris  Alarm = OK cleaned metal screen  Re-set@ 10:13  Date: 1/21/22 Time: 8:14 Weather Cloudy 12  Initials JR Am KR  N= N= N= Hrs. 3828 & Pump used to remove debris N S N/A  S= OHGEN Hrs. 3628 & Grease light 1 2 3 4 5 Heavy  Hosed walls Yes NO Comments  Cleaned floats ON OFF LL Comments NO  Fuel 15' 10 13' 13 Water meter 912 Generator hrs. 5917 1 A+ to Test = 5922
Emptied debris basket Yes No Comments NA  Other: Chencrator Test: Start = 9:46 Hormal = 9:56 Atf = 10:13  Chencrator Fluids = OK Removed 3 Dags of debris  Plarm = OK cleaned metal screen  Re-set @ 10:13  Date: 121222 Time: 8:14 Weather Cloudy 12  Initials JR Am KR  N=ON Chen Hrs. 3828.16 Pump used to remove debris N S (N/A)  S=ON Chen Hrs. 3648.10 Grease light 1 2 3 4 5 Heavy  Hosed walls Yes (Na) Comments  Cleaned floats ON OFF LL Comments NO  Fuel 153:10 133:19 Water meter 912 Generator hrs. 5917.1 Att x 7554 = 5922  Emptied debris basket Yes No Comments N/A
Emptied debris basket Yes No Comments NA  Other: Generator Test: Start = 9:46 Hormal = 9:56 Aff = 10:12  Chenerator Fluids = OK Removed 3 bags of debris  Alarm = OK cleaned metal screen  Re-set@ 10:12  Date: 12/22 Time: 8:14 Weather Cloudy 12  Initials JR Arm KR  N= OF Hrs. 3828 & Pump used to remove debris N S N/A  S= OF Hrs. 3628 & Pump used to remove debris N S N/A  S= OF Hrs. 3628 & G Pump used to remove debris N S

Date: 128 Time: 9:21 Weather Snowy 30's
Initials JR Am
N= ON GEN Hrs. 3848.18 Pump used to remove debris N S NA
S= Cen Hrs. 37(5.37) Grease light 1 2 3 4 S Heavy
Hosed walls Yes No Comments
Cleaned floats ON OFF LL Comments NO
Fuel 6910,104010 Water meter 912 Generator hrs. 593.2 After Toots
Emptied debris basket Yes No Comments NA
other: Chenerator Test: Start=9:33 Normal=9:33 oft=9:49
Generator Fluids = OK Removed 3 bogs of debris
Cleaned Metalscreen Alarm=OK
Re-set @ Q: 44Q
Date: 24 Time: 8:14 Weather Rain 30's
Initials JRAM
N=34 Gen Hrs. 3830.14 Pump used to remove debris N S N/A
S= 아마 Hrs. 3 3 3 4 년 Grease light 1 2 3 4 5 Heavy
Hosed walls Yes No Comments
Cleaned floats ON OFF LL Comments 140
Fuel 68 10 Water meter 913 Generator hrs. 592,7 After Test = 593
Emptied debris basket Yes No Comments NA
Other: Generator Test: Start=8:14/Normal=8:298ff=8:45
Generator Fluids = Ok Removed 3 lags of debris
Cleaned Metal Soreen Alarm-OK Heavy water Flow into well
Re-set @ 8 : 45
Date: 27 Time: 7.54 Weather Cloudy 3015
Initials JR/AM
N=OHGEN Hrs. 3819 DV Pump used to remove debris N S NA
s=04 Gen Hrs. 3742, 60 Grease light 1 2 3 4 5 Heavy
Hosed walls Yes No Comments
Cleaned floats ON OFF LL Comments WFA
Fuel 640 100 10 Water meter 913 Generator hrs. 593.1 Ptter Test=593.5
Emptied debris basket Yes No Comments NA
other: Chenerator Test: Start=7:59 Normal=8:09 off=8:25
Generator Fluids = OK Cleaned Bar Screen Alarm-ok
Removed 2 bags at debris
Re-set @ 4:25

21
Date: $\frac{314}{100}$ Time: $\frac{8.04}{100}$ Weather $\frac{125}{100}$
Initials JK/Am
N= N= Hrs. 3895, 35 Pump used to remove debris N S N/A
S= <u></u>
Hosed walls Yes No Comments
Cleaned floats ON OFF LL Comments No
Fuel (640 to 100% a Water meter 914 Generator hrs. 593.5 Aftertest = 594.0
Emptied debris basket Yes No Comments NA
Other: Generator Test: Start=8:09 Normal=8:19 off=8:35
Generator Fluids=OK Removed a brigs of debris
Cleaned metal Screen Alarm=OK
Re-set @ 8535
Date: 2 23 Time: 8:11 Weather Cloudy 40'5
Initials JR
N= OW Gron Hrs. 3033,03 Pump used to remove debris N S N/A
S= 600 Hrs. 3780:34 Grease light 1 2 3 4 5 Heavy
Hosed walls Yes (No) Comments
Cleaned floats ON OFF LL Comments NO
Fuel 64% 10% Water meter 9.14 Generator hrs. 594 After Test = 594.3
Emptied debris basket Yes No Comments <u>NA</u>
Other: Generator Tost: Start = 8:14 Normal = 8:24 off = 8:40
Generator Fluids=OK Removed 2 bags of debris
Cleaned metal screen Alarmack
Re-set @ 5:40
Date: 3/38 Time: 8:03 Weather Sunny 3015
Initials JR AM
N=ONChen Hrs. 301341. Los Pump used to remove debris N S (N/A)
S= 4 5 Heavy
Hosed walls Yes No Comments
Cleaned floats ON OFF LL Comments <u>NO</u>
Fuel 6470, 60% Water meter 414 Generator hrs. 504.3
Emptied debris basket Yes No Comments NA
other: Generator Test: Start = 8:00 Mormal=8:18 Off = 8:28
Generator Fluids = ok Removed 3 bags of debris
Cleaned metal Screen Alarm-OK
Re-set @ <u>8: 38</u>

Date: 37 Time: 8:32 Weather Cloudy Loo's
Initials JR Am
N= Crem Hrs. 3959.99 Pump used to remove debris N S N/A
s= 040en Hrs. 3812.42 Grease light 1 2 3 4 5 Heavy
Hosed walls Yes (No) Comments
Cleaned floats ON OFF LL Comments NO
Fuel 10210,58% Water meter 914 Generator hrs. 594,3 After Test = 594.7
Emptied debris basket Yes No Comments WA
Other: Generator Test: Start = 8:35 Normal= 8:350ff = 8:51
Chenerator Fluids-ok Removed 33bags of debris
Cleaned Metal Screen Alarm= OK
Re-set @ <u>K:51</u>
Date: 314 Time: 8:58 Weather Sunny 30'5
Initials JR Am
N= Officer Hrs. 3481,06 Pump used to remove debris N S NA
S= <u>Oko</u> Hrs. <u>3630.⊋3</u> Grease light 1 2 3 4 5 Heavy
Hosed walls Yes (No Comments
Cleaned floats ON OFF LL Comments NO
Fuel 10310, 5810 Water meter 915 Generator hrs. 594.7 After Test = 595.1
Emptied debris basket Yes No Comments NH
Other: Generator Tost: Start=9:01 Normal=9:11 off=9:27
Generator Fluids - OK Removed 2 hags at debris
Cleaned metal screen Akarm-OK
Re-set @ 9:27
*
Date: 321 Time: 8:03 Weather Sunny 485
Initials JR
N= ON Hrs. 4001.18 Pump used to remove debris N S NA
S= ON Hrs. 3847.87 Grease light 1 2 3 4 5 Heavy
Hosed walls Yes No Comments
Cleaned floats ON OFF LL Comments NO
Fuel 108 15,55% Water meter 915 Generator hrs. 505.1 PHTC TEST 4
Emptied debris basket Yes No Comments <u>NA</u>
Other: Generator Tost: Start=8:06 Normal=8:10 Off=8:33
Generator Fluids: OK Removed 2 bags of debris
Cleaned Metal Screen Akarmiok
Re-set @ <u>\$132</u>

Date: 3 38 Time: 510 Weather Sunny 305
Initials, ) K
N= N= N S N/A
S= <u>ලදා</u> Hrs. <u>38්ශර්. දිට</u> Grease light 1 2 3 4 5 Heavy
Hosed walls Yes (No) Comments
Cleaned floats ON OFF LL Comments No
Fuel 60 10,58% Water meter 915 Generator hrs. 591.5 Patter Test = 595.5
Emptied debris basket Yes No Comments $NA$
Other: Generator Tast: Start=8:15 Normal= 8:25 off = 8:41
Generator Fluids=OK Removed 3 bags of debris
Cleaned metal Screen Alarm=OK
Re-set @ 8:41
Date: 44 Time: 8:21 Weather Sunny 40'5
Initials JR
N= Cen Hrs. 4040, 42 Pump used to remove debris N S NA
S=0NGen Hrs. 3884, 73 Grease light 1 2 3 4 5 Heavy
Hosed walls Yes No Comments <u>HO</u>
Cleaned floats ON OFF LL Comments 1NO
Fuel 58% by Sub Water meter 916 Generator hrs. 595.5 After Test-595.9
Emptied debris basket Yes No Comments <u>N</u> A
other: Chenerator Tests Start=8:25 Normal=8:35 Oft=8:51
Chenerator Fluids=OK Removed 2 bags of debris
Cleaned Metal Screen Alarm=OK
Re-set @ 8:51
Date: 4/11 Time: 8:17 Weather Sunny 45'S
Initials 114 DD
N= N= Hrs. 40(04.17 Pump used to remove debris N S N/A)
S= <u>Sen</u> Hrs. <u>3904,40</u> Grease light 1 2 3 4 5 Heavy
Hosed walls Yes No Comments NO
Cleaned floats ON OFF LL Comments <u>NO</u>
Fuel 55%, 56% Water meter alv Generator hrs. 595.9 Atter Test = 596.3
Emptied debris basket Yes No Comments N A
Other: Chenerator Test: Start= Bial Mormal = 8:31 Off=8:47
Chenerator Fluids = OK Removed ,2 bays of debris
Chaned metal screen Alarm=ok
Re-set @ <u> </u>

Date: 4/18 Time: 8:31 Weather SURNY 48'5
Initials_JR_IDD
N= ONGEN Hrs. 4053,86 Pump used to remove debris. N S (N/A)
5= 0 Hrs. 300, 90 Grease light 1 2 3 4 5 Heavy
Hosed walls Yes No Comments
Cleaned floats ON OFF LL Comments NO
Fuel 58%,56% Water meter 916 Generator hrs. 596.3 Atter 705t = 597.0
Emptied debris basket Yes No Comments N A
other: Generator Tast: Start=8:34 Normal=8:440tf=9:00
Generator Fluids = 0K Removed 2 bags of debris
Cleaned Metal Screen Alarm=OK
Re-set @ Q = O O
Date: 425 Time: 8:11 Weather Cloudy 48'S
Initials JR DD
N= Cen Hrs. 4100.77 Pump used to remove debris N S N/A
5= 6en Hrs. 3939.55 Grease light 1 2 3 4 5 Heavy
Hosed walls Yes (No) Comments
Cleaned floats ON OFF LL Comments No
Fuel 58 la, 56 la Water meter 916 Generator hrs. 597. 0 After Test = 597.4
Emptied debris basket Yes No Comments WA
other: Generator Test: Start=8:14 Normal=8:24 off=8:40
Generator Fluids=OK Removed bags of debris
Cleaned metal Screen Alarm= DK
Re-set @ 8:40
Date: 6 9 Time: 8:16 Weather Sunny 50'S
initials <u>JR</u>
N= Gen Hrs. 4142.09 Pump used to remove debris N S N/A
<u>S=0 Pcn</u> Hrs. 3976, 93 Grease light 1 2 3 4 5 Heavy
Hosed walls Yes (No) Comments
Cleaned floats ON OFF LL Comments No
Fuel 59 10, 51% Water meter 917 Generator hrs. 597.4 After Test = 507.8
Emptied debris basket Yes No Comments WA
Other: Generator Test: Start= 8:14 Normal= 8:29 off= 8:45
Generator Fluids = OK Removed 2 Dags of debris
Ciraned metal Screen Alarm=OK
Re-set @ 15; 45

Date: SIV Time: 1:37 Weather Sunny 60's
Initials JR
N= Con Hrs. 4101,54 Pump used to remove debris N S N/A
S= 000 Hrs. 3994.65 Grease light 1 2 3 4 5 Heavy
Hosed walls Yes No Comments
Cleaned floats ON OFF LL Comments NO
Fuel 540, 5610 Water meter 917 Generator hrs. 597.4 After Test=598.2
Emptied debris basket Yes No Comments 11 A
other: Chenerator Test: Start=7:41 Normal=7:51 off=8:07
Generator Fluids=OK Removed 2 bags of debris
Cleaned Metal Screen Alarmack
Re-set @ 8:07
Date: 5 33 Time: 8:19 Weather Sunny 65's
Initials JR
N= Con Hrs. 4181, 54 Pump used to remove debris N S N/A
<u>S=000</u> Hrs. <u>4013.51</u> Grease light 1 2 3 4 5 Heavy
Hosed walls Yes No Comments NO
Cleaned floats ON OFF LL Comments NO
Fuel 5410,5010 Water meter 917 Generator hrs. 598, 3 After Test =
Emptied debris basket Yes No Comments <u>NA</u>
other: Oknerator Test: Start = 8:25 Normal = 8:35 At = 8:51
Generator Fluids-OK Removed 2 bags of debris
Cleaned metal Screen Alarmack
Re-set @ <u>6:51</u>
Date: 5 31 Time: 7:41 Weather Sunny 70'S
Initials JR
N=O'Sen Hrs. 420451 Pump used to remove debris N S (N/A)
S= 0120 Hrs. 4033.87 Grease light 1 2 3 4 5 Heavy
Hosed walls Yes No Comments
Cleaned floats ON OFF LL Comments NO
Fuel 52 10 48 10 Water meter 917 Generator hrs. 598.2 PHTC Test = 598.6
Emptied debris basket Yes No Comments NA
other: Generator Test: Start=1:44 Normal=7:54 off=8:10
Generator Fluids = OK Removed 3 bags of debris
Cleaned Metal Screen Alarma OK
Re-set @ 8:10

Date: U13 Time: \$308 Weather Sunny 7035
Initials JR
N= Ocn Hrs. 4343,38 Pump used to remove debris N S N/D
S= NE20 Hrs. 4007. 99 Grease light 1 2 3 4 5 Heavy
Hosed walls Yes No Comments
Cleaned floats ON OFF LL Comments NO
Fuel 526,43% Water meter 917 Generator hrs. 598, 6 Atter Tost=598.9
Emptied debris basket Yes No Comments
other: Senerator Test: Start=8:11 Normal=8:21 off=9:37
Generation Fluids OK Cleaned 2 boigs of debris
Cleaned Metal Screen Alarm=OK
Re-set @
Date: 020 Time: 5303 Weather SURRY UO'S
Initials <u>JR</u>
N= Cen Hrs. 4261.30 Pump used to remove debris N S (N/A)
S= Ochen Hrs. 40816.28 Grease light 1 2 3 4 5 Heavy
Hosed walls Yes (No) Comments
Cleaned floats ON OFF LL Comments NO
Fuel 50 10 47 10 Water meter 917 Generator hrs. 598.9 After 7657 = 549.1
Emptied debris basket Yes No Comments 144
other: Generator Test: Start= 9:05 Normal= 8:15 Off= 8:31
Chenerator Fluids on Removed 2 bags of debris
Cleaned Metal Screen Alarma ok
Re-set @ <u>\$ : 3\</u>
Date: 437 Time: 8:35 Weather Rain 70's
Initials <u>JR</u>
N= Gen Hrs. 4208.15 Pump used to remove debris N S N/A
S= ON Hrs. 4105.32 Grease light 1 2 3 4 5 Heavy
Hosed walls Yes (No) Comments
Cleaned floats ON OFF LL Comments NO
Fuel 49%, 46% Water meter 917 Generator hrs. 599.1 After Test = 599.5
Emptied debris basket Yes No Comments W ?
Other: Generator test: Start= 8:28 Normal = 8:38 Off = 9:54
Chenerator Fluids = OK Removed bags of delaris
Cleaned Dar screen Akirm= OK
Re-set @ <u>\ \ \ \ \ \ \ \ \ \ \ \ \ \ \ \ \ \ </u>

91
Date: 711 Time: 7:47 Weather Sunny 788
Initials JR
N= ONGEN Hrs. 4311.63 Pump used to remove debris N S (N/A)
S= 0 NGen Hrs. 4142.93 Grease light 1 2 3 4 5 Heavy
Hosed walls Yes No Comments
Cleaned floats ON OFF LL Comments
Fuel 48/0,45% Water meter 917 Generator hrs. 599.5 Atter test = 549.9
Emptied debris basket Yes No Comments NA
other: Generator Test = Start = 7:51 Normal = 8:01 Off = 9:17
Chenerator Fluids - OK Cleaned bags of debris
Creaned bour screen Alarm=OK
Re-set @ S:17
Date: 7/18 Time: 7:49 Weather Rain 78 8
Initials JR
N= Oren Hrs. 4338.60 Pump used to remove debris N S (N/A)
S= <u>Cren</u> Hrs. <u>4160.99</u> Grease light 1 2 3 4 5 Heavy
Hosed walls Yes (No) Comments No
Cleaned floats ON OFF LL Comments NO
Fuel 4800450 Water meter 917 Generator hrs. 599.9 After test = 600.4
Emptied debris basket Yes No Comments WA
other: Generator Tust: Start= 7:51 Normal=8:01 Off=8:17
Generator Fluids=OK Removed 2 bags of debris
Ckaned bar Screen Alarma OK
Re-set @ <a href="#">\$ :17</a>
h.
Date: 8 2 Time: 8:18 Weather Sunny 70°'s
Initials JR
N= N= Hrs. 4384.73 Pump used to remove debris N S NA
s= Gen Hrs. 4202,55 Grease light 1 2 3 4 5 Heavy
Hosed walls Yes No Comments
Cleaned floats ON OFF LL Comments NO
Fuel 50 10,590 Water meter 017 Generator hrs. 1:004 Alter tests 600.6
Emptied debris basket Yes No Comments
Other: Generator test= Start= 8=24 Normal=8:34 Off=8:50
Generator Fluids: OK Removed bags of debris
Chaned bar screen Alarmaok
Re-set @ S D

2.5
Date: 8 8 Time: 7:39 Weather Sunny 80's
Initials JR
N= Onen Hrs. 440058 Pump used to remove debris N S (N/A)
s= <u>Gen</u> Hrs. <u>4218,89</u> Grease light 1 2 3 4 5 Heavy
Hosed walls Yes (No) Comments
Cleaned floats ON OFF LL Comments 10
Fuel 50 10 59010 Water meter 917 Generator hrs. 1000. 6 194 tex +051 = 601.0
Emptied debris basket Yes No Comments 141
Other: Chenerator test: Start = 7:42 Normal = 7:52 OFF = 8:08
Generator Fluids = OK Removed 2 hags of debris
Cleaned bar screen Hlarm= OK
Re-set @ <u>8:08</u>
Date: 829 Time: 8:05 Weather Cloudy 70's
Initials ) R
N= Gen Hrs. 4441.24 Pump used to remove debris N 5 (N/A)
S= 40 Hrs. 4276.53 Grease light 1 2 3 4 5 Heavy
Hosed walls Yes (No) Comments
Cleaned floats ON OFF LL Comments WO
Fuel 5010,59010 Water meter Q17 Generator hrs. 401.3 Patter test = 601.7
Emptied debris basket Yes No Comments 4 A
Other: Generator test: Start = Scollormal = 8:17 At= 8:33 Pater test
GeneratorFluids=ok Removed 2 bags of debris
Cleaned bar screen Alarmack
Re-set @ 8:33
Date: 412 Time: 8:09 Weather Cloudy 18's
Initials JR
N= Cren Hrs. Hrs. Pump used to remove debris N S N/A
S= <u>Chen</u> Hrs. <u>4310.32</u> Grease light 1 2 3 4 5 Heavy
Hosed walls Yes No Comments
Cleaned floats ON OFF LL Comments HIA
Fuel 50% 59% Water meter 917 Generator hrs. 601.7 After Test = 602.1
Emptied debris basket Yes No Comments N 7
other: Generatortest: Start=8:12 Normal=8:22 off=8:38
Generator Fluids= OK Removed 2 back of debris
Cleaned bur screen Blarmook
Re-set @ <u>6:38</u>

Date: 9 19 Time: 8 24 Weather Cloudy 70's
Initials JR
N= Gen Hrs. 4527.51 Pump used to remove debris N S (N/A)
S= Gen Hrs. 4333, 95 Grease light 1 2 3 4 5 Heavy
Hosed walls Yes (No) Comments
Cleaned floats ON OFF LL Comments NO
Fuel 50 10 59010 Water meter 918 Generator hrs. UOD. 1 AFTCT +CS+=102.5
Emptied debris basket Yes No Comments WA
Other: Generator test: Start = 8:26 Mormal = 8:30 OFF = 8:30
Generator Fluids - OK Demoved 2 borgs of depris
Cleaned bar screen Alarm = OK
Re-set @ 5352
Date: 9 20 Time: 7:55 Weather Sunny 60'S
Initials JR
N= Chen Hrs. 4547, 64 Pump used to remove debris N S (N/A)
S= Gen Hrs. 4363. 80 Grease light 1 2 3 4 5 Heavy
Hosed walls Yes No Comments
Cleaned floats ON OFF LL Comments <u>HO</u>
Fuel 50% 58% Water meter 918 Generator hrs. 602.5 After test=603.8
Emptied debris basket Yes No Comments WA
Other: Chemerator test: Start = 8:01 Normal= 8:11 Off = \$8:27
Generator Fluids-OK Removed a bugs of debris
Cleaned bar screen Alarma Ok
Re-set @ 3:37
Date: 1013 Time: 7:46 Weather 50004 465
Initials JR
N=4553.43 Hrs. ON Gen Pump used to remove debris N S NA
S= (XY) Hrs. 4364.33 Grease light 1 2 3 4 5 Heavy
Hosed walls Yes (No) Comments
Cleaned floats ON OFF LL Comments NO
Fuel 586 586 Water meter Q18 Generator hrs. 603.0
Emptied debris basket Yes No Comments <u>UA</u>
other: Generator toot: Start: 7:51 Normal: 8:01 Off: 8:17
Chenemon Fluids = ok Removed 2 bags of debris
Cleaned bar Screen Alarm = 0k
Re-set @ Syl7

Date: 10 34 Time: 8317 Weather Rain 50 8
Initials NR
N= Gramer Hrs. 41031.36 Pump used to remove debris N S (N/A)
S= GCO Hrs. 4430.37 Grease light 1 2 3 4 5 Heavy
Hosed walls Yes (No) Comments
Cleaned floats ON OFF LL Comments <u>UO</u>
Fuel 51° 10 Hater meter 918 Generator hrs. 603. 2 19 Ftcc test= 603.7
Emptied debris basket Yes No Comments NA
Other: <u>Chenerator test: 5tart= 8:30 Normal= 8:30 off=8:46</u>
Generator Fluids = OK Removed 2 bags of debris
Cleaned bar Screen Alarm=Ok
Re-set @ S? 40
Date: 10/31 Time: 8:15 Weather SUANY 50'5
Initials . )?
N= Gen Hrs. 41:49, 72 Pump used to remove debris N S NA
S= Gen Hrs. 4453.85 Grease light 1 2 3 4 5 Heavy
Hosed walls Yes (No) Comments
Cleaned floats ON OFF LL Comments NO
Fuel 48013,45010 Water meter 918 Generator hrs. 603,7 PHTer total OH. 1
Emptied debris basket Yes No Comments WH
other: Generator Tost: Start=8:18 Normal=8:28 Off = 8:50
Generator Fluids = OK Removed 2 bugs of debris
Craned box screen Alarm= OK
Re-set @ <u>\$ 250</u>
Date: 11 7 Time: 8:01 Weather Sung 100'5
Initials JR
N= Gren Hrs. 4668.42 Pump used to remove debris N S (N/A)
S= Gen Hrs. 4471.1010 Grease light 1 2 3 4 5 Heavy
Hosed walls Yes No Comments
Cleaned floats ON OFF LL Comments 100
Fuel 501046 10 Water meter 918 Generator hrs. 604.1 After fest = 604.5
Emptied debris basket Yes No Comments HA
other: Chemerator Test: Start = 8:04 Normal = 8:14 Off = 8:30
Chenerator Fluids=OK Removed 2 bays of debris
Cleaned bar screen Alarm=OK
Re-set @ <u>3:30</u>

Date: 1114 Time: 8:14 Weather 50004 355
Initials JR
N= Gen Hrs. 41688.00 Pump used to remove debris N S N/A
S= Cren Hrs. 4464, 34 Grease light 1 2 3 4 5 Heavy
Hosed walls Yes (No) Comments
Cleaned floats ON OFF LL Comments 40
Fuel 5010 4010 Water meter 918 Generator hrs. (PO4.5 14tortcot = 6.05 2
Emptied debris basket Yes No Comments <u>ULA</u>
Other: Cherk ratio test: Start = 8:17 Normal = 8:37 OF = 8:42
Generator Florids=OK Benoved 3 bugs of debris
Cleaned bar Screen Alarm=OK
Re-set @ 8:43
Date: 11 21 Time: 8:23 Weather Sunny 205
Initials JR
N= (Sen Hrs. 470 (6.80) Pump used to remove debris N S (N/A)
S= Cren Hrs. 450]. 33 Grease light 1 2 3 4 5 Heavy
Hosed walls Yes (No) Comments
Cleaned floats ON OFF LL Comments NO
Fuel 49104510 Water meter 918 Generator hrs. 605.2 FATER tost = 605.7
Emptied debris basket Yes No Comments NA
Other: Generator test: Stact=8:27 Normal=8:37 OH=8:33
Generator Fluids OK Removed 2 brigs of debris
Cleaned bar Screen Alarm= OK
Re-set @ <u>5:53</u>
a de la companya del companya de la companya de la companya del companya de la co
Date: 11 38 Time: 6:27 Weather Cloudy 50's
Initials <u>JR</u>
N= Can Hrs. 47 26.12 Pump used to remove debris N S N/A
S= <u>Gen</u> Hrs. <u>4525.35</u> Grease light 1 2 3 4 5 Heavy
Hosed walls Yes No Comments
Cleaned floats ON OFF LL Comments 140
Fuel 49%, 45% Water meter 918 Generator hrs. 405, 7 After test & Ok. 1
Emptied debris basket Yes No Comments 111
Other: Chenerotoc test: Start= 8:29 Normal=8:39 Oft=8:55
Caenifator Fluids - ok Removed 2 balls of debris
Cleaned bar screen Alarm-OK
Re-set @ <u>\$155</u>

Date: 125 Time: 5305 Weather SURRY 2035
Initials JR
N= Gen Hrs. 4745.37 Pump used to remove debris N S N/A
S= (21) Hrs. 4543.44 Grease light 1 2 3 4 5 Heavy
Hosed walls Yes No Comments
Cleaned floats ON OFF LL Comments 170
Fuel 47%, 43% Water meter 418 Generator hrs. (1011) Attr test = 600 5
Emptied debris basket Yes No Comments <u>NA</u>
other: Chenerator to stistart - 8:10 Normal= 8:30 att = 8:36
Chemistor Fluids: OK Removed 2 bags of ciencis
Cleaned her screen planmack
Re-set @ 8:34
Date: 12 12 Time: 8:17 Weather 5000 38'5
Initials_JRIPE
N=Gen Hrs. 4764.50 Pump used to remove debris N S N/A
S= Coen Hrs. 45103.81 Grease light 1 2 3 4 5 Heavy
Hosed walls Yes No Comments
Cleaned floats ON OFF LL Comments 140
Fuel 45% Water meter 918 Generator hrs. 10005 Attertest = UD 4
Emptied debris basket Yes No Comments
other: Generator test: Start=8:30 Normal=8:30 Off=8:346
Generator Fluids = Ok Removed 2 bags of debris
Cleared bur screen Alarm= OK
Re-set @ 8346
· · · · · · · · · · · · · · · · · · ·
Date: 12/19 Time: 8:03 Weather 5000 305
Initials DRIPE
N= (R) Hrs. 4754.71 Pump used to remove debris N S N/A
S= (581) Hrs. 455.7.10 Grease light 1 2 3 4 5 Heavy
Hosed walls Yes (No) Comments
Cleaned floats ON OFF LL Comments
Fuel 45 13 Water meter 918 Generator hrs. 60k 4 174 tor tost = 607.3
Emptied debris basket Yes No Comments MA
other: (720 tcst 5 Start = 8:36 Mormal = 8:36 5++=8:52
Gen Fluids=Ok Removed 2 bags of debris
Cleaned har screen Alarm = OK
Re-set @ <u>\$;53</u>

# Hanover Township

Lehigh County, PA

February 3, 2023

Bethlehem Wastewater Treatment Plant 144 Shimersville Road Bethlehem, PA 18015 ATTN: Jack Lawrence, Superintendent

Mr. Lawrence,

Enclosed with this letter is the "2022 Sewer System Questionnaire" from Hanover Township, Lehigh County.

After you review the Report, please contact me at 610-264-1069 if there are any questions or concerns about the information reported.

Thank you,

Josef A. Fragnito

Public Works Supervisor

Fosef A. Fragnito

Hanover Township, Lehigh County 2202 Grove Road

Allentown, PA 18109

Office (610) 264-1069

Cell (610) 972-7253

jfragnito@hanleco.org

Enc.

CC: File

Township Manager Al Kortze, Keystone Engineering

### **2022 SEWER SYSTEM QUESTIONNAIRE**

Municipality Name: <u>HanoverTownship</u>, <u>Lehigh County</u>

Date: January 31, 2023

Current Allocation: 230,000 GPD \*

## Note: If any question is not applicable, please write N/A. Do not leave blank!

#### A. <u>SEWER SYSTEM DETAILS</u>

1. Connected Hydraulic Loading (Flow): \* (GPD) (assuming approx. growth/creep of 2% per year)

Current		<u>Proje</u>	ected Flow		
<u>2022</u>	<u>2023</u>	<u>2024</u>	<u>2025</u>	<u>2026</u>	<u> 2027</u>
104,563	106,654	108,787	110,963	113,182	115,446

Number of Actual Connections at the End of 2022: 253

1 Equivalent Dwelling Unit (EDU) = 250 Gallons Per Day

2. Connected Organic Loading (BOD5): \* (LBS/DAY) (assuming 0.0025 lbs/gallon)

Current		<u>Proje</u>	ected BOD5		
<u>2022</u>	<u>2023</u>	<u>2024</u>	<u>2025</u>	<u>2026</u>	<u>2027</u>
261	267	272	277	283	289

3. Connected Population: \* (assuming 100 gpd per capita)

Current	_	Proje	ected Population		
<u>2022</u>	<u>2023</u>	2024	<u>2025</u>	<u>2026</u>	<u> 2027</u>
1,046	1,067	1,088	1,110	1,132	1,154

4.	Total Length of S	System: * 13,5	559 Feet			
5.	Range of Pipe Siz	tes: *				
	Smallest:         6           Largest:         8	Inches Inches		* If estimated, plea	ase note.	
6.	Total Number of	Manholes: *	63			
7.	Construction Ma	terial:				
	Pipes: <u>VCP, DIP,</u> Manholes: <u>Brid</u>		Concrete			
8.	Combined Sewers	s:				
	Location: non Percent of Total Sy					
9.	Major Intercepto	rs:				
<u>Na</u>	<u>me</u>	Length (Feet)	Pipe <u>Diameter (Inches)</u>	Pop. Served	<u>Design</u> EDUs	Flow (mgd)
none						
		**************************************				

### 10. Five Year Projections: Major Interceptors \*

Name/Segm	<u>ient</u>	Limiting Section Capacity (GPD)	<u>Current</u> 2022	2023	Projected Pe	ak Flows (GPD) 2025	<u>2026</u>	<u>2027</u>
none								
			2				***************************************	
-								
	<del></del>		th this comments					<b></b>
*	Attach sı	upporting documer	ntation.					
11. N	Mitigating	Measures:						
p s	proposed a	ected flow exceeds and on-going effort these mitigating a ecessary.	s to correct t	he potential o	verload for each	instance. Estima	ate the prob	able
-	N/A	1						
_								
_			***************************************					<del></del>
								<del></del>

### B. <u>PUMPING STATIONS</u>

1. D	escription:						
Name/Number	Location	Ca <sub>l</sub> <u>Existin</u>	pacity (GPD) g <u>Ultimat</u>	Metered * (Yes/No)	Forc Length <u>(Feet)</u>	e Main Diameter (Inches)	Estimated Population
none							
	meter record summari ive-Year Projections:	-		tion expansion.			
<u>Name</u>	Capacity (GPD)	<u>Current</u> 2022	<u>P</u>	rojected Peak Flo	ows (GPD) 2025	<u>2026</u>	<u>2027</u>
N/A							
* Attach	supporting data.						

3.	Mitigating Mea	asures				
	proposed and o	n-going efforts to	correct the potent	ial overload for o	t any time during the five each instance. Estimate th on. Use additional sheets i	e probable succes
	N/A					
				· · · · · · · · · · · · · · · · · · ·		
					<u></u>	
MET	ER PITS *					
	ne/Number	Location	Size/Type **	Sensor ***	Connected  Population (est.)	Flows (gpo Peak/Aver
None		<u> Location</u>	<u> 5120, 1 4 50</u>	Bellooi	ropaiation (est.)	1 COMMITTEE
None						
~~~		· · · · · · · · · · · · · · · · · · ·	· · · · · · · · · · · · · · · · · · ·			

<sup>\*\*</sup> Weir, flume, pipe, etc.

\*\*\* Float, bubbler, sonar, etc.

#### D. OPERATION AND MAINTENANCE

### 1. Describe Routine Operation and Maintenance Procedures:

Sewer System: Visual ins	pection of manholes on a yearly basis	s. Routine flushing of lines at least once	pe
Conduct CCTV review of	of system every ten years unless there	is a problem. Conduct repairs as needed.	(
inspections and enforce	Fats, Oil and Grease (FOG) Ordinan	ce. Ongoing pipe replacement as needed	1
inspections of system dur	ing wet weather events for I & I.		
Pump Stations: n/a			
Meter Pits: n/a			
M			
Known Problem Areas:			
Known Problem Areas:  Location	Nature of Problem *	Corrective Measures Taken	
Location		Corrective Measures Taken	
Location			

E.	<b>SANITARY</b>	<b>SEWER</b>	<b>EXTENSIONS</b>	(2022 ONLY)	*

NT/A C 1	Sewer	Extension	PADEP	•	Dwelling Units		/ (gpd) **
Name/Area Served	Size	Length	Code No.	<u>Connected</u>	Total Planned	Curr	ent/Design
None							
	·					<del></del>	
							<b></b>
		Gallons F	Per Day and that on Page	1, Section A. 1.	, please explain the	e differenc	e.)
Name/Area Served	PADEP <u>Curre</u> Code No. 202	<del></del>	Proposed E 2024	quivalent Dwel 2025	ling Units 2026	2027	Flow ** (GPD)
	<u>0000 110.</u> 202	<u> </u>	2024	<u>2023</u>	<u>2020</u>	2027	(UID)
None							
	***************************************						<del></del>
			***				
·				~ <u> </u>			

* A	ttach plan of sar	nitary sewer system detailing proposed	d developments.	
** 1	Equivalent Dwe	elling Unit (EDU) = Gallo	ons Per Day	
	(If there is a	difference between this EDU calculat	ion and that on Page 1,	Section A. 1., please explain the difference.)
G.	<u>CERTIFIC</u>	ATION		
	Prepared By	:	Approved By	(Municipal Contact):
	Signature:	James Mille	Signature:	Meussa awall
	Name:	Timothy A. Miller, P.E.	Name:	Melissa Wehr
	Title:	Project Engineer	Title:	Township Manager/Zoning Officer
	Address:	5012 Medical Center Circle	Address:	2202 Grove Road
		Allentown, PA 18106		Allentown, PA 18109
	Phone No.:	610-395-0971	Phone No.:	610-264-1069
	E-mail:	tmiller@kceinc.com	E-mail:	mwehr@hanleco.org
	Date:	January 31 2023	Date:	January 31 2023

# **Industrial User Information Form**

# Municipality: HANOVER TOWNSHIP, LEHIGH COUNTY

# NONE

<u>Industrial User</u>	<u>Address</u>	Type of  Manufacturing	Flow (GPD)

# **2022 SEWER SYSTEM QUESTIONNAIRE**

ınicipa	lity Name:	Hanover Towns	hip, Northamptor	n County	Date:	2023-02-20
rrent A	Allocation:		<del>GPD *_</del>	Allocation merge	d with City's per a	greement dated April 6, 2
ote:	If any que	estion is no	t applicable	, please wri	te N/A. Do r	ot leave blank!
SE	WER SYSTE	M DETAILS				
1.	Connected	Hydraulic Loadi	ng (Flow): (* (C	GPD or MGD)		
	<u>Current</u> 2022	<u>2023</u>	2024	jected Flow 2025	<u>2026</u>	<u>2027</u>
	1,801,023	1,816,523	1,822,833	1,847,833	1,897,833	1,922,833
2.		Organic Loading		MG/L of LBS/DAY	(0.4 lb/per p	person)
	<u>Current</u> 2022	<u>2023</u>	<u>Pro</u> <u>2024</u>	jected BOD5 2025	2026	2027
	5,382	5,402	5,422	5,622	5,822	6,022
3.	Connected	Population: *				
	<u>Current</u> 2022	<u>2023</u>	<u>Pro</u> 2024	jected Population 2025	<u>2026</u>	<u>2027</u>
	13,456	13,506	13,556	´ 14,056	14,556	15,056

4.	Total Length	of System: * 274	.,790 Feet			
5.	Range of Pipe	Sizes: *				
	Smallest: 8 Largest: 21	Inches Inches		* If estimated, plea	ase note.	
6.	Total Number	of Manholes: *	1,475			
7.	Construction N	Aaterial:				
	Pipes: VCP/F	PVC/DIP/RCP Precast Concret	te			
8.	Combined Sew	ers:				
	Location: No Percent of Total	lone System: 0.0%				
9.	Major Interce	ptors:				
N	lame	Length (Feet)	Pipe <u>Diameter (Inches)</u>	Pop. Served	<u>Design</u> EDUs	Flow (mgd)
Mor	nocacy	219,947	8-21	10,653	7,186	1.796
Muh	lenburg	31,031	8-15	1,500	2,576	0.644
Wes	stgate	18,000	8 ,	1,200	800	0.200
Alex	ander Park	5,812	8	103	160	0.040

2.680

8-21

274,790

Total:

13,456

<sup>\*</sup> Based on 250 gpd/EDU

#### 10. Five Year Projections: Major Interceptors \*

Name/Segment	Limiting Section <u>Capacity (GPD</u>	<u>Current</u> ) 2022	2022	Projected P 2024	eak Flows (GP	<u>D)</u> 2026	<u> 2027</u>
			<u>2023</u>		<u>2025</u>		
Monocacy	1,796,316	1,442,490	1,462,300	1,462,300	1,487,300	1,537,300	1,562,300
Muhlenberg	644,000	206,283	206,283	206,283	206,283	206,283	206,283
Westgate	200,000	147,000	147,000	147,000	147,000	147,000	147,000
Alexander Park	40,000	5,250	6,500	7,250	7,250	7,250	7,250
Total:	2,680,316	1,801,023	1,816,523	1,822,833	1,847,833	1,897,833	1,922,833

<sup>\*</sup> Attach supporting documentation.

#### 11. Mitigating Measures:

If the projected flow exceeds the limiting section capacity at any time during the five-year period, explain proposed and on-going efforts to correct the potential overload for each instance. Estimate the probable success of these mitigating measures in eliminating the potential overload condition. Use additional sheets if necessary.

	Not applicable		
_			

#### B. <u>PUMPING STATIONS</u>

#### 1. Description:

					Force	Main	
		Capacity	(GPD)	Metered *	Length	Diameter	Estimated
Name/Number	<u>Location</u>	Existing	<u>Ultimate</u>	(Yes/No)	(Feet)	(Inches)	<u>Population</u>
Hanoverville Roa	ad Pump Station	96,515	96,515	yes	1,320	6"	813*
			* Does not in	iclude populat	ion from Low	er Nazareth	Township.
***************************************							
	* 115 **						

<sup>\*</sup> Attach meter record summaries. Note plans for future pumping station expansion.

#### 2. Five-Year Projections: Pumping Stations \*

	Capacity	Current		Projected Pea	k Flows (GPD	2)	
<u>Name</u>	(GPD)	2022	<u>2023</u>	2024	<u>2025</u>	<u>2026</u>	<u>2027</u>
Hanoverville Rd.	96,515	60,000	75,000	78,300	78,300	78,300	78,300
Pump Station							
	· · · · · · · · · · · · · · · · · · ·			· · · · · · · · · · · · · · · · · · ·			
	,						
<del>y</del>							

<sup>\*</sup> Attach supporting data.

3.	Mitigating Measures

Not applicable					
METER PITS *		and the second second second second second second second second second second second second second second second second second second second second second second second second second second second second second second second second second second second second second second second second second second second second second second second second second second second second second second second second second second second second second second second second second second second second second second second second second second second second second second second second second second second second second second second second second second second second second second second second second second second second second second second second second second second second second second second second second second second second second second second second second second second second second second second second second second second second second second second second second second second second second second second second second second second second second second second second second second second second second second second second second second second second second second second second second second second second second second second second second second second second second second second second second second second second second second second second second second second second second second second second second second second second second second second second second second second second second second second second second second second second second second second second second second second second second second second second second second second second second second second second second second second second second second second second second second second second second second second second second second second second second second second second second second second second second second second second second second second second second second second second second second second second second second second second second second second s	<u> </u>		<del>,</del>
Name/Number	Location	Size/Type **	Sensor ***	Connected Population (est.)	Flows Peak/
None					
	· · · · · · · · · · · · · · · · · · ·				

<sup>\*\*</sup> Weir, flume, pipe, etc.

\*\*\* Float, bubbler, sonar, etc.

### D. OPERATION AND MAINTENANCE

2.

1.	Describe Routin	ae Operation	n and Maintenan	ce Procedures

		t Hanoverville Road, provides regular inspect
		vnship continues to monitor the pump station
weekly basi	S	
Meter Pits: Not applicable		
•		
Known Problem Areas:		
.•	N. CD 11 #	Complete Management Televis
ocation Hanoverville Road PS	Nature of Problem *	Corrective Measures Taken
Talloverville Road PS	clogging due to "wipes"	Regular cleaning of wet well and pumps.
	high water alarm	Cleaning of pumps and pumps
	usually high run times of pumps	Clean pumps and investigate check valves
	, , , , , , , , , , , , , , , , , , ,	

<sup>\*</sup> Surcharging, line blockage, etc.

#### E. <u>SANITARY SEWER EXTENSIONS (2022 ONLY)</u> \*

	Sewer	Extension	PADEP		Owelling Units	Flow (gpd) **
Name/Area Served	<u>Size</u>	Length	Code No.	Connected	Total Planned	Current/Design
None						
	<del></del>					
		· · · · · · · · · · · · · · · · · · ·	<del>4 - 2 - 4 - 4 - 4 - 4 - 4 - 4 - 4 - 4 - </del>			
**************************************		<del></del>				
					· · · · · · · · · · · · · · · · · · ·	

<sup>\*</sup> Attach plan of sanitary sewer system detailing additions made this year.

(If there is a difference between this EDU calculation and that on Page 1, Section A.1., please explain the difference.)

#### F. PROPOSED DEVELOPMENTS (Planning Modules) \*

	Name/Area Served		rrent 22	2023	Proposed Equi 2024	ivalent Dwelling 2025	<u>Units</u> 2026	2027	Flow ** (GPD)	
	LVCC II	2-48920-043-03	39.5	2	2	2	2	2	13,500	
	Dewire Estates	2-48920-057-3	3	5	3	0	0	0	2,750	
	HCC II	2-48920-044-3	308	20	32	13.2	0	0	83,000 +	10,000
	(w/Traditions of Am	nerica) The addition	of 10,00	0 gpd is for H	CC II, Lot 2, v	which is the Gu	uardian Office	Building.		
Hanover To	wnship Senior Livin	g 2-48920072-3E	0	51	0	0	0	0	12,768	
Adva	nce Health Care	2-48920074-3E	0	24	0	0	0	0	6,100	

<sup>\*\* 1</sup> Equivalent Dwelling Unit (EDU) = \_\_\_\_\_ Gallons Per Day

- \* Attach plan of sanitary sewer system detailing proposed developments.
- \*\* 1 Equivalent Dwelling Unit (EDU) = 250 Gallons Per Day

G.

(If there is a difference between this EDU calculation and that on Page 1, Section A.1., please explain the difference.)

CERTIFIC:  Prepared By		Approved By	(Manie pul Contact):
Signature: Name: Title: Company: Address:	Mr. Brien R. Kocher, PE Township Engineer Hanover Engineering Associates, Inc. 252 Brodhead Road, Suite 100	Signature: Name: Title: Municipality: Address:	3630 Jacksonville Road
Phone No.:	Bethlehem, PA 18018-8944 610.691.5644	Phone No.;	Bethlehem, PA 18017 610,866,1140
E-mail:	bkocher@hanovereng.com	E-mail:	ifinnigan@hanovertwp-nc.

# **Industrial User Information Form**

Municipality:	Hanover Township, Northampton County
winnerpanty.	

<u>Industrial User</u>	Address	Type of  Manufacturing	<u>Flow</u> (GPD)
The City of Bethlehem maintains the	files on all Industrial U	sers in Hanover Township, Northampton	County, PA.
·			
		·	
47.00			

# **2022 SEWER SYSTEM QUESTIONNAIRE**

Muni	cipalit	y Name: H	ellertown B	porough Au	thorty	Date:	17/23
Curre	nt All	ocation:	02,000	GPD *	,		,
<u>Not</u>	e: I	f any que	stion is not	applicable,	please writ	e N/A. Do no	t leave blank!
A.	SEV	VER SYSTEM	1 DETAILS				
	1. (	Current 2022 550 Number of	Hydraulic Loadin  2023  3550  Actual Connection  of Dwelling Unit (	$\frac{2024}{2024}$ ons at the End of $\frac{2024}{2020}$	PD or MGD) ected Flow 2025  .570  2022: 254  Callons Per Da		2027 0,585
	2.	Connected Current 2022	Organic Loading  2023	` '	IG/L or LBS/DAY) ected BOD5 2025	<u>2026</u>	2027
č	3.	Connected 2  Current 2022  5 920	Population: * $\frac{2023}{5920}$	Proj <u>2024</u> 5980	ected Population 2025	2026 WY	2027 (p Q() ()

4.	Total Length of System: * 116/1	Feet			
5.	Range of Pipe Sizes: *				
	Smallest: Inches Largest: Inches		* If estimated, pleas	e note.	
6.	Total Number of Manholes: *	51			
7.	Construction Material:				
	Pipes: VCP, Concrete, P. Manholes: Concrete Precas				
8.	Combined Sewers:				
	Location:				
9.	Major Interceptors:				
<u>Na</u>	Length me (Feet) I	Pipe Diameter (Inches)	Pop. Served	<u>Design</u> EDUs	Flow (mgd)
	///				

### 10. Five Year Projections: Major Interceptors \*

Name/Seg	gment	Limiting Section Capacity (GPD)	<u>Current</u> 2022	<u>2023</u>	Projected Po 2024	eak Flows (GPD) 2025	) <u>2026</u>	<u>2027</u>
		<i>HA</i>						
	* Attach	supporting documen	ntation.					
11.	Mitigatir	ng Measures:						
	proposed success of	jected flow exceeds and on-going effort of these mitigating necessary.	s to correct t	he potential o	verload for each	instance. Estir	nate the prol	oable
								<del></del>

#### B. **PUMPING STATIONS**

1. De	escription:				Pos	ce Main	
me/Number	<b>Location</b>	Caj <u>Existir</u>	pacity (GPD) ng <u>Ultimat</u> e	Metered (Yes/No)	* Length		Estimat Populat
cinahill	Marn S.	432,01	10 432,00	n No	80	) 4	240
erry Ln.	Cherry In.	439	200 432,00	)0 No	67 <sup>t</sup>	5 4	~13(
* Attach r	meter record summaries. I	Note plans for i	uture pumping sta	tion expansion			
	ve-Year Projections: Pu	-		•			
	Capacity (GPD)	Current 2022	<u>P</u> 2023	rojected Peak I 2024	Flows (GPD) 2025	2026	2027
Name	(OI D)	<u> 2022</u>	2023	2021	2025	2020	<u> ===</u>
Name	A						
Name ///	A						
Name //	A				L		
Name ///	<u>A</u>			· · · · · · · · · · · · · · · · · · ·			

<sup>\*</sup> Attach supporting data.

3.	Mitigating M	easures				
	proposed and	on-going efforts to	correct the poten	tial overload for	at any time during the each instance. Estimate tion. Use additional shee	five-year period, explain the the probable success of the transfer of the transfer of the transfer of the transfer of the transfer of the transfer of the transfer of the transfer of the transfer of the transfer of the transfer of the transfer of the transfer of the transfer of the transfer of the transfer of the transfer of the transfer of the transfer of the transfer of the transfer of the transfer of the transfer of the transfer of the transfer of the transfer of the transfer of the transfer of the transfer of the transfer of the transfer of the transfer of the transfer of the transfer of the transfer of the transfer of the transfer of the transfer of the transfer of the transfer of the transfer of the transfer of the transfer of the transfer of the transfer of the transfer of the transfer of the transfer of the transfer of the transfer of the transfer of the transfer of the transfer of the transfer of the transfer of the transfer of the transfer of the transfer of the transfer of the transfer of the transfer of the transfer of the transfer of the transfer of the transfer of the transfer of the transfer of the transfer of the transfer of the transfer of the transfer of the transfer of the transfer of the transfer of the transfer of the transfer of the transfer of the transfer of the transfer of the transfer of the transfer of the transfer of the transfer of the transfer of the transfer of the transfer of the transfer of the transfer of the transfer of the transfer of the transfer of the transfer of the transfer of the transfer of the transfer of the transfer of the transfer of the transfer of the transfer of the transfer of the transfer of the transfer of the transfer of the transfer of the transfer of the transfer of the transfer of the transfer of the transfer of the transfer of the transfer of the transfer of the transfer of the transfer of the transfer of the transfer of the transfer of the transfer of the transfer of the transfer of the transfer of the transfer of the transfer of the transfer of the tran
	R PITS * Number	<u>Location</u>	Size/Type **	Sensor ***	Connected Population (est.)	Flows (gpd) <a href="Peak/Average">Peak/Average</a>
MH	11 A	Clausen St	10"	Flodar	1300) 4550	350,000 /35,000

C.

<sup>\*</sup> Attach meter record summaries.

<sup>\*\*</sup> Weir, flume, pipe, etc.

<sup>\*\*\*</sup> Float, bubbler, sonar, etc.

#### D. OPERATION AND MAINTENANCE

Describe Routine Operation and Maintenance Procedures:
Sewer System: CCTV, Jetting, Root Cotting, Gruting, Great Removal
Pump Stations: Daily Faspections, Bi Weekly Claning, Enzyme Treatment
Meter Pits: No Moto Reading, Calibrating
The state of the state of the state of the state of the state of the state of the state of the state of the state of the state of the state of the state of the state of the state of the state of the state of the state of the state of the state of the state of the state of the state of the state of the state of the state of the state of the state of the state of the state of the state of the state of the state of the state of the state of the state of the state of the state of the state of the state of the state of the state of the state of the state of the state of the state of the state of the state of the state of the state of the state of the state of the state of the state of the state of the state of the state of the state of the state of the state of the state of the state of the state of the state of the state of the state of the state of the state of the state of the state of the state of the state of the state of the state of the state of the state of the state of the state of the state of the state of the state of the state of the state of the state of the state of the state of the state of the state of the state of the state of the state of the state of the state of the state of the state of the state of the state of the state of the state of the state of the state of the state of the state of the state of the state of the state of the state of the state of the state of the state of the state of the state of the state of the state of the state of the state of the state of the state of the state of the state of the state of the state of the state of the state of the state of the state of the state of the state of the state of the state of the state of the state of the state of the state of the state of the state of the state of the state of the state of the state of the state of the state of the state of the state of the state of the state of the state of the state of the state of the state of the state of the state of the state of the state of the state of the state of the state of the state of the s
Known Problem Areas:
Root Follow   Nature of Problem *   Corrective Measures Taken
Corease Commercial Property Jething

N. /A G 1	Sewer	Extension	PADEP	Equivalent I Connected	Owelling Units Total Planned		/ (gpd) ** ent/Design
Name/Area Served	Size	<u>Length</u>	Code No.	Connected	Total Flaimed	Cum	CIII/ D'OSIBI
——————————————————————————————————————						<u> </u>	
* Attach plan of sanitary	v sewer system detai	iling additions ma	de this year.				
	,		Ž				
** 1 Taninglant Develling	~ IInit (CDII) —	Gallona I	Oor Dozz				
** 1 Equivalent Dwellin						1.00	,
	g Unit (EDU) = erence between this l			1, Section A.1.,	please explain the	differenc	e.)
(If there is a diffe		EDU calculation a	and that on Page	1, Section A.1.,	please explain the	differenc	e.)
(If there is a difference of the image)  F. PROPOSED DI	erence between this levelopments ( PADEP <u>Curr</u>	EDU calculation a <b>Planning Modul</b>	and that on Page es) * Proposed E	Equivalent Dwell	ling Units		Flow
(If there is a diffe	erence between this l	EDU calculation a <b>Planning Modul</b>	and that on Page		ling Units 2026	difference 2027	
(If there is a difference of the image)  F. PROPOSED DI	erence between this levelopments ( PADEP <u>Curr</u>	EDU calculation a <b>Planning Modul</b>	and that on Page es) * Proposed E	Equivalent Dwell	ling Units		Flow
(If there is a difference of the control of the control of the control of the control of the control of the control of the control of the control of the control of the control of the control of the control of the control of the control of the control of the control of the control of the control of the control of the control of the control of the control of the control of the control of the control of the control of the control of the control of the control of the control of the control of the control of the control of the control of the control of the control of the control of the control of the control of the control of the control of the control of the control of the control of the control of the control of the control of the control of the control of the control of the control of the control of the control of the control of the control of the control of the control of the control of the control of the control of the control of the control of the control of the control of the control of the control of the control of the control of the control of the control of the control of the control of the control of the control of the control of the control of the control of the control of the control of the control of the control of the control of the control of the control of the control of the control of the control of the control of the control of the control of the control of the control of the control of the control of the control of the control of the control of the control of the control of the control of the control of the control of the control of the control of the control of the control of the control of the control of the control of the control of the control of the control of the control of the control of the control of the control of the control of the control of the control of the control of the control of the control of the control of the control of the control of the control of the control of the control of the control of the control of the control of the control of the control of the control of the con	EVELOPMENTS ( PADEP <u>Curr</u> Code No. 202	EDU calculation a Planning Modul rent 22 2023	and that on Page es) * Proposed E	Equivalent Dwell	ling Units 2026		Flow
(If there is a difference of the control of the control of the control of the control of the control of the control of the control of the control of the control of the control of the control of the control of the control of the control of the control of the control of the control of the control of the control of the control of the control of the control of the control of the control of the control of the control of the control of the control of the control of the control of the control of the control of the control of the control of the control of the control of the control of the control of the control of the control of the control of the control of the control of the control of the control of the control of the control of the control of the control of the control of the control of the control of the control of the control of the control of the control of the control of the control of the control of the control of the control of the control of the control of the control of the control of the control of the control of the control of the control of the control of the control of the control of the control of the control of the control of the control of the control of the control of the control of the control of the control of the control of the control of the control of the control of the control of the control of the control of the control of the control of the control of the control of the control of the control of the control of the control of the control of the control of the control of the control of the control of the control of the control of the control of the control of the control of the control of the control of the control of the control of the control of the control of the control of the control of the control of the control of the control of the control of the control of the control of the control of the control of the control of the control of the control of the control of the control of the control of the control of the control of the control of the control of the control of the control of the con	PADEP Curr Code No. 202	EDU calculation a Planning Modul rent 22 2023 3 7	es) *  Proposed F  2024	Equivalent Dwell 2025 5	ling Units 2026 3	2027	Flow (GPD) (J NC)
(If there is a difference of the control of the control of the control of the control of the control of the control of the control of the control of the control of the control of the control of the control of the control of the control of the control of the control of the control of the control of the control of the control of the control of the control of the control of the control of the control of the control of the control of the control of the control of the control of the control of the control of the control of the control of the control of the control of the control of the control of the control of the control of the control of the control of the control of the control of the control of the control of the control of the control of the control of the control of the control of the control of the control of the control of the control of the control of the control of the control of the control of the control of the control of the control of the control of the control of the control of the control of the control of the control of the control of the control of the control of the control of the control of the control of the control of the control of the control of the control of the control of the control of the control of the control of the control of the control of the control of the control of the control of the control of the control of the control of the control of the control of the control of the control of the control of the control of the control of the control of the control of the control of the control of the control of the control of the control of the control of the control of the control of the control of the control of the control of the control of the control of the control of the control of the control of the control of the control of the control of the control of the control of the control of the control of the control of the control of the control of the control of the control of the control of the control of the control of the control of the control of the control of the control of the con	EVELOPMENTS ( PADEP <u>Curr</u> Code No. 202	EDU calculation a Planning Modul rent 22 2023  37  7-ef	Proposed F 2024	Equivalent Dwell 2025 5	2026 3	2027	Flow
(If there is a difference of the control of the control of the control of the control of the control of the control of the control of the control of the control of the control of the control of the control of the control of the control of the control of the control of the control of the control of the control of the control of the control of the control of the control of the control of the control of the control of the control of the control of the control of the control of the control of the control of the control of the control of the control of the control of the control of the control of the control of the control of the control of the control of the control of the control of the control of the control of the control of the control of the control of the control of the control of the control of the control of the control of the control of the control of the control of the control of the control of the control of the control of the control of the control of the control of the control of the control of the control of the control of the control of the control of the control of the control of the control of the control of the control of the control of the control of the control of the control of the control of the control of the control of the control of the control of the control of the control of the control of the control of the control of the control of the control of the control of the control of the control of the control of the control of the control of the control of the control of the control of the control of the control of the control of the control of the control of the control of the control of the control of the control of the control of the control of the control of the control of the control of the control of the control of the control of the control of the control of the control of the control of the control of the control of the control of the control of the control of the control of the control of the control of the control of the control of the control of the control of the control of the con	PADEP Curr Code No. 202	EDU calculation a Planning Modul rent 22 2023 3 7	Proposed F 2024 5 0	Equivalent Dwell 2025 5	ling Units 2026 3	2027	Flow (GPD)

.

* Atı	tach plan of sanitary sewer system detailing proposed devel	opments.
** 1 I	Equivalent Dwelling Unit (EDU) = Gallons Per	Day
	(If there is a difference between this EDU calculation and	that on Page 1, Section A.1., please explain the difference.)
G.	CERTIFICATION	
	Prepared By:	Approved By (Municipal Contact):
	Signature:  Name:  Laven Softetu  Title:  Company:  Address:  SU Dinam St.  Hallywan PA (8055)	Signature:  Name:  Title:  Municipality:  Address:
	Phone No.: (210836-805)  E-mail: (344rta Whatntum water, or a)  Date: 2/172	Phone No.:  E-mail:  Date:

## **Industrial User Information Form**

Municipality: Hellertanh Brush Acthory.

<u>Industrial User</u>	<u>Address</u>	<u>Type of</u> <u>Manufacturing</u>	Flow (GPD)
NA			

## **2022 SEWER SYSTEM QUESTIONNAIRE**

Mun	icipality	y Name: <u>Lower</u>	Nazareth Tov	vnship (To Beth	lehem WWTP)		Date: <u>3/06/2023</u>
Curr	ent Alle	ocation: 2	230,000	GPD *			
Not	te: I	f any quest	ion is not	applicable,	please writ	e N/A. Do no	ot leave blank!
<b>A.</b>	SEW	ER SYSTEM DI	ETAILS				
	1.	Connected Hyo	draulic Loadin		,		
		Current 2022	<u>2023</u>	<u>Proj</u> <u>2024</u>	ected Flow 2025	<u>2026</u>	<u>2027</u>
		16,750 (10,041 <sup>1</sup>	1) 18,750	19,250	19,750	20,250	20,750
		<sup>1</sup> : Av	erage daily flo	ow rate as recorde	ed at Hanoverville	Road meter.	
		Number of Act	tual Connectio	ns at the End of 2	2022: 67 EDU		
		1 Equivalent D	welling Unit (	$EDU) = \underline{\qquad 250}$	Gallons Per Da	y	
	2.	Connected Org	ganic Loading	` '	ng/L or lb/day)		
		Current 2022	2023	<u>Proj</u> 2024	ected BOD5 2025	<u>2026</u>	2027
		N/A	N/A	N/A	N/A	N/A	N/A

3.	Connected P	opulation: * 2.8 pe	rsons/EDU				
	Current		Proje	cted Population	on		
	2022	<u>2023</u>	2024	<u>2025</u>	<u>202</u>	<u>26</u>	<u>2027</u>
	188	210	216	222	228	8	234
4.	Total Length	of System: *5,975	Feet				
5.	Range of Pip	e Sizes: Low Press	ure Sewer Syste	m (LPSS)			
	Smallest: 2 Largest: 3 I						
6.	Total Number	er of Manholes:	1				
7.	Construction	n Material:					
	Pipes:						
	Manholes:	Concrete					
8.	Combined S	ewers: N/A					
	Location:						
		otal System:					
		•					
9.	Major Inter	ceptors: N/A					
		Length	Pipe			<u>Design</u>	
<u>Na</u>	<u>me</u>	(Feet)	Diameter (In	ches)	Pop. Served	<u>EDUs</u>	Flow (mgd)

			,					
10.	Five Year	Projections: Maj	or Intercept	ors * N/A				
		Limiting Section	Current			eak Flows (GPI	•	
Name/Seg	gment	Capacity (GPD)	<u>2022</u>	<u>2023</u>	<u>2024</u>	<u>2025</u>	<u>2026</u>	<u>2027</u>
-								
	* Attach	supporting documer	itation.					
11.	Mitigatin	g Measures:						
11.	Miligatin	g Measures.						
	proposed	ected flow exceeds and on-going effort f these mitigating a eccessary.	s to correct t	the potential o	verload for eac	h instance. Est	imate the pro	bable
	N/	A						

B. <u>PUMPING STATIO</u>	ONS N/A						
1. Description:					Force l	Main	
Name/Number Location	<u>on</u>	Capacity ( Existing	GPD) <u>Ultimate</u>	Metered * (Yes/No)	Length (Feet)	Diameter (Inches)	Estimated Population
N/A							
* Attach meter record	summaries. Note p	lans for future p	umping station	n expansion.			
2. Five-Year Pro	ojections: Pumping	g Stations *					
Capaci Name (GPD		<u>rrent</u> 022 202		ected Peak Flow 024 20		<u>026</u>	2027
N/A			<del></del>				

· At	tach supporting da	ata.				
3.	Mitigating Me	asures				
	proposed and o	on-going efforts to	correct the potent	ial overload for e	any time during the five ach instance. Estimate the on. Use additional sheets in	e probable succe
	N/A					
				,		
			· · · · · · · · · · · · · · · · · · ·			
	<u> </u>					
<u>ME'I</u>	TER PITS *				Connected	Flows (gp
Mam	ne/Number	Location	Size/Type **	Sensor ***	Population (est.)	Peak/Ave
Nam						

#### D. OPERATION AND MAINTENANCE

Sewer System: Lov	w Pressure Sewer System maintained	by the City of Bethlehem
_	ne	
Meter Pits: <u>Me</u>	ter read remotely	
Known Problem Areas:	NONE	
<u>Location</u>	Nature of Problem *	Corrective Measures Taken

<sup>\*</sup> Attach meter record summaries.

<sup>\*\*</sup> Weir, flume, pipe, etc.

<sup>\*\*\*</sup> Float, bubbler, sonar, etc.

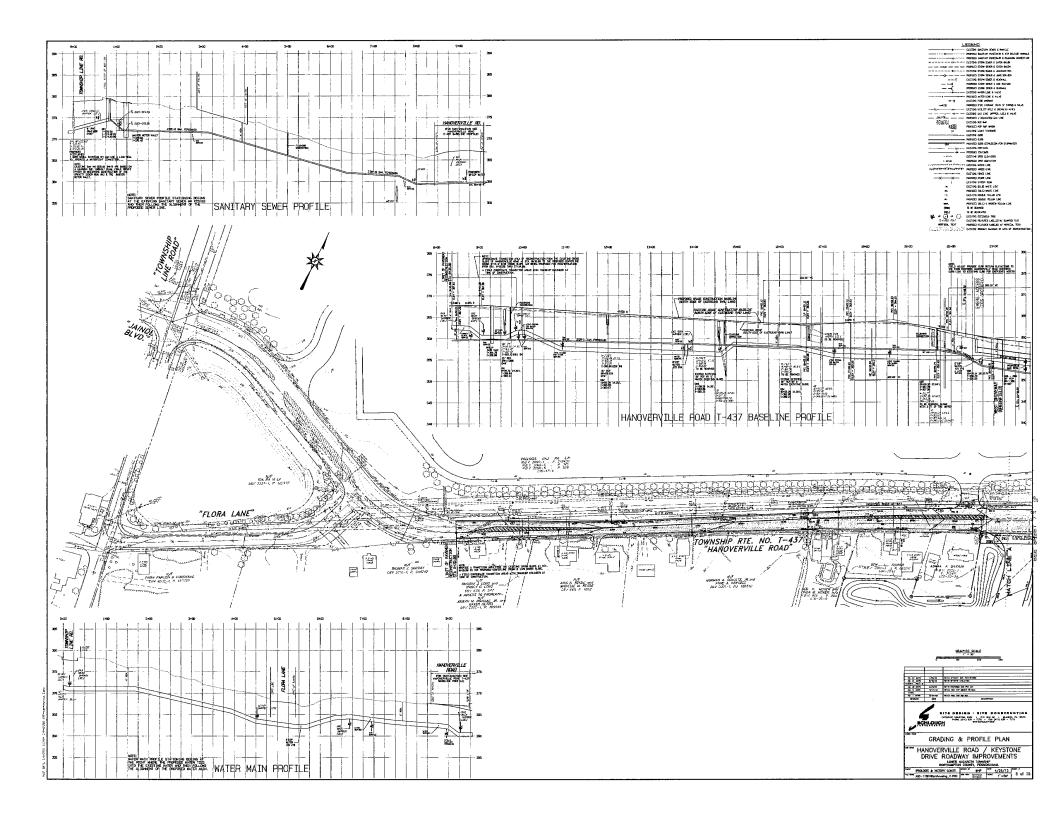
* Sur	charging, line bloc	kage, etc.						
E. <u>SANITARY</u>	SEWER EXTE	NSIONS	(2022 ONL)	<u>()</u> *				
Name/Area Served	Sew Size		Extension Length	PADEP Code No.	Equivalent I Connected	Owelling Units <u>Total Planned</u>		ow (gpd) ** urrent/Design
NONE								
* Attach plan of san	itary sewer system	n detailing	additions ma	de this year.				
** 1 Equivalent Dwe	elling Unit (EDU)	= 250	Gallons I	Per Day				
(If there is a	difference between	this EDU	calculation a	and that on Page	1, Section A. 1.	, please explain th	e differe	ence.)
F. PROPOSED	DEVELOPME	NTS (Plan	ning Modul	<u>es)</u> *				
Name/Area Served	PADEP <u>Code No.</u>	Current 2022	2023	Proposed E	quivalent Dwell 2025	ling Units 2026	2027	<u>Flow</u> ** (GPD)
Hanoverville Rd	2-48923126-3M	67	75	77	79	81	83	Total 20,750

* Att	ach plan of sani	tary sewer system detailing prop	posed developments.	
** 1 E	Equivalent Dwe	lling Unit (EDU) = 250	Gallons Per Day	
	•			Section A. 1. whose combine the difference
	(If there is a d	ifference between this EDU calc	culation and that on Page 1,	Section A. 1., please explain the difference.)
a	CEDOTEICA	TION		
G.	CERTIFICA	TION		
	Prepared By:		Approved By	(Municipal Contact):
	Signature:		Signature:	
	Name:	Benjamin Kutz, P.E.	Name:	Lori Stauffer
	Title:	Project Engineer	Title:	Manager
	Company:	Gilmore & Associates, Inc.	Municipality:	Lower Nazareth Twp.
	Address:	5100 Tilghman St, Suite 150	Address:	623 Municipal Drive
		Allentown, PA 18104		Nazareth, PA 18064
	Phone No.:	610-366-8064	Phone No.:	610-759-7434
	E-mail:	bkutz@gilmore-assoc.com	E-mail:	LStauffer@lowernazareth.com
	Date:		Date:	

## **Industrial User Information Form**

Municipality: Lower Nazareth Township

<u>Industrial User</u>	<u>Address</u>	<u>Type of</u> <u>Manufacturing</u>	Flow (GPD)
NONE			



#### **2022 SEWER SYSTEM QUESTIONNAIRE**

Municipality Name: Lower Saucon Township Date: February 13, 2023 **Current Allocation:** 664,875 GPD\* (See attached response) Note: If any question is not applicable, please write N/A. Do not leave blank! **SEWER SYSTEM DETAILS** A. Connected Hydraulic Loading (Flow): \* (GPD or MGD) (Total includes L Saucon Twp + some COB flows) 1. Projected Flow Current 2022 2023 2024 2025 2026 2027 LS Twp. ONLY: 238,751 238,800 249,400 255,700 240,100 241,600 Total Flow: 275,034 275,000 276,300 277,800 285,600 291,900 Number of Actual Connections at End of 2022: 2,034 (Lower Saucon Township) + 423 (City) 1 Equivalent Dwelling Unit (EDU) = 112 Gallons Per Day (Based on 2022 average daily (250 GPD/EDU is used for planning purposes) flow meter readings.) Connected Organic Loading (BOD5): \* (MG/L or LBS/DAY) (Calculation includes only Township connections) 2. Projected BOD5 Current 2022 2023 2024 2025 2026 2027 899 899 901 904 918 929 (BOD5 estimated: based on 0.17 LBS. BOD5 per person per day) Connected Population: \* (Equivalent population served - based on census data and water meter data) 3. Current Projected Population 2022 2027 2025 2023 2024 2026 LS Twp. ONLY: 5,288 5,288 5,317 5,398 5,463 5,301 Total Population: 6,388 6,388 6,417 6,497 6,562 6,401

4.	Total Length of S	ystem: *	149,370	Feet		
5.	Range of Pipe Siz	es: *				
	Smallest:	1-1/2	Inches (Creekside	e - Low pressure force	e main)	
	Largest:	18	Inches		* If estimated, ple	ease note.
6.	Total Number of	Manholes: *	725	-		
7.	Construction Mat	terial:				
	Pipes:	PVC & DIP (Gravity	) PVC & HDPE (	Force Mains)		
	Manholes:	Precast Concrete		<del>-</del>		
8.	Combined Sewers	s:				
	Location:	N	one	_		
	Percent of Total Sy	ystem:	0%	<u>-</u>		
9.	Major Intercepto					
Name		Length (Feet)	Pipe Diameter (Inches)	Pop. Served	<u>Design</u> EDU' <u>s</u>	Flow (MGD)
	er Interceptor	14,500	18	<u>1 бр. served</u> 4,943 (L S Twp)	3,420 **	2.22
DIACK TOTAL	эт тистосріот	14,000	10	1,100 (City of Beth.)		
				6,043 (Total)		
* Population	on estimated - base	d on 2020 census va	alue of 2.6 persons p	er EDU in Lower Sau	icon Township	
** Based o	on PA DEP Domesti	ic Wastewater Manu	al criteria of 250 GP	D/person for intercept	tor design	

4 · ·

#### 10. Five Year Projections: Major Interceptors \*

Limiting Section

	Capacity (GPD)	Current		Projected	Peak Flows (GPI	) (MGD)	
Name/Segment	(MGD)	2022	<u>2023</u>	<u>2024</u>	2025	<u>2026</u>	<u>2027</u>
Black River	2.22	0.851	1.031	1.036	1.042	1.071	1.095
(MH 6-7)							

<sup>\*</sup> The 2022 peak flow day was Apr. 8, 2022, during a 2.3-inch rain event preceded by 5 rain days in the previous week.

That day's interceptor flow was 3.31 times the 2022 annual average. Second to that was 2/4/22, a 1.6-inch rain event w/ frozen ground.

Future projections are based on a projected peak factor of 3.75, which should be very conservative for most years.

#### 11. Mitigating Measures:

<sup>\*</sup> Attach supporting documentation.

#### B. PUMPING STATIONS

#### 1. Description:

					- · ·		
		Capacit	Capacity (GPD)		Length	Diameter	Estimated
Nam	e/Number Location	<b>Existing</b>	<u>Ultimate</u>	(Yes/No)	(Feet)	(Inches)	<u>Population</u>
44	Skibo Road PS	96.000	432.000	Yes *	1,070	Two @ 4"	411
#1	• · · · · · · · · · · · · · · · · · · ·	,	,	n Creek Bridge - (	Canacity was ur	graded in 2015)	
#1	(Located on north side of S	,	,	on Creek Bridge - 0	Capacity was up	graded in 2015)	
#1	• · · · · · · · · · · · · · · · · · · ·	,	,	on Creek Bridge - (	Capacity was up	graded in 2015)	
#1  #2	• · · · · · · · · · · · · · · · · · · ·	,	,	on Creek Bridge - (	Capacity was up	graded in 2015) 1-1/2	120

<sup>\*</sup> Attach meter record summaries. Note plans for future pumping station expansion.

## 2. Five-Year Projections: Pumping Stations \*

			Current		Projec	cted Peak Flows (	(GPD)	
	<u>Name</u>	Capacity (GPD)	2022	<u>2023</u>	2024	<u>2025</u>	2026	<u>2027</u>
#1 -	Skibo Rd PS	96,000 (AVG)	22,480 *	22,480	22,480	35,700	35,700	35,700
		432,000 (Peak)	79,762 *	44,960	44,960	71,400	71,400	71,400
#2 -	Creekside	28,800 (AVG)	6,326 **	6,330	6,330	**	**	**
	Interim PS	31,680 (Peak)	10,566 **	12,660	12,660	**	**	**
	* Current avera	ge and peak daily flo	ow based on ope	erators' logs and	site visits, typica	lly 2-4 times per v	week.	
	** Interim pump	station is to be dec	ommissioned wh	en the permane	nt Creekside Are	a P.S. is built. An	iticipated in 2023	•

<sup>\*</sup> Attach supporting data.

3.	Mitigating	Measures:
----	------------	-----------

		cted peak flow exce										
		nd on-going efforts ating measures in el										
	mese mag	hese mitigating measures in eliminating the potential overload condition. Use additional sheets if necessary.										
METER I	<u>PITS</u>						<i>(</i> 1)					
Name/Nur	nber	Location	Size/Type **	Sensor ***	Connected Population (est.)	Flows <u>Peak/A</u>	(gpd) <u>verage</u>					
Saucon Cı	reek	MH 3	18" pipe	Ultrasonic/Radar	6,042	851,406	257,485					
Moravia S	treet	MH 803A	8" pipe *	Ultrasonic/Radar	346	23,675	11,636					
Daily flow	data tabulat	ions for the MH-3 a	nd Moravia Street	meters are attache	ed to this questionn	aire.						
* Palmer E	Bowlus Flum	e Insert located in r	nanhole channel.									

C.

<sup>\*</sup> Attach meter record summaries.

<sup>\*\*</sup> Weir, flume, pipe, etc.

<sup>\*\*\*</sup> Float, bubbler, sonar, etc.

#### D. <u>OPERATION AND MAINTENANCE</u>

#### 1. Describe Routine Operation and Maintenance Procedures:

Sewer System:	Periodic inspection of sewer line corridor & easements; TV inspection at trouble spots;
	quarterly jetting and flushing of trouble spots. Clearing debris, grease, etc. from the
	90-degree channel (Manhole 160) upstream of the Skibo Rd PS.
Pump Stations:	#1 Visual inspection & cleaning of strainer basket 3 times weekly; cleaning of vacuum bulbs
	and degreasing monthly; service ventilation and pumps every 3 months.
-	#2 Visual inspect & wash wet well weekly; pump out monthly. Re-fill Bio-Farm as needed.
Meter Pits:	Inspect and replace battery monthly; clean quarterly.

#### 2. Known Problem Areas:

Location	Nature of Problem *	Corrective Measures Taken
PS #2	Debris; Grease build-up	Installed removable basket screen;
		Installed Bio-Farm; service regularly
PS #2	Occasional high level alarm	Influent rate occasionally exceeds capacity.
		Wet well, MH's & sewers are deep enough
		to prevent overflows or lateral backups.
Saucon Valley Square &	Grease build-up	Inspect & jet clean sewers semi-annually;
Yianni's Taverna Restaurant		Installed pre-treatment in downstream MH
MH 489A	Low flow, sedimentation @ MH	Inspect & flush quarterly

<sup>\*</sup> Surcharging, line blockage, etc.

E. <u>SANITA</u>	SANITARY SEWER EXTENSIONS (2022 ONLY) *									
		Sewer	Extension	PADEP		Owelling Units	Flow (			
Name/Area Se	rved	<u>Size</u>	<u>Length</u>	Code No.	Connected	Total Planned	Curren	t/Design		
None										
_		<del> </del>	<del></del>							
					191					
* 1 Equivalent Dwe	lling Unit (EDU) =	= 250	_Gallons Per	Day	e 1, Section A.1	., please explain th	ne differenc	ee.)		
* 1 Equivalent Dwe	lling Unit (EDU) =	= 250 ween this EDU	_Gallons Per	Day  nd that on page	e 1, Section A.1	., please explain th	e differend	e.)		
* 1 Equivalent Dwe (If there  F. PROPO	lling Unit (EDU) =	= 250 ween this EDU	_Gallons Per	Day  nd that on page	e 1, Section A.1  1 Equivalent Dy  2025		e differenc 2027			
·	lling Unit (EDU) = is a difference betw  SED DEVELOPM  PADEP Code No.	= 250 ween this EDU MENTS (Plan Current 2022	Gallons Per Dicalculation and Modules  2023	Day  Ind that on page  The page of the page of the page of the page of the page of the page of the page of the page of the page of the page of the page of the page of the page of the page of the page of the page of the page of the page of the page of the page of the page of the page of the page of the page of the page of the page of the page of the page of the page of the page of the page of the page of the page of the page of the page of the page of the page of the page of the page of the page of the page of the page of the page of the page of the page of the page of the page of the page of the page of the page of the page of the page of the page of the page of the page of the page of the page of the page of the page of the page of the page of the page of the page of the page of the page of the page of the page of the page of the page of the page of the page of the page of the page of the page of the page of the page of the page of the page of the page of the page of the page of the page of the page of the page of the page of the page of the page of the page of the page of the page of the page of the page of the page of the page of the page of the page of the page of the page of the page of the page of the page of the page of the page of the page of the page of the page of the page of the page of the page of the page of the page of the page of the page of the page of the page of the page of the page of the page of the page of the page of the page of the page of the page of the page of the page of the page of the page of the page of the page of the page of the page of the page of the page of the page of the page of the page of the page of the page of the page of the page of the page of the page of the page of the page of the page of the page of the page of the page of the page of the page of the page of the page of the page of the page of the page of the page of the page of the page of the page of the page of the page of the page of the page of the page of the page of the page of the page of the page of the pag	l Equivalent Dy	velling Units		Flow **		
* 1 Equivalent Dwe (If there  F. PROPO Name/Area Served	lling Unit (EDU) = is a difference betw  SED DEVELOPM  PADEP Code No.	= 250 ween this EDU MENTS (Plan Current 2022	Gallons Per Dicalculation and Modules  2023	Day  Ind that on page  The page of the page of the page of the page of the page of the page of the page of the page of the page of the page of the page of the page of the page of the page of the page of the page of the page of the page of the page of the page of the page of the page of the page of the page of the page of the page of the page of the page of the page of the page of the page of the page of the page of the page of the page of the page of the page of the page of the page of the page of the page of the page of the page of the page of the page of the page of the page of the page of the page of the page of the page of the page of the page of the page of the page of the page of the page of the page of the page of the page of the page of the page of the page of the page of the page of the page of the page of the page of the page of the page of the page of the page of the page of the page of the page of the page of the page of the page of the page of the page of the page of the page of the page of the page of the page of the page of the page of the page of the page of the page of the page of the page of the page of the page of the page of the page of the page of the page of the page of the page of the page of the page of the page of the page of the page of the page of the page of the page of the page of the page of the page of the page of the page of the page of the page of the page of the page of the page of the page of the page of the page of the page of the page of the page of the page of the page of the page of the page of the page of the page of the page of the page of the page of the page of the page of the page of the page of the page of the page of the page of the page of the page of the page of the page of the page of the page of the page of the page of the page of the page of the page of the page of the page of the page of the page of the page of the page of the page of the page of the page of the page of the page of the page of the page of the page of the page of the page of the page of the pag	l Equivalent Dy	velling Units		Flow *		
* 1 Equivalent Dwe (If there  F. PROPO Name/Area Served	lling Unit (EDU) = is a difference betw  SED DEVELOPM  PADEP Code No. of approved or plar	= 250  ween this EDU  MENTS (Plan  Current 2022  nned developm	Gallons Per Dicalculation and Modules  2023  ments)	Day  nd that on page  1 *  Proposed 2024	l Equivalent Dy <u>2025</u>	velling Units 2026	2027	Flow **		
* 1 Equivalent Dwe (If there  F. PROPO Name/Area Served See attached table of	Iling Unit (EDU) = is a difference betw  SED DEVELOPM  PADEP Code No. of approved or plan	250  ween this EDU  MENTS (Plan  Current 2022  nned developm  urposes. Actu	Gallons Per Dicalculation and Modules  2023  ments)	Day  Indicate that on page  Proposed 2024  Der EDU serve	d Equivalent Dy 2025 d by the Lower	velling Units 2026 Saucon Authority	2027 sewer syst	Flow ** (GPD)		
* 1 Equivalent Dwe (If there  F. PROPO Name/Area Served See attached table of	Illing Unit (EDU) = is a difference betw  SED DEVELOPM  PADEP Code No. of approved or plan used for planning p	ween this EDU  MENTS (Plan  Current 2022  nned developm  urposes. Actu	Gallons Per Discount of Calculation and Calculation and Calculation and Calculation and Calculation and Calculation and Calculation and Calculation and Calculation and Calculation and Calculation and Calculation and Calculation and Calculation and Calculation and Calculation and Calculation and Calculation and Calculation and Calculation and Calculation and Calculation and Calculation and Calculation and Calculation and Calculation and Calculation and Calculation and Calculation and Calculation and Calculation and Calculation and Calculation and Calculation and Calculation and Calculation and Calculation and Calculation and Calculation and Calculation and Calculation and Calculation and Calculation and Calculation and Calculation and Calculation and Calculation and Calculation and Calculation and Calculation and Calculation and Calculation and Calculation and Calculation and Calculation and Calculation and Calculation and Calculation and Calculation and Calculation and Calculation and Calculation and Calculation and Calculation and Calculation and Calculation and Calculation and Calculation and Calculation and Calculation and Calculation and Calculation and Calculation and Calculation and Calculation and Calculation and Calculation and Calculation and Calculation and Calculation and Calculation and Calculation and Calculation and Calculation and Calculation and Calculation and Calculation and Calculation and Calculation and Calculation and Calculation and Calculation and Calculation and Calculation and Calculation and Calculation and Calculation and Calculation and Calculation and Calculation and Calculation and Calculation and Calculation and Calculation and Calculation and Calculation and Calculation and Calculation and Calculation and Calculation and Calculation and Calculation and Calculation and Calculation and Calculation and Calculation and Calculation and Calculation and Calculation and Calculation and Calculation and Calculation and Calculation and Calculation and Calculation and Calculation and Calcul	Day  Independent on page  Proposed 2024  Per EDU serve  2, the total dai	d Equivalent Dy 2025 d by the Lower	velling Units 2026 Saucon Authority	2027 sewer syst	Flow ** (GPD) em		

, •

* Attach	plan of sanita	ry sewer system detailing proposed developmen	its.	
** 1 Equ	ivalent Dwelli	ng Unit (EDU) = 250 Gallons Per Da	у	
	(If there is	a difference between this EDU calculation and	that on page 1, Section A.1.,	please explain the difference.)
G.	CERTIFIC	<u>CATION</u>		
	Prepared 1	<i>3y:</i>	Approved By	(Municipal Co <del>ntact):</del>
	Signature:	DBradley Jonet -	Signature:	ww EK
	Name:	J. Bradley Youst, P.E	Name:	William G. Ross
	Title:	Lower Saucon Authority Engineer	Title:	Administrator
	Company:	Hanover Engineering Associates, Inc.	Municipality:	Lower Saucon Authority
	Address:	252 Brodhead Rd., Suite 100	Address:	3706 Old Philadelphia Pike
		Bethlehem, PA 18017-8944		Bethlehem, PA 18015-5426
	Phone No.:	610-691-5644 fax: 610-691-6968	Phone No.:	610-317-3212 fax: 610-317-3216
	E-mail:	jbyoust@hanovereng.com	E-mail:	administrator@lowersauconauthority.org
	Date:	Feb. 14, 2023	Date:	2/14/2023

4 . . .

## <u>Industrial User Information Form</u>

Municipality:	Lower Saucon Township	

Industrial User	Address	Type of  Manufacturing	Flow (GPD)
NONE			

	Lower Saucon Authority Sewer Sy ved or Planned Subdivisions or Co				ith On lot Susta	me					<del></del>		
Appro	ved or Planned Subdivisions or Co	nnection of Ex		Proposed	iin On-ioi Syste	ms		Projec	ted Total N	lumber of	EDUs Con	nected	Future
Group	Subdivision/Area Served	PA DEP Code No.	Total Proposed EDUs	Flow (GPD)	EDUs Connected prior to 1-1-2022	EDUs Added 2022	EDUs Connected as of 12-31-2022	2023	2024	2025	2026	2027	Flow (GPD)
Α	Approved Developer Projects												
	Pheasant Run II	2-48924-032-3	39	9,750	37	0	37	37	37	38	38	39	500
	O'Brien Tract	2-48924-039-3	27	6,750	26	0	26	26	26	27	27	27	250
	Glen Meadow Subdivision	2-48924-099-3	4	1,000	2	1	3	3	3	4	4	4	250
	Greenwood Court	2-48924-109-3	8	2000	7	0	7	8	8	8	8	8	250
	Case Subdivision - S. end of North Drive	Approved	2	500	1	0	1	0	1	1	1	2	250
	Creekside Marketplace - Retail												<u> </u>
	(Interim transportation via HBA system)	Part II - 4802404	56	14,000	46	0	46	46	46	46	46	46	2,500
В	Municipal Sewer Extension Projects												
	Meadows Rd Area (Clarence, Viola, etc.)	N/A	43	10,750	36	0	36	37	37	38	38	39	1,750
	Applebutter Road	N/A	15	3,750	0	0	0	0	11	1	2	2	3,750
С	Developer Projects in Planning Phase												
	Tarrantino Property - Seidersville Road	Single Lot	1	250	0	0	0	0	1	1	1	1	250
	Motorcar Paint Protection, Old Phila, Pike	2 Apts. & Shop	5	1250	0	5	5	3	3	3	3	3	0
	Martin 3-Lot Subdivision - Hickory Hill Rd.	TBD	3	750	0	0	0	1	2	3	3	3	750
	John's Place	N/A	2	500	0	1	1	1	2	3	3	3	250
D	Miscellaneous Fill In												
	3759 Old Philadelphia Pike - fire; demolished	in 2015	-2										ļ
									-				<u> </u>
				-	32	0	32	32	32	32	32	32	8,000
			Growth and	<del></del>									
Е	Leithsville Study Area (FUTURE)	Existing EDUs	Fill-in										
	Hellertown Park Area	80	10	22,500	0	0	0	0	0	0	0	0	22,500
	Mary Ellen Convalescent Home (Weston)	30	22	13,000	0	0	0	0	0	0	30	52	13,000
	Polk Valley Road (Not Including Twp Park)	8	48	14,000	0	0	0	0	0	0	0	0	14,000
	Meadows Rd (along Creekside force main)												
	Creekside PS Service Area Sub-Totals	118	80	49,500									49,500
	(Final extent of service area and anticipated of	connection dates no	t yet known.)										
	Lower Saucon Township Subtotals:		401	100,250	187		194	194	199	205	236	261	51,750
	(Net annual increase):			GPD		7		0	5	6	31	25	GPD
			Proposed										
F	City of Bethlehem Treatment Allocation	DEP Code	EDUs										ļ
	All previously approved projects built out												<u> </u>
	No new projects pending												<u> </u>
	City of Bethlehem Subtotals:		0	0	0		0	0	0	0	0	0	
	(Net annual increase):					0		0	0	0	0	0	GPE
	TOTAL PLANNED EDUS (or GALLONS)		401	100,250			194	194	199	205	236	261	51,750
	Net projected increase: EDUs					7		0	5	6	31	25	GPC
	Net projected increase: GPD					1,750		0	1,250	1,500	7,750	6,250	



# 2022 SEWER SYSTEM QUESTIONNAIRE LOWER SAUCON TOWNSHIP

#### RESPONSE TO QUESTION REGARDING "CURRENT ALLOCATION"

The City of Bethlehem and Lower Saucon Township entered into a Sewer Service Agreement on July 1, 1975. This Sewer Service Agreement provided that the City of Bethlehem would accept and treat wastewater flows from Lower Saucon Township up to a rate of 654,900 gallons per day (0.6549 MGD). This Agreement was based upon a City of Bethlehem Treatment Plant capacity rating of 15.5 MGD.

The Township's capacity was adjusted by a three-party Wastewater Treatment Plant Allocation Agreement dated February 10, 1999, between the City of Bethlehem, Hellertown Borough Authority, and Lower Saucon Township. That agreement called for a transfer of 0.008975 MGD of treatment capacity from Hellertown to Lower Saucon Township to accommodate increased flows from a proposed expansion at the Saucon Valley School District Herman Campus.

A subsequent Amendment No. 1 to that three-party Wastewater Treatment Plant Allocation Agreement, dated May 21, 2003, called for an additional transfer of 0.001000 MGD from Hellertown's reserve to the Township. This amendment clarified the computation of each municipality's treatment allocation as being based on a WWTP capacity of 15.5 MGD.

	0.654900	MGD Original 1975 Allocation
	0.008975	MGD Increase, 1999
+	0.001000	MGD Increase, 2003
	0.664875	MGD Current Allocation

Lower Saucon Township's treatment allocation is, therefore, computed to be 0.664875 MGD, based on a WWTP capacity of 15.5 MGD. If the plant rating is subsequently increased, this value could be subject to change in accordance with the terms of the 1975 Sewer Service Agreement.



5KI	IBO RO	AD PUN	IP STA	TION R	UN TIME	DATA	& FLOW	CALCU	LATION	S - 2022	
	Pump 1	Pump 2		Pump 1	Pump 1	Pump 1	Pump 2	Pump 2	Pump 2	Total	Total
	Meter	Meter		Run Time	Gailons	Average	Run Time	Gallons	Average	Gallons	Average
Date	(hours)	(hours)	Days	(hours)	Pumped	Flow GPD	(hours)	Pumped	Flow GPD	Pumped	Flow GPD
12/31/21 8:38	1,563.30	1,624.90									,
1/4/22 8:40	1,566.60	1,627.90	4.00	3.30	58,410		3.00	53,100	13,270	111,510	27,868
1/6/22 10:32	1,567.10	1,629.50	2.08	0.50	8,850	4,259	1.60	28,320	13,630	37,170	17,889
1/10/22 8:23 1/12/22 8:56	1,570.80 1,572.30	1,632.30 1,633.30	3.91 2.02	3.70 1.50	65,490 26,550		2.80 1.00	49,560 17,700	12,674 8,750	115,050 44,250	29,421 21,874
1/14/22 9:03	1,573.70	1,634.90	2.02	1.40	24,780	12,360	1.60	28,320	14,126	53,100	26,486
1/17/22 8:42	1,575.90	1,636.90	2.99	2.20	38,940	13,043	2.00	35,400	11,858	74,340	24,901
1/21/22 13:48	1,579.00	1,640.00	4.21	3.10	54,870	13,026	3.10	54,870	13,026	109,740	26,051
1/24/22 13:44	1,581.00	1,642.30	3.00	2.00	35,400	11,811	2.30	40,710		76,110	25,394
1/26/22 10:09	1,582.30	1,643.60	1.85	1.30	23,010	12,433	1.30	23,010	12,433	46,020	24,866
1/28/22 9:05	1,583.50	1,644.90	1.96	1.20	21,240	10,861	1.30	23,010	11,766	44,250	22,628
2/2/22 8:47	1,587.10	1,648.10	4.99	3.60	63,720	12,776	3.20	56,640	11,356	120,360	
2/4/22 9:30	1,588.80	1,649.60	2.03	1.70	30,090	14,824	1.50	26,550	13,080	56,640	27,903
2/7/22 8:30	1,590.80	1,651.80	2.96	2.00	35,400	11,966	2.20	38,940	13,163	74,340	25,129
2/11/22 8:30	1,593.10 1,595.20	1,654.60 1,656.50	4.00 3.00	2.30 2.10	40,710 37,170	10,177 12,390	2.80 1.90	49,560 33,630	12,390	90,270	
2/14/22 8:30 2/16/22 13:00	1,595.20	1,658.00	2.19	1.50	26,550	12,390	1.50	26,550	11,210 12,137	70,800 53,100	<del></del>
2/18/22 11:20	1,598.10	1,659.20	1.93	1.40	24,780	12,137	1.20	21,240	11,002	46,020	· · ·
2/21/22 9:42	1,599,70	1,661.20	2.93	1.60	28,320		2.00	35,400		63,720	
2/23/22 9:31	1,601.20	1,662.50	1.99	1.50	26,550	<del></del>	1.30	23,010		49,560	
2/28/22 13:00	1,604.90	1,665.90	5.15	3.70	65,490	12,729	3.40	60,180	11,696	125,670	24,425
3/4/22 9:36	1,607.20	1,668.00	3.86	2.30	40,710		2.10	37,170		77,880	20,185
								LSA files			,
5/13/22 10:14	1,654.80	1,711.80	70.03	47.60	842,520	<del></del>	43.80	775,260		1,617,780	
5/27/22 9:48	1,664.00	1,720.30	13.98	9.20	162,840	<del> </del>		150,450			
6/2/22 14:03 6/9/22 15:20	1,668.20 1,672.50	1,723.90 1,728.70	6.18 7.05	4.20 4.30	74,340 76,110			63,720 84,960		138,060 161,070	
6/16/22 13:20	1,677.20	1,732.80	6.92	4.70	83,190	· · · · · · · · · · · · · · · · · · ·	4.10	72,570	,	155,760	<del></del>
6/23/22 12:00	1,680.60	1,737.30	6.94	3.40	60,180	<u> </u>		79,650		139,830	· · · · · ·
6/28/22 8:30	1,680.90	1,742.60	4.85	0.30	5,310			93,810		99,120	
6/30/22 8:30	1,682.00	1,743.70	2.00	1.10	19,470			19,470	9,735	38,940	19,470
7/4/22 10:10	1,684.40	1,745.90	4.07	2.40	42,480	10,439	2.20	38,940		81,420	
7/7/22 10:12	1,686.10	1,747.80	3.00	1.70	30,090	<del>(</del>		33,630		<del> </del>	<del> </del>
7/11/22 7:52	1,688.50	1,750.00	3.90	2.40	42,480	· · · · · ·	1	38,940		81,420	
7/14/22 12:15	1,690.60	1,751.90	3.18	2.10	37,170	<del>(</del>	<del> </del>	33,630		70,800	
7/18/22 8:49 7/19/22 12:00	1,692.70 1,693.20	1,754.20 1,755.00	3.86 1.13	2.10 0.50	37,170 8,850		2.30 0.80	40,710 14,160		77,880 23,010	
7/21/22 12:00	1,694.50	1,756.10	1.13	1.30	23,010		1.10	19,470		42,480	
7/28/22 9:13	1,698.80	1,760.10	6.89	4.30	76,110	<del></del>	<del> </del>	70,800		146,910	
8/4/22 13:25	1,702.50	1,764.40	7.18	3.70	65,490	<del></del>		76,110		141,600	<del> </del>
8/8/22 8:45	1,703.50	1,767.70	3.81	1.00	17,700		3.30	58,410			
8/11/22 12:20	1,705.40		3.15	1.90	33,630			37,170			
8/22/22 10:47		1,775.70	10.94	5.80	102,660			104,430			
8/25/22 13:52	1,713.20	1,777.30	3.13	2.00	35,400			28,320			
8/29/22 14:47	1,715.30		4.04	2.10	37,170			37,170			
9/1/22 11:00 9/16/22 11:45	1,716.50 1,725.20	1,781.20 1,789.20	2.84 15.03	1.20 8.70	21,240 153,990			31,860 141,600			<u> </u>
9/23/22 9:47	1,728.90	1,789.20	6.92	3.70	65,490			65,490			
9/26/22 13:15	1,730.50	1,794.60	3.14	1.60	28,320			30,090			<del></del>
9/30/22 8:40	1,732.30	1,796.60	3.81	1.80	31,860	ļ		35,400	<del></del>		
10/6/22 14:50	1,736.10	1,800.00	6.26	3.80	67,260			60,180			
10/7/22 11:11	1,736.50		0.85	0.40	7,080	8,350	0,50	8,850	10,437	15,930	18,787
10/14/22 10:00	1,740.60		6.95	4.10	72,570			67,260			
10/17/22 8:40	1,742.20		2.94	1.60	28,320	-,		28,320			<u>, , , , , , , , , , , , , , , , , , , </u>
	1,744.40		4.00	2.20	38,940			38,940	<del></del>		<del></del>
10/26/22 10:47	1,747.20	<u> </u>	5.09	2.80	49,560 21,240			51,330		<del></del>	<del></del>
10/28/22 12:25 10/31/22 10:24	1,748.40		2.07 2.92	1.20 2.20	38,940			19,470 58,410		<u> </u>	
11/4/22 10:13	1,752.70		3.99	2.20	37,170			38,940			
11/7/22 8:02		1,821.40	2.91	2.00	35,400	<del></del>		67,260	<del></del>		
11/9/22 8:36	1,755.80		2.02	1.10	19,470			19,470			· · · · · · · · · · · · · · · · · · ·

sk	IBO RO	AD PUN	/IP STA	TION R	UN TIME	DATA	& FLOW	CALCU	LATION	S - 2022	
	Pump 1	Pump 2		Pump 1	Pump 1	Pump 1	Pump 2	Pump 2	Pump 2	Total	Total
	Meter	Meter		Run Time	Gallons	Average	Run Time	Gallons	Average	Gallons	Average
Date	(hours)	(hours)	Days	(hours)	Pumped	Flow GPD	(hours)	Pumped	Flow GPD	Pumped	Flow GPD
11/11/22 8:00	1,757.50	1,829.70	1.98	1.70	30,090		7.20	127,440		157,530	79,762
		Pump #2 Pr		e - High Pur	np #2 runtim	e artificially	inflates cor	nputed aver	age flow		
11/16/22 8:30	1,759.00	1,834.00	5.02	1.50	26,550	5,288	4.30	76,110	15,159	102,660	20,447
11/18/22 10:20	1,760.20	1,835.10	2.08	1.20	21,240	10,229	1.10	19,470	9,377	40,710	19,606
11/21/22 9:21	1,761.90	1,837.00	2.96	1.70	30,090	10,169	1.90	33,630	11,365	63,720	21,534
11/23/22 9:30	1,763.20	1,838.20	2.01	1.30	23,010	11,469	1.20	21,240	10,587	44,250	22,056
11/28/22 8:40	1,766.90	1,841.50	4.97	3.70	65,490	13,190	3.30	58,410	11,764	123,900	24,953
11/30/22 8:11	1,768.30	1,842.80	1.98	1.40	24,780	12,516	1.30	23,010	11,622	47,790	24,138
12/2/22 8:30	1,769.40	1,844.10	2.01	1.10	19,470	9,671	1.30	23,010	11,430	42,480	21,101
12/5/22 8:40	1,771.30	1,846.00	3.01	1.90	33,630	11,184	1.90	33,630	11,184	67,260	22,368
12/7/22 8:49	1,772.70	1,847.30	2.01	1.40	24,780	12,351	1.30	23,010	11,469	47,790	23,821
12/9/22 8:00	1,773.80	1,848.40	1.97	1.10	19,470	9,903	1.10	19,470	9,903	38,940	19,807
12/12/22 10:06	1,776.00	1,850.30	3.09	2.20	38,940	12,612	1.90	33,630	10,892	72,570	23,504
12/14/22 9:37	1,777.30	1,851.50	1.98	1.30	23,010	11,622	1.20	21,240	10,728	44,250	22,350
12/16/22 10:00	1,778.60	1,852.90	2.02	1.30	23,010		1.40	24,780	12,292	47,790	23,706
12/18/22 10:00	1,780.50	1,855.10	2.00	1.90	33,630	16,815	2.20	38,940	19,470	72,570	36,285
12/21/22 9:42	1,781.80	1,856.50	2.99	1.30	23,010	7,702	1.40	24,780	8,295	47,790	15,997
12/23/22 8:23	1,783.30	1,857.80	1.95	1.50	26,550	13,649	1.30	23,010	11,829	49,560	25,479
12/28/22 9:00	1,787.30	1,861.50	5.03	4.00	70,800	14,088	3.70	65,490	13,031	136,290	27,119
12/30/22 8:40	1,788.80	1,862.90	1.99	1.50	26,550	13,368	1.40	24,780	12,477	51,330	25,844
	Grand	Totals	364.00	226	3,991,350	10,965	238	4,212,600	11,573	8,203,950	22,538
					-						

CI	REEKSII	DE PUM	IP STA	TION RU	JN TIME	DATA 8	FLOW	CALCU	ATION	S - 2022	
	Pump 1	Pump 2		Pump 1	Pump 1	Pump 1	Pump 2	Pump 2	Pump 2	Total	Total
	Meter	Meter		Run Time	Gallons	Average	Run Time	Gallons	Average	Gallons	Average
Date	(hours)	(hours)	Days	(hours)	Pumped	Flow GPD	(hours)	Pumped	Flow GPD	Pumped	Flow GPD
1/17/22 9:00	16,088.76	18,667.72									
1/19/22 10:25	16,088.77	18,674.46	2.06	0.01	12	6		8,088	3,928	8,100	3,934
1/20/22 9:46	16,088.82		0.97	0.05	60	62	3.3	3,960	4,070	4,020	4,132
1/28/22 8:26	16,101.83		7.94	13.01	15,612	1,965	21.81	26,172	3,294	41,784	5,260
2/2/22 9:02	16,113.79		5.02	11.96	14,352	2,856		5,748	1,144	20,100	4,000
2/11/22 8:46	16,132.48		8.99	18.69	22,428	2,495		16,932	1,884	39,360	
2/18/22 13:12	16,148.83		7.18	16.35	19,620	2,731	11.99	14,388	2,003	34,008	4,733
3/4/22 9:46	16,178.13		13.86	29.3	35,160		26.71	32,052	2,313	67,212	4,850
3/11/22 9:21	16,196.49		6.98	18.36	22,032	3,155	14.78	17,736	2,540	39,768	5,695
3/18/22 13:02	16,214.50		7.15	18.01	21,612		15.06	18,072	2,526	39,684	5,548
3/21/22 13:35	16,228.52		3.02	14.02	16,824		11.63	13,956	4,617	30,780	10,182
3/25/22 8:19	16,237.91	18,805.33	3.78	9.39	11,268	2,981	6.69	8,028	2,123	19,296	5,104
4/1/22 9:30	16,251.23		7.05	13.32	15,984	2,267	12.58	15,096		31,080	4,409
4/8/22 9:22	16,265.96	18,832.32	6.99	14.73	17,676	2,527	14.41	17,292	2,472	34,968	
4/29/22 11:00	16,308.10		21.07	42.14	50,568	2,400		46,860	2,224	97,428	4,624
5/13/22 8:31	16,338.98		13.90	30.88	37,056	· · · · · · · · · · · · · · · · · · ·	27.34	32,808	2,361	69,864	5,027
5/20/22 8:33	16,360.82		7.00	21.84	26,208	3,743	16.56	19,872	2,838	46,080	6,582
5/27/22 8:44	16,377.73		7.01	16.91	20,292			23,652	3,375	43,944	6,271
6/2/22 13:50	16,394.16		6.21	16.43	19,716		14.76	17,712	2,851	37,428	6,025
6/9/22 14:20	16,412.76		7.02	18.6	22,320		17.67	21,204	3,020	43,524	6,199
6/16/22 10:57	,	18,982.10	6.86	15.7	18,840		14.69	17,628	2,570	36,468	
6/30/22 8:00		19,015.82	13.88	35.82	42,984	3,097	33.72	40,464	2,916		
7/7/22 9:36	16,482.71		7.07	18.43	22,116			19,668	2,783	41,784	5,913
7/18/22 11:59	16,514.06		11.10	31.35	37,620	<del>                                     </del>		33,084	2,981	70,704	6,370
7/28/22 9:00	16,555.89	19,084.21	9.88	41.83	50,196		24.43	29,316	2,969	79,512	8,051
8/11/22 11:18	16,629.04		14.10	73.15	87,780	6,227	44.27	53,124		140,904	9,996
8/22/22 14:12 9/16/22 9:31	16,679.82		11.12	50.78	60,936	5,479	32.24	38,688	3,479	99,624	8,958
	16,774.24		24.80	94.42	113,304	4,568	85.89	103,068	4,155	216,372	<del></del>
9/23/22 10:00 10/14/22 9:30	16,781.99 16,793.07		7.02 20.98	7.75 11.08	9,300	1,325	36.1	43,320	6,171	52,620	7,496
10/20/22 9:00		19,372.63	5.98	20.5	13,296		89.92	107,904	1	121,200	
10/21/22 10:30					24,600		13.63	16,356		40,956	
11/4/22 8:52	16,867.94		1.06 13.93	3.57	4,284	·	2.7	3,240	3,049	7,524	7,081
11/11/22 10:15			7.06	50.8	60,960	4,376	<u> </u>	38,928	2,794	99,888	7,170
11/14/22 8:19	16,904.53		2.92	36.59 11.04	43,908	6,221	25.55	30,660	4,344	74,568	
11/16/22 8:40	16,920.83		2.92		13,248	4,538	7.26	8,712	2,984	21,960	
11/18/22 9:53	16,926.97		2.01	5.26 6.14	6,312 7,368	3,133	3	3,600	1,787	9,912	4,920
11/21/22 9:38	16,935.35		2.05	8.38	10,056	3,593 3,364	4.33 5.53	5,196	2,534	12,564	6,127
11/23/22 9:56	16,941.39		2.99	6.04	7,248	·	3.73	6,636	2,220	16,692	5,583
11/28/22 8:07	16,955.73		4.92	14.34	17,248	3,601		4,476	2,224	11,724	5,826
11/30/22 8:20	16,961.13		2.01	5.4	6,480	3,495 3,225	9.03 3.47	10,836	2,201 2,073	28,044	5,695
12/2/22 8:40			2.01	5.52	6,624			4,164 4,284		10,644 10,908	
	16,966.65		3.01	9.2	11,040			4,284 7,896		18,936	
12/6/22 11:15			1.10	2.89	3,468	<del></del>		2,496			
12/7/22 9:11	16,981.38		0.91	2.69	3,468	3,149		2,496		5,964 5,172	5,415 5,659
	16,987.38		1.97	6	7,200		·	5,280		12,480	
12/12/22 10:15			3.07	8.77	10,524	3,425		7,500		18,024	6,330 5,865
12/14/22 9:16			1.96	5.54	6,648	3,425	3.63	4,356	2,441	11,004	
12/16/22 10:00			2.03	5.74	6,888	3,394		4,356	2,224	11,004	
			2.03	9.31	11,172						5,520
			2.94	5.61	6,732	3,794 3,320		6,624	,	17,796	6,044
12/23/22 8:30			1.97	6.49	7,788	<u> </u>		4,104		10,836	5,344
	17,020.64		5.01	11.8		3,963 2,824	1.36	1,632	830	9,420	4,793
12/30/22 8:35	17,040.64		1.97	6.49	14,160 7,788		10.82	12,984 1,632	2,590	27,144	5,414
12130122 0.33						3,963	1.36	<del></del>	830	9,420	4,793
	Grand	Olais	346.96	958	1,150,044	3,315	870	1,043,808	3,008	2,193,852	6,323

SEWER FLOW CALCULATOR MIT TO SAUGON CREEKING W21	MH3 Q1 2022	MH3 Q2 2022	MH3 Q3 2022	MH3 Q4 2022
### CANA CAPENT   1	FEB MAR SI SUMMARY  21443.521 21337.77  21443.521 21417.23 1  21443.521 22417.23 1  21443.521 22417.23 1  21443.521 22417.23 1  21443.521 22417.23 1  21443.521 22417.23 1  21443.521 22417.23 1  21443.521 22417.23 1  21443.521 22417.23 1  21443.521 24417.23 1  21443.521 24417.23 1  21443.521 24417.23 1  21443.521 24417.23 1  21443.521 24417.23 1  21443.521 24417.23 1  21443.521 24417.23 1  21443.521 24417.23 1  21443.521 24417.23 1  21443.521 24417.23 1  21443.521 24417.23 1  21443.521 24417.23 1  21443.521 24417.23 1  21443.521 24417.23 1  21443.521 24417.23 1  21443.521 24417.23 1  21443.521 24417.23 1  21443.521 24417.23 1  21443.521 24417.23 1  21443.521 24417.23 1  21443.521 24417.23 1  21443.521 24417.23 1  21443.521 24417.23 1  21443.521 24417.23 1  21443.521 24417.23 1  21443.521 24417.23 1  21443.521 24417.23 1  21443.521 24417.23 1  21443.521 24417.33 1  21443.521 24417.33 1  21443.521 24417.33 1  21443.521 24417.33 1  21443.521 24417.33 1  21443.521 24417.33 1  21443.521 24417.33 1  21443.521 24417.33 1  21443.521 24417.33 1  21443.521 24417.33 1  21443.521 24417.33 1  21443.521 24417.33 1  21443.521 24417.33 1  21443.521 24417.33 1  21443.521 24417.33 1  21443.521 24417.33 1  21443.521 24417.33 1  21443.521 24417.33 1  21443.521 24417.33 1  21443.521 24417.33 1  21443.521 24417.33 1  21443.521 24417.33 1  21443.521 24417.33 1  21443.521 24417.33 1  21443.521 24417.33 1  21443.521 24417.33 1  21443.521 24417.33 1  21443.521 24417.33 1  21443.521 24417.33 1  21443.521 24417.33 1  21443.521 24417.33 1  21443.521 24417.33 1  21443.521 24417.33 1  21443.521 24417.33 1  21443.521 24417.33 1  21443.521 24417.33 1  21443.521 24417.33 1  21443.521 24417.33 1  21443.521 24417.33 1  21443.521 24417.33 1  21443.521 24417.33 1  21443.521 24417.33 1  21443.521 24417.33 1  21443.521 24417.33 1  21443.521 24417.33 1  21443.521 24417.33 1  21443.521 24417.33 1  21443.521 24417.33 1  21443.521 24417.33 1  21443.521 24417.33 1  21443.521 24417.33 1  21443.521 24417.33 1  21443.521 24417.33 1  21443.521 24417.33 1  2144	HALLE BUILD TO SEPECT		COLUMNAY    PRESENT   PRESENT   PRESENT
TOTAL FLOW: VALID READS 7.724.231  AND FLOW PER DAY (EXTENDED) 31  AND FLOW PER DAY (EXTENDED) 324.673  THE OF PER DAY (EXTENDED) 324.673  THE OF PER DAY (EXTENDED) 324.673  TOTAL FLOW PER MAKE FOR QUARTER MANIMUM TOTAL DALLY FLOW (OVER 24 HR 310.732  MINIMUM TOTAL DALLY FLOW (OVER 24 HR 317.733)  AVERAGE DALLY FLOW 324.673	7,24,477   7,12,431   7,46,7,432   24   35   90   251,353   271,467   241,445   361,353   271,467   241,445   361,353   241,445   361,353   241,445   361,353   241,445   361,353   241,445   361,353   241,457   361,353   241,457   361,353   241,457   361,353   241,457   361,353   241,457   361,353   241,457   361,353   241,457   361,353   241,457   361,353   241,457   361,353   241,457   361,353   241,457   361,353   361,353   361,353   361,353   361,353   361,353   361,353   361,353   361,353   361,353   361,353   361,353   361,353   361,353   361,353   361,353   361,353   361,353   361,353   361,353   361,353   361,353   361,353   361,353   361,353   361,353   361,353   361,353   361,353   361,353   361,353   361,353   361,353   361,353   361,353   361,353   361,353   361,353   361,353   361,353   361,353   361,353   361,353   361,353   361,353   361,353   361,353   361,353   361,353   361,353   361,353   361,353   361,353   361,353   361,353   361,353   361,353   361,353   361,353   361,353   361,353   361,353   361,353   361,353   361,353   361,353   361,353   361,353   361,353   361,353   361,353   361,353   361,353   361,353   361,353   361,353   361,353   361,353   361,353   361,353   361,353   361,353   361,353   361,353   361,353   361,353   361,353   361,353   361,353   361,353   361,353   361,353   361,353   361,353   361,353   361,353   361,353   361,353   361,353   361,353   361,353   361,353   361,353   361,353   361,353   361,353   361,353   361,353   361,353   361,353   361,353   361,353   361,353   361,353   361,353   361,353   361,353   361,353   361,353   361,353   361,353   361,353   361,353   361,353   361,353   361,353   361,353   361,353   361,353   361,353   361,353   361,353   361,353   361,353   361,353   361,353   361,353   361,353   361,353   361,353   361,353   361,353   361,353   361,353   361,353   361,353   361,353   361,353   361,353   361,353   361,353   361,353   361,353   361,353   361,353   361,353   361,353   361,353   361,353   361,353   361,353   361,353   361,353   361,	\$\frac{1462,164}{200} \ \begin{small}{\ \text{2.164} \\ \tex	31 31 30 32 229,522 237,865 234,887 234,183 31 31 30 32 7,115,285 7,376,917 7,045,605	\$599.644 7566,0344 9.185,917 22.218.535 31 30 31 31 30 31 32 177.402 255,035 266,322 277.854 31 30 31 31 32 31 32 5.535,644 7.507.684 3.185,977 215,235 256,037 235,444 277.402 250,037 235,444 277.402 250,037 235,444
SEWER FLOW CALCULATOR MOVAVAS/PHRE	MORAVIA ST. Q1 2022	MORAVIA ST. Q2 2022	MORAVIA ST. Q3 2022	MORAVIA ST. Q4 2022
			Q3 2022	
RAIN EVENT   1441181   156417   13716   13716   13716   13716   13716   13716   13716   13716   13716   13716   13716   13716   13716   13716   13716   13716   13716   13716   13716   13716   13716   13716   13716   13716   13716   13716   13716   13716   13716   13716   13716   13716   13716   13716   13716   13716   13716   13716   13716   13716   13716   13716   13716   13716   13716   13716   13716   13716   13716   13716   13716   13716   13716   13716   13716   13716   13716   13716   13716   13716   13716   13716   13716   13716   13716   13716   13716   13716   13716   13716   13716   13716   13716   13716   13716   13716   13716   13716   13716   13716   13716   13716   13716   13716   13716   13716   13716   13716   13716   13716   13716   13716   13716   13716   13716   13716   13716   13716   13716   13716   13716   13716   13716   13716   13716   13716   13716   13716   13716   13716   13716   13716   13716   13716   13716   13716   13716   13716   13716   13716   13716   13716   13716   13716   13716   13716   13716   13716   13716   13716   13716   13716   13716   13716   13716   13716   13716   13716   13716   13716   13716   13716   13716   13716   13716   13716   13716   13716   13716   13716   13716   13716   13716   13716   13716   13716   13716   13716   13716   13716   13716   13716   13716   13716   13716   13716   13716   13716   13716   13716   13716   13716   13716   13716   13716   13716   13716   13716   13716   13716   13716   13716   13716   13716   13716   13716   13716   13716   13716   13716   13716   13716   13716   13716   13716   13716   13716   13716   13716   13716   13716   13716   13716   13716   13716   13716   13716   13716   13716   13716   13716   13716   13716   13716   13716   13716   13716   13716   13716   13716   13716   13716   13716   13716   13716   13716   13716   13716   13716   13716   13716   13716   13716   13716   13716   13716   13716   13716   13716   13716   13716   13716   13716   13716   13716   13716   13716   13716   13716   13716   13716   13716	Q1 2022  FEB MAR GIEUMMARY 1007.51 S03.23  508.73 S03.23  1007.52 S03.23  1007.53 S03.23  1007.53 S03.23  1007.53 S03.23  1007.53 S03.23  1007.53 S03.23  1007.53 S03.23  1007.53 S03.23  1007.53 S03.23  1007.53 S03.23  1007.53 S03.23  1007.53 S03.23  1007.53 S03.23  1007.53 S03.23  1007.53 S03.23  1007.53 S03.23  1007.53 S03.23  1007.53 S03.23  1007.53 S03.23  1007.53 S03.23  1007.53 S03.23  1007.53 S03.23  1007.53 S03.23  1007.53 S03.23  1007.53 S03.23  1007.53 S03.23  1007.53 S03.23  1007.53 S03.23  1007.53 S03.23  1007.53 S03.23  1007.53 S03.23  1007.53 S03.23  1007.53 S03.23  1007.53 S03.23  1007.53 S03.23  1007.53 S03.23  1007.53 S03.23  1007.53 S03.23  1007.53 S03.23  1007.53 S03.23  1007.53 S03.23  1007.53 S03.23  1007.53 S03.23  1007.53 S03.23  1007.53 S03.23  1007.53 S03.23  1007.54 S03.23  1007.55 S03.23  1007.55 S03.23  1007.55 S03.23  1007.55 S03.23  1007.55 S03.23  1007.55 S03.23  1007.55 S03.23  1007.55 S03.23  1007.55 S03.23  1007.55 S03.23  1007.55 S03.23  1007.55 S03.23  1007.55 S03.23  1007.55 S03.23  1007.55 S03.23  1007.55 S03.23  1007.55 S03.23  1007.55 S03.23  1007.55 S03.23  1007.55 S03.23  1007.55 S03.23  1007.55 S03.23  1007.55 S03.23  1007.55 S03.23  1007.55 S03.23  1007.55 S03.23  1007.55 S03.23  1007.55 S03.23  1007.55 S03.23  1007.55 S03.23  1007.55 S03.23  1007.55 S03.23  1007.55 S03.23  1007.55 S03.23  1007.55 S03.23  1007.55 S03.23  1007.55 S03.23  1007.55 S03.23  1007.55 S03.23  1007.55 S03.23  1007.55 S03.23  1007.55 S03.23  1007.55 S03.23  1007.55 S03.23  1007.55 S03.23  1007.55 S03.23  1007.55 S03.23  1007.55 S03.23  1007.55 S03.23  1007.55 S03.23  1007.55 S03.23  1007.55 S03.23  1007.55 S03.23  1007.55 S03.23  1007.55 S03.23  1007.55 S03.23  1007.55 S03.23  1007.55 S03.23  1007.55 S03.23  1007.55 S03.23  1007.55 S03.23  1007.55 S03.23  1007.55 S03.23  1007.55 S03.23  1007.55 S03.23  1007.55 S03.23  1007.55 S03.23  1007.55 S03.23  1007.55 S03.23  1007.55 S03.23  1007.55 S03.23  1007.55 S03.23  1007.55 S03.23  1007.55 S03.23  1007.55 S03.23  1007.55 S03.23  1007.55 S03.23  1007	Q2 2022  APR MAY JUN Q2 SUMMAR!  11972-94 1098-84 10972.37  11717-59 15187-34 10972.37  11971-74 1098-84 10972.37  11971-74 1098-85 1198-25  11081-32 11098-51 13383.37  11081-32 11098-51 13383.37  11081-32 11098-51 13383.37  11081-33 11098-51 13383.37  11081-34 10973-16 13383.37  11081-35 1098-51 13383.37  11081-35 1098-51 13383.37  11081-35 1098-51 13383.37  11081-35 1098-51 13383.37  11081-35 1098-51 13383.37  11081-35 1098-51 13383.37  11081-35 1098-51 13383.37  11081-35 1098-51 13383.37  11081-35 1098-51 13383.37  11081-35 1098-51 13383.37  11081-35 1098-51 13383.37  11081-35 1098-51 13383.37  11081-35 1098-51 13383.37  11081-35 1098-51 13383.37  11081-35 1098-51 13383.37  11081-35 1098-51 13383.37  11081-35 1098-51 13383.37  11081-35 1098-51 13383.37  11081-35 1098-51 13383.37  11081-35 1098-51 13383.37  11081-35 1098-51 13383.37  11081-35 1098-51 13383.37  11081-35 1098-51 13383.37  11081-35 1098-51 13383.37  11081-35 1098-51 13383.37  11081-35 1098-51 13383.37  11081-35 1098-51 13383.37  11081-35 1098-51 13383.37  11081-35 1098-51 13383.37  11081-35 1098-51 13383.37  11081-35 1098-51 13383.37  11081-35 1098-51 13383.37  11081-35 1098-51 13383.37  11081-35 1098-51 13383.37  11081-35 1098-51 13383.37  11081-35 1098-51 13383.37  11081-35 1098-51 13383.37  11081-35 1098-51 13383.37  11081-35 1098-51 13383.37  11081-35 1098-51 13383.37  11081-35 1098-51 13383.37  11081-35 1098-51 13383.37  11081-35 1098-51 13383.37  11081-35 1098-51 13383.37  11081-35 1098-51 13383.37  11081-35 1098-51 13383.37  11081-35 1098-51 13383.37  11081-35 1098-51 13383.37  11081-35 1098-51 13383.37  11081-35 1098-51 13383.37  11081-35 1098-51 13383.37  11081-35 1098-51 13383.37  11081-35 1098-51 13383.37  11081-35 1098-51 13383.37  11081-35 1098-51 13383.37  11081-35 1098-51 13383.37  11081-35 1098-51 13383.37  11081-35 1098-51 13383.37  11081-35 1098-51 13383.37  11081-35 1098-51 13383.37  11081-35 1098-51 13383.37  11081-35 1098-51 13383.37  11081-35 1098-51 13383.37  11081-35 1098-51 13383.37  11081-35 1098-51 13383.37  11081-35 1	Q3 2022    Aug. Aug. EEP	Q4 2022    OGT   WOW   DEC   G4 SUMMARY

.

# 2022 SEWER SYSTEM QUESTIONNAIRE (City of Bethlehem)

Municipa	lity Name: Pa	llmer Township, N	orthampton Coun	ty, PA	Date:	2/28/2023	
Current A	Allocation:	**	GPD *				
					City of Bethlehem WV	ne Bethlehem Twp. Alloc WTP through various inte on Palmer Twp. and Bethl	r-municipal
Note:	If any ques	stion is not a	pplicable, p	lease write	N/A. Do n	ot leave blan	<u>k!</u>
A. <u>SE</u>	WER SYSTEM	DETAILS					
1.	Connected H	Iydraulic Loading	(Flow): * (GPD	or MGD)			
	Current		Project	ed Flow			
	2022	<u>2023</u>	2024	2025	<u>2026</u>	<u>2027</u>	
	18,864	18,864	19,025	19,025	19,025	19,025	
	Number of A	Actual Connections	at the End of 202	<b>2</b> : <u>117</u>			
	1 Equivalent	t Dwelling Unit (El	OU) = <u>161</u>	Gallons Per Day	7		
2.	Connected C	Organic Loading (B	SOD5): * (MG/	L or LBS/DAY)			
	Current		Project	ed BOD5			
	2022	<u>2023</u>	2024	2025	<u>2026</u>	<u>2027</u>	
	31	31	32	32	32	32	

3.	Connected Pop	ulation: *				
	Current		<u>Projec</u>	ted Population		
	<u>2022</u>	2023	<u>2024</u>	<u>2025</u>	<u>2026</u>	<u>2027</u>
	291	291	294	294	294	294
4.	Total Length o	f System: *				
5.	Range of Pipe S	Sizes: *				
	Smallest: 8	Inches				
	Largest: 8	Inches		* If estimated, pl	ease note.	
6.	Total Number	of Manholes: *_	23			
7.	Construction M	Aaterial:				
	Pipes:P	PVC				
		V/A				
8.	Combined Sew	ers:				
	Location: N	J/A				
	Percent of Total		1			
9.	Major Intercep	otors:				
		Length	Pipe		Design	<u>n</u>
<u>Na</u>	<u>ime</u>	(Feet)	Diameter (Inc	ches) Pop.	Served EDU	<del></del>
<b>N</b> i	<b>Γ/Δ</b>					

	Limitina				,		
nent	Limiting Section Capacity (GPD)	Current 2022	<u>2023</u>	Projected Pe	eak Flows (GPI 2025	<u>2026</u>	<u>2027</u>
							<u></u>
* Attach s	unnorting docume	ntation					
		itation.					
Mitigating	g Measures:						
proposed a success of	and on-going effort these mitigating	s to correct the	he potential o	verload for eacl	n instance. Est	imate the prol	bable
NT 1 1	1' 1 1			<b>Y</b> (5)			
	Mitigating  If the project  proposed assuccess of sheets if no	Mitigating Measures:  If the projected flow exceeds proposed and on-going effort success of these mitigating is sheets if necessary.	If the projected flow exceeds the limiting s proposed and on-going efforts to correct the success of these mitigating measures in esheets if necessary.	Mitigating Measures:  If the projected flow exceeds the limiting section capacit proposed and on-going efforts to correct the potential of success of these mitigating measures in eliminating the sheets if necessary.	Mitigating Measures:  If the projected flow exceeds the limiting section capacity at any time duproposed and on-going efforts to correct the potential overload for each success of these mitigating measures in eliminating the potential oversheets if necessary.	Mitigating Measures:  If the projected flow exceeds the limiting section capacity at any time during the five-y proposed and on-going efforts to correct the potential overload for each instance. Est success of these mitigating measures in eliminating the potential overload condition	Mitigating Measures:  If the projected flow exceeds the limiting section capacity at any time during the five-year period, exproposed and on-going efforts to correct the potential overload for each instance. Estimate the prosuccess of these mitigating measures in eliminating the potential overload condition. Use addit sheets if necessary.

## B. **PUMPING STATIONS**

1. De	scription:				Force	Main	
Name/Number	Location	Capao <u>Existing</u>	city (GPD) <u>Ultimate</u>	Metered * (Yes/No)	Length (Feet)	Diameter (Inches)	Estimated Population
	<u> Docution</u>	Existing	Ottimate	(105/110)	<u>(1 001)</u>	<u>(menes)</u>	ropalation
N/A							
		es. Note plans for futu		on expansion.			
2. Fiv	ve-Year Projections:	Pumping Stations *	·				
	Capacity	Current		jected Peak Flov			
<u>Name</u>	(GPD)	<u>2022</u>	<u>2023</u>	<u>2024</u> <u>20</u>	<u>)25</u> <u>2</u>	2026	<u>2027</u>
N/A							
					_		

3.	Mitigating Me	asures				
	proposed and o	on-going efforts to	correct the potent	ial overload for e	any time during the five ach instance. Estimate the on. Use additional sheets if	e probable succes
	N/A					
	<u>'ER PITS</u> *	Logotion	Ciga/Tyma **	Cancan ***	Connected Population (act.)	Flows (gp Peak/Aver
	<u>e/Number</u>	<u>Location</u>	Size/Type **	Sensor ***	Population (est.)	<u>ream Ave</u>
<u>N/A</u>						

## D. OPERATION AND MAINTENANCE

	Describe Routine Operation and Maintenance Procedures:							
Sewer System: Palmer T	Ownship personnel routinely flush sewer	mains in areas that have a greater potential for						
conveyance issues and r	espond to blockages as needed.							
Pump Stations: N/A								
Meter Pits: N/A								
Meter Pits: N/A								
Meter Pits: N/A								
Meter Pits: N/A  Known Problem Areas								
		Corrective Measures Taken						
Known Problem Areas	S:	Corrective Measures Taken						
Known Problem Areas	s: <u>Nature of Problem</u> *	Corrective Measures Taken						
Known Problem Areas	s: <u>Nature of Problem</u> *	Corrective Measures Taken						
Known Problem Areas	s: <u>Nature of Problem</u> *	Corrective Measures Taken						
Known Problem Areas	s: <u>Nature of Problem</u> *	Corrective Measures Taken						

Active F.O.G. program is in place to mitigate and control fats oils and greases.

E. <u>SANITARY SE</u>	WER EXTENSION						
Name/Area Served	Sewer <u>Size</u>	Extension <u>Length</u>	PADEP Code No.	Equivalent I Connected	Owelling Units  Total Planned		(gpd) ** ent/Design
N/A				202			
* Attach plan of sanitary  ** 1 Equivalent Dwelling	•		•				
	rence between this E			1, Section A.1.,	please explain the	difference	e.)
F. PROPOSED DE	VELOPMENTS (P	lanning Modul	<u>es)</u> *				
Name/Area Served	PADEP <u>Curre</u> Code No. 2022		Proposed E 2024	quivalent Dwell 2025	ing Units 2026	<u>2027</u>	<u>Flow</u> ** ( <u>GPD)</u>
* Attach plan of sanitary	sewer system detail	ing proposed dev	velopments.				
** 1 Equivalent Dwelling	Unit (EDU) =2	50 Gallons I	Per Day				

#### G. <u>CERTIFICATION</u>

Approved By (Municipal Contact): Prepared By: Signature: Signature: Robert Williams Name: Mary B. Peters Name: **Township Manager** Project Manager Title: Title: Palmer Township Entech Engineering Municipality: Company: 3 Weller Place Address: Address: 239 S. Mountain Blvd. Palmer, PA Suite 300, Mountain Top 18045 Pa. 18707 610-253-7191 Phone No.: Phone No.: (800) 825-1372 rwilliams@palmertwp.com E-mail: E-mail: MPeters@entecheng.com 03/08/2023 03/08/2023 Date: Date:

# **Industrial User Information Form**

Municipality:			

Industrial User	Address	Type of  Manufacturing	Flow (GPD)



# Township of Salisbury

LEHIGH COUNTY, PA

March 2, 2023

Mr. Jack Lawrence Superintendent Bethlehem Wastewater Treatment Plant 144 Shimersville Road Bethlehem, PA 18015

Re:

Salisbury Township

Sanitary Sewerage System 2022 Chapter 94 Report

Dear Mr. Lawrence:

Enclosed please find one copy of the 2022 City of Bethlehem Chapter 94 Sewer System Questionnaire and two copies of the 2022 Chapter 94 Plan for the above-referenced project. If you have any questions or require additional information, please contact our office.

Sincerely yours,

James Levernier

Director of Public Works

## **2022 SEWER SYSTEM QUESTIONNAIRE**

Mun	Municipality Name: Township of Salisbury					Date: 3/2/23			
		location: 225.00		GPD *					
No	te: 1	f any ques	stion is not	applicable,	please write	N/A. Do no	t leave blank!		
A.	SEV	VER SYSTEM	DETAILS						
	1.	Connected H	lydraulic Loading	g (Flow): * (GP	D or MGD)				
		Current	2022	<u>Projed</u> 2024	cted Flow 2025	<u> 2026</u>	2027		
		2022 127,243	2023 127,820	<u>2024</u> 128,413	2023 129,016	129,623	130,232		
				as at the End of 20 $EDU$ ) = $\frac{2.45}{}$		y			
	2.	Connected C	Organic Loading (	. ,	G/L or LBS/DAY)				
		<u>Current</u> 2022	<u>2023</u>	<u>Proje</u> 2024	<u>2025</u>	<u>2026</u>	<u>2027</u>		
		271.2	272.3	273.3	274.4	275.4	276.5		
	3.	Connected P	opulation: *						
		<u>Current</u> 2022	<u>2023</u>	<u>Proje</u> <u>2024</u>	cted Population 2025	<u>2026</u>	<u>2027</u>		
		1550	1556	1562	1568	1574	1580		

4.	Total Length of S	ystem: *39,	640 + Feet	·		
5.	Range of Pipe Size	es: *				
	Smallest: 4 Largest: 12	Inches Inches		* If estimated, plea	se note.	
6.	Total Number of l	Manholes: *_	161+			
7.	Construction Mat	erial:				
	Pipes: 8" cast iro		, vitrified clay and 12" c	ast iron cement lin	ed, vitrified cl	ay
8.	Combined Sewers	:				
	Location: None Percent of Total Sy	/stem:				
9.	Major Intercepto	rs:	•			
Ne	<u>ame</u>	Length <u>(Feet)</u>	Pipe <u>Diameter (Inches)</u>	Pop. Served	<u>Design</u> EDUs	Flow (mgd)
N/A						year-yummana Manada.
	***************************************					
	V 100	***************************************				
				_		

#### 10. Five Year Projections: Major Interceptors \*

Name/Segi	<u>nent</u>	Limiting Section <u>Capacity (GPD)</u>	Current 2022	<u>2023</u>	Projected Projected Projected Projected Projected Projected Projected Projected Projected Projected Projected Projected Projected Projected Projected Projected Projected Projected Projected Projected Projected Projected Projected Projected Projected Projected Projected Projected Projected Projected Projected Projected Projected Projected Projected Projected Projected Projected Projected Projected Projected Projected Projected Projected Projected Projected Projected Projected Projected Projected Projected Projected Projected Projected Projected Projected Projected Projected Projected Projected Projected Projected Projected Projected Projected Projected Projected Projected Projected Projected Projected Projected Projected Projected Projected Projected Projected Projected Projected Projected Projected Projected Projected Projected Projected Projected Projected Projected Projected Projected Projected Projected Projected Projected Projected Projected Projected Projected Projected Projected Projected Projected Projected Projected Projected Projected Projected Projected Projected Projected Projected Projected Projected Projected Projected Projected Projected Projected Projected Projected Projected Projected Projected Projected Projected Projected Projected Projected Projected Projected Projected Projected Projected Projected Projected Projected Projected Projected Projected Projected Projected Projected Projected Projected Projected Projected Projected Projected Projected Projected Projected Projected Projected Projected Projected Projected Projected Projected Projected Projected Projected Projected Projected Projected Projected Projected Projected Projected Projected Projected Projected Projected Projected Projected Projected Projected Projected Projected Projected Projected Projected Projected Projected Projected Projected Projected Projected Projected Projected Projected Projected Projected Projected Projected Projected Projected Projected Projected Projected Projected Projected Projected Projected Projected Projec	eak Flows (GPD) 2025	<u>2026</u>	<u>2027</u>
N/A								
				-				
	<del>~~~</del>							
	<del></del>		*					<del></del>
······································								
	* Attach	supporting documer	itation.					
11.	Mitigatir	ng Measures:						
	proposed success	jected flow exceeds and on-going effort of these mitigating a necessary.	s to correct 1	the potential o	verload for eac	h instance. Estim	ate the prol	bable
	No knov	vn overloads. Reco	rding of flow	vs through the	sewer meter s	tation are review	ed weekly	
	to identi	ify significant chang	es in the no	rmal trend, es	pecially change	es that may occur	during an	d
	after rai	infall events.		, , , , , , , , , , , , , , , , , , , ,				<del></del>
					· · · · · · · · · · · · · · · · · · ·	Ar-As-ven		
			······································		V		, , , , , , , , , , , , , , , , , , ,	<del></del>

#### B. **PUMPING STATIONS**

#### 1. Description:

					Force.	Main	
		Capacity	(GPD)	Metered *	Length	Diameter	Estimated
Name/Number	<u>Location</u>	Existing	<u>Ultimate</u>	(Yes/No)	(Feet)	(Inches)	<u>Population</u>
No. 3	<b>Cardinal Drive</b>	90,000	90,000	No	903	4"	172
No. 5	Riverside Drive	288,000	288,000	No	3,708	8"	300

#### 2. Five-Year Projections: Pumping Stations \*

	Capacity	Current		Projected Pea	ak Flows (GPD)	)	
<u>Name</u>	(GPD)	2022	<u>2023</u>	<u>2024</u>	<u>2025</u>	<u>2026</u>	<u>2027</u>
No. 3	90,000	17,077	17,077	17,077	17,077	17,077	17,077
No. 5	288,000	2,174	2,185	2,196	2,207	2,218	2,229

Pump stations are not metered. Projected peak flows for pump station #3 are based on teh ration of the estimated population in pump station #3's service area to the estimated population of the entire service area of Fountain Hill Meter Station, and the flows are recorded at the Fountain Hill Meter Station. Projected peak flows for pump station #5 are based on water consumption records of customers within the service area. \*Projections include a 0.5% per year population increase.

<sup>\*</sup> Attach meter record summaries. Note plans for future pumping station expansion.

<sup>\*</sup> Attach supporting data.

_	N/A					
-						
METER Name/N	R PITS *	Location	Size/Type **	<u>Sensor</u> ***	Connected Population (est.)	Flows (g <u>Peak/Av</u>
		ountain Hill Boro		<u>pensor</u>	1,249	125,569
Founta	in Hill Bounda	ry North of Broa	dway 10" Palmer	-Bowlus Sonar		

<sup>\*</sup> Attach meter record summaries.

\*\* Weir, flume, pipe, etc.

\*\*\* Float, bubbler, sonar, etc.

#### D. OPERATION AND MAINTENANCE

	l annually and as needed.	
Charles	ed three times per week. Flushed and cl	eaned guarterly
ump Stations: Check	of three times per week. Plushed and er	canca quarterry.
Meter Dita. Monitored	daily by Tele Logger and pits cleaned of	uarterly.
ATOTOT T IFO.		
Total I II.s.		
•	S:	
Known Problem Area	Nature of Problem *	Corrective Measures Taken
Known Problem Areas		
Known Problem Area	Nature of Problem *	
Known Problem Areas	Nature of Problem *	
Known Problem Areas	Nature of Problem *	

E. <u>SANITARY SE</u>	WER EXTENSION	NS (2022 ONL)	<u>Y)</u> *				
Name/Area Served	Sewer <u>Size</u>	Extension <u>Length</u>	PADEP Code No.	Equivalent I Connected	Owelling Units Total Planned		(gpd) ** ent/Design
N/A		.,	,				
							······································
	- Market and a second and a second and a second and a second and a second and a second and a second and a second and a second and a second and a second and a second and a second and a second and a second and a second and a second and a second and a second and a second and a second and a second and a second and a second and a second and a second and a second and a second and a second and a second and a second and a second and a second and a second and a second and a second and a second and a second and a second and a second and a second and a second and a second and a second and a second and a second and a second and a second and a second and a second and a second and a second and a second and a second and a second and a second and a second and a second and a second and a second and a second and a second and a second and a second and a second and a second and a second and a second and a second and a second and a second and a second and a second and a second and a second and a second and a second and a second and a second and a second and a second and a second and a second and a second and a second and a second and a second and a second and a second and a second and a second and a second and a second and a second and a second and a second and a second and a second and a second and a second and a second and a second and a second and a second and a second and a second and a second and a second and a second and a second and a second and a second and a second and a second and a second and a second and a second and a second and a second and a second and a second and a second and a second and a second and a second and a second and a second and a second and a second and a second and a second and a second and a second and a second and a second and a second and a second and a second and a second and a second and a second and a second a second and a second						
······································							
* Attach plan of sanitary	ı çexzer gyztem detail	ling additions me	ade this wear				
-	·	_	-				
** 1 Equivalent Dwellin	g Unit (EDU) =	Gallons l	Per Day				
(If there is a diffe	rence between this E	EDU calculation	and that on Page	1, Section A.1.,	please explain the	difference	e.)
F. PROPOSED DI	EVELOPMENTS (1	Planning Modul	les) *				
	PADEP <u>Curre</u>	<u>ent</u>	Proposed I	Equivalent Dwell	ing Units		Flow **
Name/Area Served	<u>Code No.</u> 2022	<u>2023</u>	<u>2024</u>	<u>2025</u>	<u>2026</u>	<u>2027</u>	(GPD)
N/A							

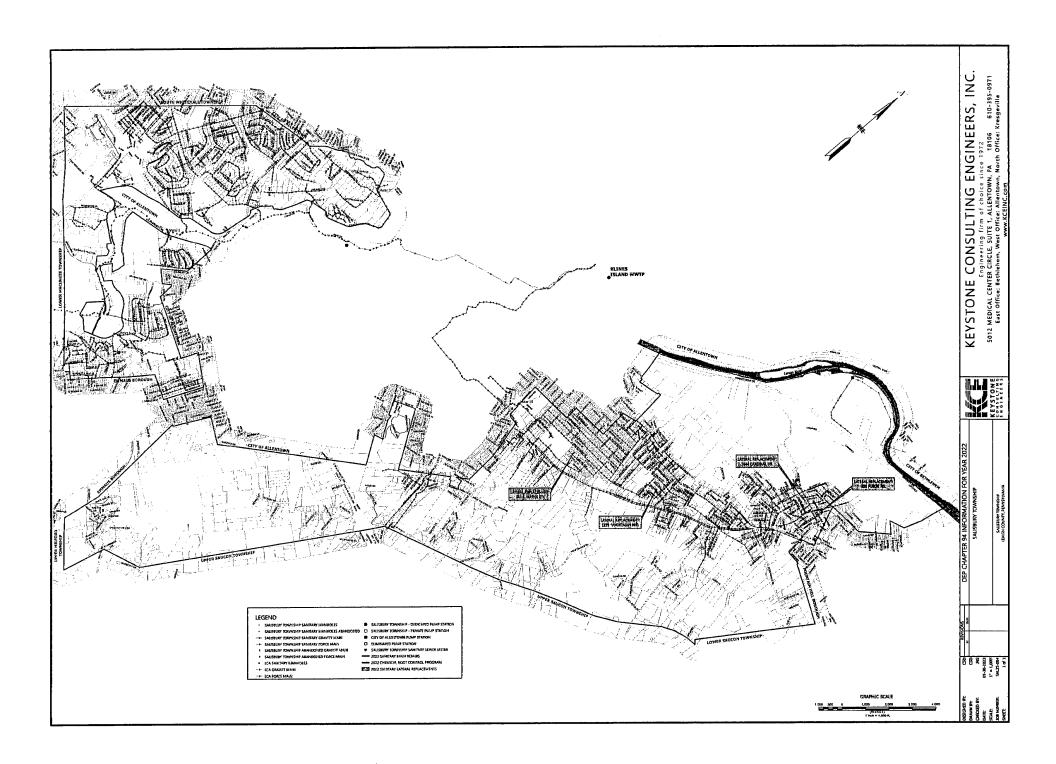
** 1 Equivalent Dwelling Unit (EDU) = Gallons Per Day  (If there is a difference between this EDU calculation and that on Page 1, Section A.1., please explain the content of the content of the content of the content of the content of the content of the content of the content of the content of the content of the content of the content of the content of the content of the content of the content of the content of the content of the content of the content of the content of the content of the content of the content of the content of the content of the content of the content of the content of the content of the content of the content of the content of the content of the content of the content of the content of the content of the content of the content of the content of the content of the content of the content of the content of the content of the content of the content of the content of the content of the content of the content of the content of the content of the content of the content of the content of the content of the content of the content of the content of the content of the content of the content of the content of the content of the content of the content of the content of the content of the content of the content of the content of the content of the content of the content of the content of the content of the content of the content of the content of the content of the content of the content of the content of the content of the content of the content of the content of the content of the content of the content of the content of the content of the content of the content of the content of the content of the content of the content of the content of the content of the content of the content of the content of the content of the content of the content of the content of the content of the content of the content of the content of the content of the content of the content of the content of the content of the content of the content of the content of the content of the content of the content of the content of the co	
(If there is a difference between this EDU calculation and that on Page 1, Section A.1., please explain the	
	difference.)
G. <u>CERTIFICATION</u>	
Prepared By: Approved By (Municipal Contact):	
Signature: Signature: Signature:	
Name: James Levernier Name: James Levernier	
Title: Director of Public Works Title: Denector OF TOBLE	re bones
Company: Township of Salisbury Municipality: SACESBURY TOWNS	SHEA
Address: 3000 S. Pike Avenue Address: 2900 S. Peus Aus	
Allentown, PA 18103	<b>;</b>
Phone No.: 610-797-4000 Phone No.: 4:0 - 797 - 4000	
E-mail: jlevernier@salisburytownshippa.org E-mail: jlevernier 🕞 Salesi	Bung townes HEPAL . ang
Date: March 2, 2023 Date: 3 7 7 23	

. . .

# **Industrial User Information Form**

Municipality:	
---------------	--

Industrial User	Address	Type of  Manufacturing	Flow (GPD)
·			



# APPENDIX C

# MUNICIPAL INDUSTRIAL PRETREATMENT PROGRAM REPORT

Department of Water and Sewer Resources

www.bethlehem-pa.gov Phone: 610-865-7169 Fax: 610-865-7216

March 15, 2023

Certified Mail No. 7019 2280 0002 2999 4109

Attn: U.S. EPA Region 3 Pretreatment [3WD41] Four Penn Center 1600 John F Kennedy Blvd Philadelphia, PA 19103-2852

Re:

Pretreatment Annual Report, City of Bethlehem

To whom it may concern:

Enclosed you will find the certification sheet and SNC publication for the City of Bethlehem, PA's 2022 Pretreatment Annual Report.

Please contact me at 610-865-7169 or <a href="mailto:kgreiser@bethlehem-pa.gov">kgreiser@bethlehem-pa.gov</a> if you have any questions about the report.

Sincerely,

Kenneth Greiser MIPP/QC Coordinator

**Enclosures** 

cc: D. Beatty

## Proof of Publication Notice in the Morning Call

Under Act No. 587, Approved May 16, 1929 and its amendments

#### Sold To:

CITY OF BETHLEHEM - CU00161932 10 E Church St Bethlehem,PA 18018

#### Bill To:

CITY OF BETHLEHEM - CU00161932 10 E Church St Bethlehem,PA 18018

STATE OF PENNSYLVANIA COUNTY OF LEHIGH

SS:

#### Timothy Titus

of THE MORNING CALL, LLC. of the County of Lehigh and State of Pennsylvania, being duly sworn, deposes and says that THE MORNING CALL is a newspaper of general circulation as defined by the aforesaid Act, whose place of business is in the City of Allentown, County of Lehigh and State of Pennsylvania, and that the said newspaper was established in 1888 since which date THE MORNING CALL has regularly issued in said County, and that the printed notice or advertisement attached hereto is exactly the same as was printed and published in regular editions and issues of the said THE MORNING CALL on the following dates, viz::

Feb 11, 2023.

Affiant further deposes that he is the designated agent duly authorized by THE MORNING CALL, LLC., a corporation, publisher of said THE MORNING CALL, a newspaper of general circulation, to verify the foregoing statement under oath, and the affiant is not interested in the subject matter of the aforesaid notice or advertisement, and that all allegations in the foregoing statements as to time, place and character of publication are true.

Designated Agent, THE MORNING CALL, LLC.

Christine Curto

772

Sworn to and subscribed before me on this 12 day of February, 2023

Notary Public

Commonwealth of Pennsylvania - Notary Seal
CHRISTINE CURTO - Notary Public
Lehigh County
My Commission Expires Jul 2, 2024
Commission Number 1373269

## Proof of Publication Notice in the Morning Call

PUBLIC NOTICE
The City of Bethlehem, PA, pursuant to the requirements of the USEPA General
Pretreatment Regulations 40CFR Part 403.8(f)(2)(viii), hereby publishes PUBLIC
NOTICE of industrial users who have been determined to be in significant noncompliance with the City's Industrial Pretreatment Program requirements at any time during the previous twelve months ending December 31, 2022.

INDUSTRIAL USER
MacIntosh Linen and Uniform
Rental
Pando International LLC
Piramal Critical Care, Inc.
Strong Brews LLC

In addition to this PUBLIC NOTICE, industrial users in significant noncompliance have received a Notification of Violation/Order for Compliance and may face additional enforcement actions including civil and/or criminal penalties as set forth in the City of Bethlehem's Industrial Waste Regulations Article 923.99, 7377230 2/11/23

Order # - 7377230

# EPA Region 3 Industrial Pretreatment Program

# Annual Report of POTW Implementation

Last Updated: 11-18-2022

#### Disclaimer

This model is intended to be used as a tool to submit the Pretreatment Annual Report of the EPA Region 3 Industrial Pretreatment Program. All other uses are strictly prohibited. Unless specified otherwise, enter data for the reporting year.

Accept

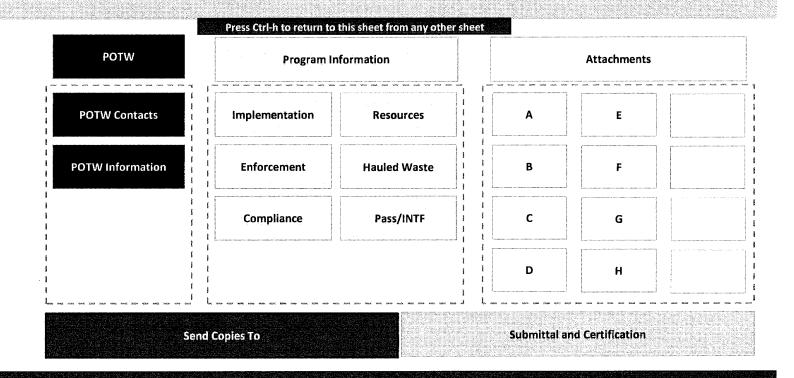
Exit

Elisada imper accepted on 3/3/2023 10:26:32 AM by UserKGreiser

Facility Name: City of Bethlehem Wastewater Treatment Plant

Permit Number: PA0026042 Reporting Period: 2022

POTW Name: City of Bethlehem



Facility Name: City of Bethlehem Wastewater Treatment Plant

Permit Number: PA0026042 Reporting Period: 2022

POTW Name: City of Bethlehem

#### Return to Home

#### **Reporting Period**

to December 31 of year 2022

#### **POTW Contacts**

Control Authority Name	City of Bethlehem			
NPDES Permit No	PA0026042			
Permit Issuance Date	12/1/2008			
Permit Expiration Date	11/30/2013			
Facility Name	City of Bethlehem Wastewater Treatment Plan			
Facility Address1	144 Shimersville Rd			
Facility Address2				
Facility City	Bethlehem			
Facility County	PA			
Facility State	18015-9528			
Facility Zip				

#### Pretreatment Contact(s) - List all Pretreatment Personnel

Name	Title	Email
1 Kenneth Greiser	MIPP/QC Coordinator	KGreiser@bethlehem-pa.gov
2 Diane Beatty	Quality Manager	DBeatty@bethlehem-pa.gov
3 Thomas Brauchle	MIPP Technician	TBrauchle@bethlehem-pa.gov
4 Ryan Hengstenberger	MIPP Technician	RHengstenberger@bethlehem-pa.gov
5 Edward Boscola	Director, Water & Sewer Resources	EBoscola@bethlehem-pa.gov
6		

Permit Signatory	Edward Boscola			
Permit Signatory Title	Director, Water & Sewer Resources			
Contact Phone	610-865-7207			
Contact Email	EBoscola@bethlehem-pa.gov			
POTW Site Address	144 Shimersville Rd			
	Bethlehem, PA 18015-9528			

#### **Additional Information**

Facility Name: City of Bethlehem Wastewater Treatment Plant Permit Number: PA0026042 Reporting Period: 2022

POTW Name: City of Bethlehem

#### Return to Home

#### **POTW Information**

NPDES Effluent Violations?	Yes Parameter(s) Ammonia, TSS
Date of Violations	Ammonia: January - October; TSS: March - April
Cause of NPDES permit violations?	Ammonia: Due to insufficient nitrification. Additional ammonia loading from dewate
Sludge Disposal Method 1	LAND APPLICATION
Sludge Disposal Method 2	
Sludge Disposal Method 3	
Highest Treatment Level	Advanced

**Treatment Types** 

Primary Clarification?	Yes	Yes Lagoon?	
Secondary Clarification?	Yes	Anaerobic Digestion?	Yes
Activated Sludge?	Yes	Aerobic Digestion?	No .
Trickling Filter?	Yes	Chlorination?	Yes
Oxidation Ditch?	No	Dechlorination?	No
Biotowers?	No	UV Disinfection?	No
Rotating Biological Contacts?	No	BNR?	No
Other?	Centerfuge		

POTW Design Flow (mgd)	20
POTW Actual Flow (mgd)	10.9
Total SIU Flow (mgd)	1.3
% Industrial Flow	12 %
POTW Organic (BOD) Design Capacity (lbs/day)	39365
POTW TSS Design Capacity (lbs/day)	31025
POTW Ammonia (NH3) Design Capacity (lbs/day)	
Actual or Estimated total Flow for	
Commercial (Non-SIU) Dischargers (mgd)	

#### **Additional Information**

Facility Name: City of Bethlehem Wastewater Treatment Plant.

Permit Number: PA0026042 Reporting Period: 2022

POTW Name: City of Bethlehem

Return to Home

#### **Program Implementation**

CIUs		13		
Total SIUs		38	includes CIUs + SIUs	
Other Permitted IUs		0		
Zero-Discharge ClUs		0		
Permitted Zero-Discharge CIUs		0		
Middle-Tier CIUs		. 0		
Non-Significant ClUs		0		
SIUs with No/Expired Permit as of December 31		0		
SIUs with Administratively Extended Permits >180 Days		0		
Number of SIUs with current control mechanisms	***************************************			
Number of 5105 with current control mechanisms	332597	U		
Number of SIUs in significant non-compliance (SNC) as of De	cember 31	0	Non Categorical SIUs	Total SIUs
Number of NSCIUs that have violated any pretreatment standard	SANGERSKAR SECTOR SECTION SERVER SECTION SERVER SE SERVER	0	Non Categorical SIUs	Total SIUs
Number of NSCIUs that have violated any pretreatment standard	SANGERSKAR SECTOR SECTION SERVER SECTION SERVER SE SERVER	0	Non Categorical SIUs	Total SIUs
Number of NSCIUs that have violated any pretreatment standard  Number of SIUs in significant non-compliance (SNC) as of De	SANGERSKAR SECTOR SECTION SERVER SECTION SERVER SE SERVER		1	Total SIUs
Number of NSCIUs that have violated any pretreatment standard  Number of SIUs in significant non-compliance (SNC) as of De  SNC Self-monitoring	SANGERSKAR SECTOR SECTION SERVER SECTION SERVER SE SERVER	1	1	Total SIUs
Number of NSCIUs that have violated any pretreatment standard  Number of SIUs in significant non-compliance (SNC) as of De  SNC Self-monitoring  SNC Reporting	SANGERSKAR SECTOR SECTION SERVER SECTION SERVER SE SERVER	1	1 1 1 1 0	Total SIUs
Number of NSCIUs that have violated any pretreatment standard  Number of SIUs in significant non-compliance (SNC) as of De  SNC Self-monitoring  SNC Reporting  SNC PT Standards	SANGERSKAR SECTOR SECTION SERVER SECTION SERVER SE SERVER	1 0	1 1 0 0 0 0	Total SIUs
Number of NSCIUs that have violated any pretreatment standard  Number of SIUs in significant non-compliance (SNC) as of De  SNC Self-monitoring  SNC Reporting  SNC PT Standards  SNC Prohibitions	SANGERSKAR SECTOR SECTION SERVER SECTION SERVER SE SERVER	1 0 0	1 1 0 0 0 0	Total SIUs
Number of NSCIUs that have violated any pretreatment standard  Number of SIUs in significant non-compliance (SNC) as of De  SNC Self-monitoring  SNC Reporting  SNC PT Standards  SNC Prohibitions  SNC Compliance Schedule	SANGERSKAR SECTOR SECTION SERVER SECTION SERVER SE SERVER	1 0 0	1 1 0 0 0 0 0 0 1 1 1	Total SIUs
Number of NSCIUs that have violated any pretreatment standard  Number of SIUs in significant non-compliance (SNC) as of De  SNC Self-monitoring  SNC Reporting  SNC PT Standards  SNC Prohibitions  SNC Compliance Schedule  SNC Pass Through/Interference	SANGERSKAR SECTOR SECTION SERVER SECTION SERVER SE SERVER	1 0 0 0	1 1 0 0 0 0 0 0 1 1 1	Total SIUs
Number of NSCIUs that have violated any pretreatment standard  Number of SIUs in significant non-compliance (SNC) as of De  SNC Self-monitoring  SNC Reporting  SNC PT Standards  SNC Prohibitions  SNC Compliance Schedule  SNC Pass Through/Interference  SNC Other SNC Violations	SANGERSKAR SECTOR SECTION SERVER SECTION SERVER SE SERVER	1 0 0 0	1 1 0 0 0 0 0 0 1 1 1	Total SIUs
Number of NSCIUs that have violated any pretreatment standard  Number of SIUs in significant non-compliance (SNC) as of De  SNC Self-monitoring  SNC Reporting  SNC PT Standards  SNC Prohibitions  SNC Compliance Schedule  SNC Pass Through/Interference  SNC Other SNC Violations  Number of SIUs in significant non-compliance (SNC) at any time	SANGERSKAR SECTOR SECTION SERVER SECTION SERVER SE SERVER	1 0 0 0	1 1 0 0 0 0 0 0 1 1 1	Total SIUs

	CIUs	Non Categorical SIUs	Total SIUs
Number of SIUs with compliance schedule as of December 31	0	l o	0

Yes

Additional Information

# SIUs With Unknown Compliance Status

Does the ERP include escalating enforcement actions for SNC

Facility Name: City of Bethlehem Wastewater Treatment Plant

Permit Number: PA0026042

Reporting Period: 2022

POTW Name: City of Bethlehem

#### Return to Home

#### **Enforcement Actions**

	Non-SIUs	SIUs	CIUs
Number of NOVs	0	23	6
Number of Formal Enforcement Actions	0	2	0
Number of different IUs with Formal Enforcement Actions	0	2	0
Number of SIUs on formal compliance schedule	0	1	a

Formal actions at any time during the reporting year including Administrative Orders, show cause hearings, out-of-court settlements that are formal settlements, termination of service, formal compliance schedules, penalty actions EXCEPT civil or criminal suits.

	Civil	Criminal	Total
Number of suits filed against SIUs	Ō	0	0
	Non-SIUs	SIUs	
Number of Different IUs From Whom Penalties Were Collected		6	
Total Penalties Collected		\$ 15,000	
Number of IUs Published As Being In SNC	4	Please complet	e Attachment B
Additional Information			
17 notices of noncompliance - 14 to SIUs, 3 to CIUs. 12 notices of	violation all with	fines - 9 to SIU	s, 3 to CIUs.

Facility Name: City of Bethlehem Wastewater Treatmer

Permit Number: PA0026042

Reporting Period: 2022 POTW Name: City of Bethlehem

#### Return to Home

**Compliance Monitoring** 

	Non-SIU	SIU
Number of individual permits issued	o	10
Number of general permits issued	0	0
Number of inspections in the reporting year	0	38
Overview description of Non-SIU inspections		
Number of SIUs not inspected during the reporting year	0	
Number of SIUs that submitted required Self-Monitoring Reports	37	
Number of SIUs not sampled during the reporting year	1	
Number of SIUs in SNC With Self-Monitoring Requirements That Were Not Inspected or Sampled	0	
Additional Information		

Straight Arrow Products, Inc's permit was closed on March 31, 2022. Straight Arrow did not produce any industrial wastewater at any p

Facility Name: City of Bethlehem Wastewa

Permit Number: PA0026042

Reporting Period: 2022

**POTW Name: City of Bethlehem** 

#### Return to Home

#### **Program Implementation - Resources**

Number of Pretreatment FTEs	3
Significant Changes (+/- 20%) to The POTW's Pretreatment Program Budget or Staffing?	No
Source of Budget	Surcharge, Fines
Total Pretreatment Program Budget	\$ 562,322
	***************************************

Number of Jurisdictions Covered By Pretreatment Program	11
Adequate delegation in each jurisdiction?	Yes
Miscellaneous Developments and Special Initiatives?	Yes

The City of Bethlehem continues to participate in the Pretreatment Information Exchange (PIX) group as a board member with other regulatory staff from Allentown, Easton, Upper Saucon, and various area industrial representatives. PIX is a 503(c) non-profit organization established in 2005.

#### **Additional Information**

The City of Bethlehem's IPP program budget is intertwined with the city's WWTP Laboratory budget. The amount

Facility Name: City of Bethlehem Wastewater Treatment Plant Permit Number: PA0026042 Reporting Period: 2022 POTW Name: City of Bethlehem

No

Return to Home

#### Program Implementation - Hauled Waste

Receive Groundwater From Hydrocarbon Cleanup Site?	No
Receive Hauled Septage (Domestic Only)?	Yes
Receive Hauled Waste From Industrial Sources?	No
Receive Hauled Waste From Commercial Sources?	No
Receive Hauled Categorical Waste?	No
Receive Hauled Grease Interceptor/Trap Waste?	No
Receive Landfill Leachate?	Yes
Receive CERCLA Cleanup Wastes?	No
Receive Hazardous (RCRA) Waste?	No.
RV Dump Stations in Service Area?	Na
Receive Other Unique Waste?	No

As defined at 40 CFR Part 261 and delivered by truck, rail or dedicated pipeline

If you accept any trucked or hauled waste, indicate all of the following that apply to your POTW

VIIIIIIII VIIIIIII KARIITEEN KARIITEEN KARIITEEN KARIITEEN KARIITEEN KARIITEEN KARIITEEN KARIITEEN KARIITEEN K	gianamani manamanamanaman,
Legal Authority To Control Hauled Waste?	Yes
77.70.44.70.70.70.70.70.70.70.70.70.70.70.70.70.	ADVITAGE CONTROL CONTROL CONTROL CONTROL CONTROL CONTROL CONTROL CONTROL CONTROL CONTROL CONTROL CONTROL CONTROL CONTROL CONTROL CONTROL CONTROL CONTROL CONTROL CONTROL CONTROL CONTROL CONTROL CONTROL CONTROL CONTROL CONTROL CONTROL CONTROL CONTROL CONTROL CONTROL CONTROL CONTROL CONTROL CONTROL CONTROL CONTROL CONTROL CONTROL CONTROL CONTROL CONTROL CONTROL CONTROL CONTROL CONTROL CONTROL CONTROL CONTROL CONTROL CONTROL CONTROL CONTROL CONTROL CONTROL CONTROL CONTROL CONTROL CONTROL CONTROL CONTROL CONTROL CONTROL CONTROL CONTROL CONTROL CONTROL CONTROL CONTROL CONTROL CONTROL CONTROL CONTROL CONTROL CONTROL CONTROL CONTROL CONTROL CONTROL CONTROL CONTROL CONTROL CONTROL CONTROL CONTROL CONTROL CONTROL CONTROL CONTROL CONTROL CONTROL CONTROL CONTROL CONTROL CONTROL CONTROL CONTROL CONTROL CONTROL CONTROL CONTROL CONTROL CONTROL CONTROL CONTROL CONTROL CONTROL CONTROL CONTROL CONTROL CONTROL CONTROL CONTROL CONTROL CONTROL CONTROL CONTROL CONTROL CONTROL CONTROL CONTROL CONTROL CONTROL CONTROL CONTROL CONTROL CONTROL CONTROL CONTROL CONTROL CONTROL CONTROL CONTROL CONTROL CONTROL CONTROL CONTROL CONTROL CONTROL CONTROL CONTROL CONTROL CONTROL CONTROL CONTROL CONTROL CONTROL CONTROL CONTROL CONTROL CONTROL CONTROL CONTROL CONTROL CONTROL CONTROL CONTROL CONTROL CONTROL CONTROL CONTROL CONTROL CONTROL CONTROL CONTROL CONTROL CONTROL CONTROL CONTROL CONTROL CONTROL CONTROL CONTROL CONTROL CONTROL CONTROL CONTROL CONTROL CONTROL CONTROL CONTROL CONTROL CONTROL CONTROL CONTROL CONTROL CONTROL CONTROL CONTROL CONTROL CONTROL CONTROL CONTROL CONTROL CONTROL CONTROL CONTROL CONTROL CONTROL CONTROL CONTROL CONTROL CONTROL CONTROL CONTROL CONTROL CONTROL CONTROL CONTROL CONTROL CONTROL CONTROL CONTROL CONTROL CONTROL CONTROL CONTROL CONTROL CONTROL CONTROL CONTROL CONTROL CONTROL CONTROL CONTROL CONTROL CONTROL CONTROL CONTROL CONTROL CONTROL CONTROL CONTROL CONTROL CONTROL CONTROL CONTROL CONTROL CONTROL CONTROL CONTROL CONTROL CONTROL CONTROL CONTROL CONTROL CONTROL CONTROL CONTROL CONTROL CONTROL CONTROL CONTROL CONTR
POTW Issues Permits For Hauled Wastes?	Voc
7 OT WE 1330CS 7 ETHILLS FOT TRADEC WESTEST	baca and a common and
POTW Has A Designated Disposal Site For Hauled Wastes?	\$49.000000000000000000000000000000000000
FOT W has A Designated Disposal Site For hauted wastes:	ites
	K. Commission accommission
POTW Controls Access At The Designated Disposal Station?	Yes
	COLUMN TO THE PROPERTY OF THE PARTY OF THE P
POTW Uses A Manifest System To Track/Control Hauled Wastes?	lYes
20.000.000.000.000.000.000.000.000.000.	
POTW Believes That Illegal Dumping May Be Occurring In Its Jurisdiction?	Nie
7 OT W Believes That megal builtping way be occurring in its surisdiction:	24 - Contract - 100 - 100 - 100 - 100 - 100 - 100 - 100 - 100 - 100 - 100 - 100 - 100 - 100 - 100 - 100 - 100 - 100 - 100 - 100 - 100 - 100 - 100 - 100 - 100 - 100 - 100 - 100 - 100 - 100 - 100 - 100 - 100 - 100 - 100 - 100 - 100 - 100 - 100 - 100 - 100 - 100 - 100 - 100 - 100 - 100 - 100 - 100 - 100 - 100 - 100 - 100 - 100 - 100 - 100 - 100 - 100 - 100 - 100 - 100 - 100 - 100 - 100 - 100 - 100 - 100 - 100 - 100 - 100 - 100 - 100 - 100 - 100 - 100 - 100 - 100 - 100 - 100 - 100 - 100 - 100 - 100 - 100 - 100 - 100 - 100 - 100 - 100 - 100 - 100 - 100 - 100 - 100 - 100 - 100 - 100 - 100 - 100 - 100 - 100 - 100 - 100 - 100 - 100 - 100 - 100 - 100 - 100 - 100 - 100 - 100 - 100 - 100 - 100 - 100 - 100 - 100 - 100 - 100 - 100 - 100 - 100 - 100 - 100 - 100 - 100 - 100 - 100 - 100 - 100 - 100 - 100 - 100 - 100 - 100 - 100 - 100 - 100 - 100 - 100 - 100 - 100 - 100 - 100 - 100 - 100 - 100 - 100 - 100 - 100 - 100 - 100 - 100 - 100 - 100 - 100 - 100 - 100 - 100 - 100 - 100 - 100 - 100 - 100 - 100 - 100 - 100 - 100 - 100 - 100 - 100 - 100 - 100 - 100 - 100 - 100 - 100 - 100 - 100 - 100 - 100 - 100 - 100 - 100 - 100 - 100 - 100 - 100 - 100 - 100 - 100 - 100 - 100 - 100 - 100 - 100 - 100 - 100 - 100 - 100 - 100 - 100 - 100 - 100 - 100 - 100 - 100 - 100 - 100 - 100 - 100 - 100 - 100 - 100 - 100 - 100 - 100 - 100 - 100 - 100 - 100 - 100 - 100 - 100 - 100 - 100 - 100 - 100 - 100 - 100 - 100 - 100 - 100 - 100 - 100 - 100 - 100 - 100 - 100 - 100 - 100 - 100 - 100 - 100 - 100 - 100 - 100 - 100 - 100 - 100 - 100 - 100 - 100 - 100 - 100 - 100 - 100 - 100 - 100 - 100 - 100 - 100 - 100 - 100 - 100 - 100 - 100 - 100 - 100 - 100 - 100 - 100 - 100 - 100 - 100 - 100 - 100 - 100 - 100 - 100 - 100 - 100 - 100 - 100 - 100 - 100 - 100 - 100 - 100 - 100 - 100 - 100 - 100 - 100 - 100 - 100 - 100 - 100 - 100 - 100 - 100 - 100 - 100 - 100 - 100 - 100 - 100 - 100 - 100 - 100 - 100 - 100 - 100 - 100 - 100 - 100 - 100 - 100 - 100 - 100 - 100 - 100 - 100 - 100 - 100 - 100 - 100 - 100 - 100 - 100 - 100 - 100 - 100 - 100 - 100 - 100 - 100 - 100 - 100 - 10

What parameter if any do you surcharge

Receive Oil & Gas Waste from Stripper wells?

Surcharge for BOD?	Yes
Surcharge for TSS?	Yes
Surcharge for Oil and Grease?	No.
Surcharge for Flow?	Yes
Surcharge for Ammonia?	Yes
Surcharge for COD?	Yes
Surcharge for TKN?	No
Surcharge for Other Parameters?	No

Additional Information

We receive domestic septage from 3 septic hauling companies. Total gallons received per month - January: 12,2

Facility Name: City of Bethlehem Wastewa

Permit Number: PA0026042

Reporting Period: 2022

POTW Name: City of Bethlehem

#### Return to Home

#### **Program Implementation - Pass/INTF** Yes Instances Of Interference At The POTW? Instances Of Pass Through At The POTW? No Receive Notification Of The Discharge Of Any Hazardous Waste? Yes If so, names of IUs 01 Pando Internation LLC 02 Ungerer & Company 03 04 05 06 07 08 09 10 11

**Additional Information** 

On 5/13/2022 there was a dry weather sanitary sewer overflow at one of the city's

Best Name (By of Britishon My statemen New Jones Comment Name Jones Comment Name Jones Comment Name Jones Comment Name Jones Comment Name Jones Comment Name Jones Comment Name Jones Comment Name Jones Comment Name Jones Comment Name Jones Comment Name Jones Comment Name Jones Comment Name Jones Comment Name Jones Comment Name Jones Comment Name Jones Comment Name Jones Comment Name Jones Comment Name Jones Comment Name Jones Comment Name Jones Comment Name Jones Comment Name Jones Comment Name Jones Comment Name Jones Comment Name Jones Comment Name Jones Comment Name Jones Comment Name Jones Comment Name Jones Comment Name Jones Comment Name Jones Comment Name Jones Comment Name Jones Comment Name Jones Comment Name Jones Comment Name Jones Comment Name Jones Comment Name Jones Comment Name Jones Comment Name Jones Comment Name Jones Comment Name Jones Comment Name Jones Comment Name Jones Comment Name Jones Comment Name Jones Comment Name Jones Comment Name Jones Comment Name Jones Comment Name Jones Comment Name Jones Comment Name Jones Comment Name Jones Comment Name Jones Comment Name Jones Comment Name Jones Comment Name Jones Comment Name Jones Comment Name Jones Comment Name Jones Comment Name Jones Comment Name Jones Comment Name Jones Comment Name Jones Comment Name Jones Comment Name Jones Comment Name Jones Comment Name Jones Comment Name Jones Comment Name Jones Comment Name Jones Comment Name Jones Comment Name Jones Comment Name Jones Comment Name Jones Comment Name Jones Comment Name Jones Comment Name Jones Comment Name Jones Comment Name Jones Comment Name Jones Comment Name Jones Comment Name Jones Comment Name Jones Comment Name Jones Comment Name Jones Comment Name Jones Comment Name Jones Comment Name Jones Comment Name Jones Comment Name Jones Comment Name Jones Comment Name Jones Comment Name Jones Comment Name Jones Comment Name Jones Comment Name Jones Comment Name Jones Comment Name Jones Comment Name Jones Comment Name Jones Comment Name Jones Comment Name Jones Comment Name Jones Co

Attachment A: List of CIUs/SIUs

	PERMITINFO				SILLINFO		_													
- 1						# of self-														
- 1						menitoring										MTCU				
	Pernit					consected				SIC Code 1 SIC Code		de Calesprical Standard			Total Average Facility Row		Justification	Discharge States	Description	58/72
	ssued Effective Expires Type	Address County	Sampled	Inspector	d MRS	required	Units Type MWG		Juris diction		Z POICS CO	SOUTH PAGES	TATES MARINET	212550	TOTAL AND DESCRIPTION OF THE PARTY AND	122,949		2 Define	Statute Southers	38392337
	Neight Sisterics Sussible is	2003 2415 Ave Berkielden PA 2002 Lulliel	-	4			Carryogration Auesta	MAN KRAKE	petridsun Cilv	2/11 2					100 CONTROL NATION OF THE	70.686	er en x x ve a con x co a x	Active	Planet spool ding and former	
		3513 Highard nur Bethjaham PA 18079 - Warmsmusca		A	ener many prop	7 6.00	Concentrative-traved	MARKET	Bathletage Toxisdia	3887		30 CZR Part 463 Silbear	id.	1924	enamento.	3.127		Active	Rifered in second no & days	
		9 S. Commerce Way Buthlehors Ph 18017 Northemoton		24	334	2 940	Concentration-based	*********	Hanovar Toyraphia	7380					Buden Despi			Active .	incuballan capter for marts	RESERVED THE TANK
		116 Research Prive Sethlehem PA 1901 k. Remhameton		3.	3 (00.00)	2 9.0	Concept store based		Benticehem City	501 181		aniindaliidaliidaliida				3,590 75,875		Active	tendil	ALC: HOLEHEREZD-
CONTACTOR.	P242013 1/1/2019 6/201023 P	31/5 reobbuiler Ford Britishote PA 187 Burthureron		21:	1000	2 0,0	Eposeotrupus lused	*****	igenstleagen Toesstor			44.444	V. Loons nonnes			19291	+	Active	Indeet by fromous farming	
v Farmone	MANAGER AND AND AND AND AND AND AND AND AND AND	1975 Feather Way Systemistry, PA 18015 Increhamities		6	31	3 0.0	Concentration has d	garage et	Beth Hess City	O182	ie menice	Intella	eritana aaaa u		And the court of the court of the court	18491		Adla	Recycle demolation detens	Contract (
		2222 Scillman Drive Betniebern: PA 18015   North smeton		<b>*</b> ********	11	2 44	Concentration-based	33:3522	Deliveheer Cav	1765				1.200 2000000000000000000000000000000000	A CONTRACTOR OF THE PARTY OF THE PARTY OF THE PARTY OF THE PARTY OF THE PARTY OF THE PARTY OF THE PARTY OF THE PARTY OF THE PARTY OF THE PARTY OF THE PARTY OF THE PARTY OF THE PARTY OF THE PARTY OF THE PARTY OF THE PARTY OF THE PARTY OF THE PARTY OF THE PARTY OF THE PARTY OF THE PARTY OF THE PARTY OF THE PARTY OF THE PARTY OF THE PARTY OF THE PARTY OF THE PARTY OF THE PARTY OF THE PARTY OF THE PARTY OF THE PARTY OF THE PARTY OF THE PARTY OF THE PARTY OF THE PARTY OF THE PARTY OF THE PARTY OF THE PARTY OF THE PARTY OF THE PARTY OF THE PARTY OF THE PARTY OF THE PARTY OF THE PARTY OF THE PARTY OF THE PARTY OF THE PARTY OF THE PARTY OF THE PARTY OF THE PARTY OF THE PARTY OF THE PARTY OF THE PARTY OF THE PARTY OF THE PARTY OF THE PARTY OF THE PARTY OF THE PARTY OF THE PARTY OF THE PARTY OF THE PARTY OF THE PARTY OF THE PARTY OF THE PARTY OF THE PARTY OF THE PARTY OF THE PARTY OF THE PARTY OF THE PARTY OF THE PARTY OF THE PARTY OF THE PARTY OF THE PARTY OF THE PARTY OF THE PARTY OF THE PARTY OF THE PARTY OF THE PARTY OF THE PARTY OF THE PARTY OF THE PARTY OF THE PARTY OF THE PARTY OF THE PARTY OF THE PARTY OF THE PARTY OF THE PARTY OF THE PARTY OF THE PARTY OF THE PARTY OF THE PARTY OF THE PARTY OF THE PARTY OF THE PARTY OF THE PARTY OF THE PARTY OF THE PARTY OF THE PARTY OF THE PARTY OF THE PARTY OF THE PARTY OF THE PARTY OF THE PARTY OF THE PARTY OF THE PARTY OF THE PARTY OF THE PARTY OF THE PARTY OF THE PARTY OF THE PARTY OF THE PARTY OF THE PARTY OF THE PARTY OF THE PARTY OF THE PARTY OF THE PARTY OF THE PARTY OF THE PARTY OF THE PARTY OF THE PARTY OF THE PARTY OF THE PARTY OF THE PARTY OF THE PARTY OF THE PARTY OF THE PARTY OF THE PARTY OF THE PARTY OF THE PARTY OF THE PARTY OF THE PARTY OF THE PARTY OF THE PARTY OF THE PARTY OF THE PARTY OF THE PARTY OF THE PARTY OF THE PARTY OF THE PARTY OF THE PARTY OF THE PARTY OF THE PARTY OF THE PARTY OF THE PARTY OF THE PARTY OF THE PARTY OF THE PARTY OF THE PARTY OF THE PARTY OF THE PARTY OF THE PARTY OF THE PARTY OF THE PARTY OF THE PARTY OF THE PARTY OF THE PARTY OF TH		The second second	Adhe.	Mesthern	TOTAL COLUMN
Atmoradia C.	Brianzara autorional assaulous is	1202 Year Lett et St. Bethlehem, CA 18016 , Weath rouston.	<b></b>			2 25	Consentration haved		Petitiveheam City			40 CFR Pset 433		499)	Automorphism and the state of the state of the state of the state of the state of the state of the state of the state of the state of the state of the state of the state of the state of the state of the state of the state of the state of the state of the state of the state of the state of the state of the state of the state of the state of the state of the state of the state of the state of the state of the state of the state of the state of the state of the state of the state of the state of the state of the state of the state of the state of the state of the state of the state of the state of the state of the state of the state of the state of the state of the state of the state of the state of the state of the state of the state of the state of the state of the state of the state of the state of the state of the state of the state of the state of the state of the state of the state of the state of the state of the state of the state of the state of the state of the state of the state of the state of the state of the state of the state of the state of the state of the state of the state of the state of the state of the state of the state of the state of the state of the state of the state of the state of the state of the state of the state of the state of the state of the state of the state of the state of the state of the state of the state of the state of the state of the state of the state of the state of the state of the state of the state of the state of the state of the state of the state of the state of the state of the state of the state of the state of the state of the state of the state of the state of the state of the state of the state of the state of the state of the state of the state of the state of the state of the state of the state of the state of the state of the state of the state of the state of the state of the state of the state of the state of the state of the state of the state of the state of the state of the state of the state of the state of the state of the state of the state of t	5.927 4.935		Releve	Steath electric power action	2002
S Balleberrer, F	nimen innered medicale	2254 Copietrali er Rout balbisham PA Tati Milithamolish	4			7 0/0	Concentration streets	****	Lines beisson Teinmitip			221112 40078 566423		1200		73-354		Action	BASIN CONTRACTOR AND CONTRACTOR	
telif.	BOIGNE TOOMS SOOTHER	3275 Austrie C Berhiebern, Fr. 18/117 Lobies		3		2 34	Convenienting-based	manier,	huseos Tovadon	3965	30 00 00	\$0 CFR Pan 464				71.054	ar in more management		Langtill. We are the back-	
	2/11/2011 1/1/2029 12/31/2023 8	633 Industrial Bove Leaton, PA 16642 Renhameton		3.5	23	7 32	Concentration-based		Luxion, PA: Williams Town	1903								Active	N conjectors art transmiris	
	7/6/3022 9/30/2022 5/29/2026 P	24% Brodinged Road Bellinbarn, CA 26020, Morthameste.		10	. <b>1</b> [	2	Concentration-based	CC YEAR	Berindgham Townstoo	3452		329942		N		27,595		hale.	Plantecourt and manufacture	
tor Cart the	NYTHOUS WOUCHES STOMADES IN	\$300 Year Only South Employ PA \$2015   Murchy Incides	1	2	38	21 20	Commission based		Bellelsleen City			40 CM Part 419 Notices	ν			1.072		Active Adjuse	Per Sond menutacioner	entradence: n
	Siecona Sciences Trascoca e	176.H. Corpressor was firstlettern PA JAC'S Innethinksiss.	400000000000000000000000000000000000000	24		3 630	Conveniention based.		Bellifehen Te-michte	7040	no presentan	anni.			Language Company of the State of the State of the State of the State of the State of the State of the State of the State of the State of the State of the State of the State of the State of the State of the State of the State of the State of the State of the State of the State of the State of the State of the State of the State of the State of the State of the State of the State of the State of the State of the State of the State of the State of the State of the State of the State of the State of the State of the State of the State of the State of the State of the State of the State of the State of the State of the State of the State of the State of the State of the State of the State of the State of the State of the State of the State of the State of the State of the State of the State of the State of the State of the State of the State of the State of the State of the State of the State of the State of the State of the State of the State of the State of the State of the State of the State of the State of the State of the State of the State of the State of the State of the State of the State of the State of the State of the State of the State of the State of the State of the State of the State of the State of the State of the State of the State of the State of the State of the State of the State of the State of the State of the State of the State of the State of the State of the State of the State of the State of the State of the State of the State of the State of the State of the State of the State of the State of the State of the State of the State of the State of the State of the State of the State of the State of the State of the State of the State of the State of the State of the State of the State of the State of the State of the State of the State of the State of the State of the State of the State of the State of the State of the State of the State of the State of the State of the State of the State of the State of the State of the State of the State of the State of the State of the State of the State o	193.841 96.393	and nearest moneyer ranne de e	Adla	I haide menufecturer	anner roan
		1125 Carton fload, deltijahem PA 18035   floatismeton		37		3 010	Consentration based	er i contact	(Antiertown Bornesh	7090		3030			A. A. a. Carrier of Carrier Communication					A CONTRACTOR OF THE PARTY OF THE PARTY OF THE PARTY OF THE PARTY OF THE PARTY OF THE PARTY OF THE PARTY OF THE PARTY OF THE PARTY OF THE PARTY OF THE PARTY OF THE PARTY OF THE PARTY OF THE PARTY OF THE PARTY OF THE PARTY OF THE PARTY OF THE PARTY OF THE PARTY OF THE PARTY OF THE PARTY OF THE PARTY OF THE PARTY OF THE PARTY OF THE PARTY OF THE PARTY OF THE PARTY OF THE PARTY OF THE PARTY OF THE PARTY OF THE PARTY OF THE PARTY OF THE PARTY OF THE PARTY OF THE PARTY OF THE PARTY OF THE PARTY OF THE PARTY OF THE PARTY OF THE PARTY OF THE PARTY OF THE PARTY OF THE PARTY OF THE PARTY OF THE PARTY OF THE PARTY OF THE PARTY OF THE PARTY OF THE PARTY OF THE PARTY OF THE PARTY OF THE PARTY OF THE PARTY OF THE PARTY OF THE PARTY OF THE PARTY OF THE PARTY OF THE PARTY OF THE PARTY OF THE PARTY OF THE PARTY OF THE PARTY OF THE PARTY OF THE PARTY OF THE PARTY OF THE PARTY OF THE PARTY OF THE PARTY OF THE PARTY OF THE PARTY OF THE PARTY OF THE PARTY OF THE PARTY OF THE PARTY OF THE PARTY OF THE PARTY OF THE PARTY OF THE PARTY OF THE PARTY OF THE PARTY OF THE PARTY OF THE PARTY OF THE PARTY OF THE PARTY OF THE PARTY OF THE PARTY OF THE PARTY OF THE PARTY OF THE PARTY OF THE PARTY OF THE PARTY OF THE PARTY OF THE PARTY OF THE PARTY OF THE PARTY OF THE PARTY OF THE PARTY OF THE PARTY OF THE PARTY OF THE PARTY OF THE PARTY OF THE PARTY OF THE PARTY OF THE PARTY OF THE PARTY OF THE PARTY OF THE PARTY OF THE PARTY OF THE PARTY OF THE PARTY OF THE PARTY OF THE PARTY OF THE PARTY OF THE PARTY OF THE PARTY OF THE PARTY OF THE PARTY OF THE PARTY OF THE PARTY OF THE PARTY OF THE PARTY OF THE PARTY OF THE PARTY OF THE PARTY OF THE PARTY OF THE PARTY OF THE PARTY OF THE PARTY OF THE PARTY OF THE PARTY OF THE PARTY OF THE PARTY OF THE PARTY OF THE PARTY OF THE PARTY OF THE PARTY OF THE PARTY OF THE PARTY OF THE PARTY OF THE PARTY OF THE PARTY OF THE PARTY OF THE PARTY OF THE PARTY OF THE PARTY OF THE PARTY OF THE PARTY OF THE PARTY OF THE PARTY OF THE PARTY OF THE PARTY OF THE PARTY OF THE PARTY OF THE PARTY OF THE PARTY OF THE PARTY OF TH
		112 Technology Only Sethlehers, PA 18911; North Souther				3 99	Concentration benefit	311	Esthishsm City	5979		AU CEN PAR SES Subsar	B.:	397	In	1.263		ANA	Electrical and planty on a co-	ARREST STATE OF THE PERSON
	Snarzozz arachtez anarzoza a	1900 Stulke Blad Bothlehere PA 18017 Trojthalastice	1 30 3 2 3	2	1	2 69	Christofichist town	000011160	Bottole Japan City	505A				22.000		67.343		Asing	Andre Cohine	
	BOLOGIS TOLOGIS BOROWS P	2666 Ronte 376 Bethlebers, PA 18015 Normanumon		13.	: <b>1</b>	7 00	Contenualist-tu-sed	*********		3833 . 33		10 CFB Pun 433				204	·el·merer	A:164		e interest
	9/16/2015 9/26/2015 B/25/2021 P	South Mountain Drive Seattlehem PA 2861, Northemoton		<b>10</b>		14	Concentration-based	MACONIN.	LowerSascon Townskip	5202 Bi	<b>33</b>					25.785		Active	(University	municomit
		163 Webster Stepst Bethfeltern, 16 12015 Northampion		14.		7 9%	Concentration to be sed		Eriklohem City	8224					\$	46.425		ASSER	University	enilleenit
	50220018 6022018 54374013 F	2545 Sebosnyzyelle Road Bublishern, PA 12 Luhlels		32	21	2 9/0	Consumination leaved	<u> </u>	Bethot/gers City	1962		Principle Commence				58 (95		Active	Benedi	-
	MARGOL MARGOL MARGOLA	225 Oily Line Foud Rel Niehem, PA 18017 Liableh	July	38		4 650	Concapienter bated		(Buthlehens City	714	a comment		epopolitic despression	and the second		74.776		Active	Industrial beautiv	
		2172 City Line Road Battlehem PA 18016 Lighleti	\$ 2500 XX	9	<b> </b>	3 949	Concentration based	**********	Delivishem CIN	2042	20 11 Sec.		CLOSSON	Andrew Same Color		11.175		Adia .	Severare bottler	
		23 S. Commerce West Cethlehem PA 19917, fronth supplier				2 9/0	Concentration-based		Hassar Textules	3059	na russon ou	Andreas Contraction of the Contraction of the Contraction of the Contraction of the Contraction of the Contraction of the Contraction of the Contraction of the Contraction of the Contraction of the Contraction of the Contraction of the Contraction of the Contraction of the Contraction of the Contraction of the Contraction of the Contraction of the Contraction of the Contraction of the Contraction of the Contraction of the Contraction of the Contraction of the Contraction of the Contraction of the Contraction of the Contraction of the Contraction of the Contraction of the Contraction of the Contraction of the Contraction of the Contraction of the Contraction of the Contraction of the Contraction of the Contraction of the Contraction of the Contraction of the Contraction of the Contraction of the Contraction of the Contraction of the Contraction of the Contraction of the Contraction of the Contraction of the Contraction of the Contraction of the Contraction of the Contraction of the Contraction of the Contraction of the Contraction of the Contraction of the Contraction of the Contraction of the Contraction of the Contraction of the Contraction of the Contraction of the Contraction of the Contraction of the Contraction of the Contraction of the Contraction of the Contraction of the Contraction of the Contraction of the Contraction of the Contraction of the Contraction of the Contraction of the Contraction of the Contraction of the Contraction of the Contraction of the Contraction of the Contraction of the Contraction of the Contraction of the Contraction of the Contraction of the Contraction of the Contraction of the Contraction of the Contraction of the Contraction of the Contraction of the Contraction of the Contraction of the Contraction of the Contraction of the Contraction of the Contraction of the Contraction of the Contraction of the Contraction of the Contraction of the Contraction of the Contraction of the Contraction of the Contraction of the Contraction of the Contraction of the Contraction of the Contr	and the second	egyet rivingen i re	1000 m ( ) m ( ) m ( ) m ( ) m ( ) m ( ) m ( ) m ( ) m ( ) m ( ) m ( ) m ( ) m ( ) m ( ) m ( ) m ( ) m ( ) m ( ) m ( ) m ( ) m ( ) m ( ) m ( ) m ( ) m ( ) m ( ) m ( ) m ( ) m ( ) m ( ) m ( ) m ( ) m ( ) m ( ) m ( ) m ( ) m ( ) m ( ) m ( ) m ( ) m ( ) m ( ) m ( ) m ( ) m ( ) m ( ) m ( ) m ( ) m ( ) m ( ) m ( ) m ( ) m ( ) m ( ) m ( ) m ( ) m ( ) m ( ) m ( ) m ( ) m ( ) m ( ) m ( ) m ( ) m ( ) m ( ) m ( ) m ( ) m ( ) m ( ) m ( ) m ( ) m ( ) m ( ) m ( ) m ( ) m ( ) m ( ) m ( ) m ( ) m ( ) m ( ) m ( ) m ( ) m ( ) m ( ) m ( ) m ( ) m ( ) m ( ) m ( ) m ( ) m ( ) m ( ) m ( ) m ( ) m ( ) m ( ) m ( ) m ( ) m ( ) m ( ) m ( ) m ( ) m ( ) m ( ) m ( ) m ( ) m ( ) m ( ) m ( ) m ( ) m ( ) m ( ) m ( ) m ( ) m ( ) m ( ) m ( ) m ( ) m ( ) m ( ) m ( ) m ( ) m ( ) m ( ) m ( ) m ( ) m ( ) m ( ) m ( ) m ( ) m ( ) m ( ) m ( ) m ( ) m ( ) m ( ) m ( ) m ( ) m ( ) m ( ) m ( ) m ( ) m ( ) m ( ) m ( ) m ( ) m ( ) m ( ) m ( ) m ( ) m ( ) m ( ) m ( ) m ( ) m ( ) m ( ) m ( ) m ( ) m ( ) m ( ) m ( ) m ( ) m ( ) m ( ) m ( ) m ( ) m ( ) m ( ) m ( ) m ( ) m ( ) m ( ) m ( ) m ( ) m ( ) m ( ) m ( ) m ( ) m ( ) m ( ) m ( ) m ( ) m ( ) m ( ) m ( ) m ( ) m ( ) m ( ) m ( ) m ( ) m ( ) m ( ) m ( ) m ( ) m ( ) m ( ) m ( ) m ( ) m ( ) m ( ) m ( ) m ( ) m ( ) m ( ) m ( ) m ( ) m ( ) m ( ) m ( ) m ( ) m ( ) m ( ) m ( ) m ( ) m ( ) m ( ) m ( ) m ( ) m ( ) m ( ) m ( ) m ( ) m ( ) m ( ) m ( ) m ( ) m ( ) m ( ) m ( ) m ( ) m ( ) m ( ) m ( ) m ( ) m ( ) m ( ) m ( ) m ( ) m ( ) m ( ) m ( ) m ( ) m ( ) m ( ) m ( ) m ( ) m ( ) m ( ) m ( ) m ( ) m ( ) m ( ) m ( ) m ( ) m ( ) m ( ) m ( ) m ( ) m ( ) m ( ) m ( ) m ( ) m ( ) m ( ) m ( ) m ( ) m ( ) m ( ) m ( ) m ( ) m ( ) m ( ) m ( ) m ( ) m ( ) m ( ) m ( ) m ( ) m ( ) m ( ) m ( ) m ( ) m ( ) m ( ) m ( ) m ( ) m ( ) m ( ) m ( ) m ( ) m ( ) m ( ) m ( ) m ( ) m ( ) m ( ) m ( ) m ( ) m ( ) m ( ) m ( ) m ( ) m ( ) m ( ) m ( ) m ( ) m ( ) m ( ) m ( ) m ( ) m ( ) m ( ) m ( ) m ( ) m ( ) m ( ) m ( ) m ( ) m ( ) m ( ) m ( ) m ( ) m ( ) m ( ) m ( ) m ( ) m ( ) m ( ) m ( ) m ( ) m ( ) m ( ) m ( ) m ( ) m ( ) m ( ) m ( ) m ( ) m	2.591		Alle	Prostancia processor post	175
	9/30/40/0 10/15/2000 10/15/2021 sb	1359 banks R.L. Buthinham FS 18015 Nighthalinetin	1		1;		Consuder General		Hitlerioen Ferskin	2656	323111	16101	50/2 day 20 80% days			3.384		Igadice	Powercup ethnical	
		\$220 Win Drive, Rethiehem, Pr. 15017 Commemores	et mercean	3	20312200000000	2 4/3	Concentral in-hased		Best-let-ere City	2669				CK 80 1 10 / 10 W 1000 CD X 1		78.00%			Pon contribe and so during	
	9/17/2016 9/30/2015 9/29/2022 PP	350 Schalden Cir, Bathlahore PA 12017   Morthamoton	3 2	19	1	2 311	Concentration-based		Henover Township	2600 75	<b>H</b>	40 CFA Part 430 Subarr		39017	0 - A . C	20,426		Active .	Pharmacestical manufactu	
	2/19/2019 4/1/2019 1/21/2024 8	145 Stimenville Bood Bestration. CA 1881: Northameton	d Michael	3.	21 0	2 34	Concentration-based		Setimetern Cay	5167	vi i mining			i		3 612		Astive	Compressed see green/ect.	
Presents, Inc.	ALIBORATE GLOUPS STATESTA	1257 endrug é Setbialidin PA 18617 Lableir		14	. 1	2 990	Committeen based		- Hengest Tow-voltage	2518 51	<b>9</b>				1 (1	1.038	A	Arbox	Chancel perhaeneantie	
		2400 factors for Brinispon, PA (4030 - toolkermica	al-minerary	19	21	3 60	Comportation based	Correction.	But hielands Township	7149		SKYPO 40 CFR Part 439 Subset				2,054		(kdPree	Charmeretated results to	
Let of Permit	MISCOLI SCHOOLS SCHOOL P	5010 Ave S. Cathleham PA 14037 Labor	1000	25	1	2 0.0	Concentration-based	06.100.20	Handwar Tomashia	2031		AD CFR Part 139 Substat	D	229713		231.353		Adle	Pharmacagnical magnifector	Pine subpart D
Ar.leftocotte's	7/10/2021 M/12/2020 A/12/2015 P	1171 St. Lung's Mind. Lanton, Ph. 11545 (Continuenting.)		12	. 31	1 00	Concentration-based	2000000	Bettelehem Township	6062	N 000000		200000000000000000000000000000000000000	Ana 1114 (CA 01111)	10.0.3003.603.603	38.339		APR.	Honeli d	
		EUT Chings Stone Betidighern FA 18015 Luideli	alc: 908	22	(1) (CO)		Concumption times	S	Faculta is FAU Borough	EDG2					200000000000000000000000000000000000000	J1.122		Active	Hotel	c. (1) (2) (1)
		3510 Highland Ave Seption pp. PA 18017 Northematics	40.356.83	9	31.	0 000	Con-comment on moved	VV VX 8.	Hancor Township	3834		40 CFR Pan 439 Dibboar	D.		<u>.</u>	61	× 1000000000000000000000000000000000000	Ipacitive	Openinet solite Persolatio	entrantion D
	1/31/2023 2/1/2023 1/31/2023 29	SPECTO could like Road Bethlehem, PA 1 Komhamette.	100 X X 10	6	4.	2 5%	Concentration-based	30225X	Lewer Nazarath Township	2000				z		13,411		Applica	The manufacturar	Yes
t PuHi		3910 Stelled Pulls Place Bertraham, PA 181 Konhamoton	10000	25	241-25	2 040	Concepts about based		:HanoorTourship	3064	e mines	on my lasty without		(1, 185, 1, 1, 1, 1, 1, 1, 1, 1, 1, 1, 1, 1, 1,	[00]	74.570		Active	Candymanufectures	azotkiai
March at D.C	SUSTAINED AND TOOK SUSTAINED BY	695 Caminorca Way Sulje 990. Bothlichen: morthamistos	10080	3	21	2 89	Concention to be bed a	18/5/11/18	Hangest Township	1643 \$191	O .	dg CFh Pag 432		3 3 3 3 3 3		201		Achre	Supposed and bled is at Institu	
nt & Consense	entripole shouldes ensones e	stifut Commone Was Belbishers Po ISCS sprehamptes	de la company	8		3 00	Con antrattics hated	ARRES	Handwir Township	2047			On English Drillian	parties of the parties of the parties	en and an arrange and a second	40.763		deliyah	Alean Protect Corner assess	i
correspondences	double Colours (see 15 America) Colours					St. 1863/000		66.000		560,7002 1209	C CONCINE	gan Jenesalia ing	gg tanna accessors.		150000000000000000000000000000000000000	2000 0000	man ( ) 2000 00000		1 1 1 1 1 1 1 1 1 1 1 1 1 1 1 1 1 1 1	201201

Additional information (e.g. Permit coverage changes compared to the previous reporting year)

Facility Name: City of Bethlehem Wastewater Tr

Permit Number: PA0026042

Reporting Period: 2022

POTW Name: City of Bethlehem

#### Return to Home

#### **Attachment B: Copy of Newspaper Notice of SNC**

Provide a copy of the newspaper notice identifying all IUs which were in SNC during the reporting period. The notice must show the name of the paper and the date of publication.

Copy of Newspaper Notice of SNC submitted?	Yes
	***
Additional Information	1

Facility Name: City of Bethlehem Wastewa

Permit Number: PA0026042 Reporting Period: 2022

POTW Name: City of Bethlehem

#### Return to Home

#### Attachment C: Description of Each Incidence of Pass Through or Interference

Provide a description of each incidence of Pass Through or Interference at the wastewater treatment plant or collection system during the year, the cause if determined, and any actions taken by the POTW in response to the Pass Through or Interference.

#### Description of Pass Through/Interference

01 On 5/13/2022 there was a dry v	veather sanitary sewer overflow at	one of the city's pump stations	s. The
02 overflow was caused by a visco	us material that damaged the pum	ps in the pump station. The city	
03 determined that Pando Interna	tional LLC was the most likely sourc	ce of this viscous material. We	
04 issued a cease & desist order to	stop them from discharging indust	trial wastewater while the city	
05 continued its investigation. The	issue at the pump station did not r	eoccur once Pando stopped	
06 discharging their industrial was	tewater,	PERMITS HAPANE	
07		<b>的现在分词</b>	
08			3 3 (4)
09			
10			
11		3.3 17.1/2/02/03	

Additional Information	

Facility Name: City of Bethleher Permit Number: PA0026042 Reporting Period: 2022 POTW Name: City of Bethleher

Return to Home

#### Attachment D: Description of Significant Change in Program Funding/Staffing

An explanation of any significant decrease (20% or greater) in pretreatment funding or staffing of the POTW's Pretreatment Program.

Description of Significant Change in Program Funding/Staffing

Facility Name: City of Bethlehem Wastewater Treatment I Permit Number: PA0025042 Reporting Period: 2022 POTW Name: City of Bethlehem

#### Return to Home

# Attachment E1: Permitted Industrial Users (part 1 of 2) Provide a printout or listing of all permitted non-SIUs

Permitted Non-SIUs	Address	County	Jurisdiction	SIC Code	NAICS Code	Rationale for permitting these non-SIUs
	L Section and an artist and an artist					
		4.7.90				100000000000000000000000000000000000000
						Exployer (PAPO) and Explored States
						T1.70 b) 24% ( 5.50
				77.6		
			0.000			NKO WILLES OF THE STATE OF THE STATE OF THE STATE OF THE STATE OF THE STATE OF THE STATE OF THE STATE OF THE STATE OF THE STATE OF THE STATE OF THE STATE OF THE STATE OF THE STATE OF THE STATE OF THE STATE OF THE STATE OF THE STATE OF THE STATE OF THE STATE OF THE STATE OF THE STATE OF THE STATE OF THE STATE OF THE STATE OF THE STATE OF THE STATE OF THE STATE OF THE STATE OF THE STATE OF THE STATE OF THE STATE OF THE STATE OF THE STATE OF THE STATE OF THE STATE OF THE STATE OF THE STATE OF THE STATE OF THE STATE OF THE STATE OF THE STATE OF THE STATE OF THE STATE OF THE STATE OF THE STATE OF THE STATE OF THE STATE OF THE STATE OF THE STATE OF THE STATE OF THE STATE OF THE STATE OF THE STATE OF THE STATE OF THE STATE OF THE STATE OF THE STATE OF THE STATE OF THE STATE OF THE STATE OF THE STATE OF THE STATE OF THE STATE OF THE STATE OF THE STATE OF THE STATE OF THE STATE OF THE STATE OF THE STATE OF THE STATE OF THE STATE OF THE STATE OF THE STATE OF THE STATE OF THE STATE OF THE STATE OF THE STATE OF THE STATE OF THE STATE OF THE STATE OF THE STATE OF THE STATE OF THE STATE OF THE STATE OF THE STATE OF THE STATE OF THE STATE OF THE STATE OF THE STATE OF THE STATE OF THE STATE OF THE STATE OF THE STATE OF THE STATE OF THE STATE OF THE STATE OF THE STATE OF THE STATE OF THE STATE OF THE STATE OF THE STATE OF THE STATE OF THE STATE OF THE STATE OF THE STATE OF THE STATE OF THE STATE OF THE STATE OF THE STATE OF THE STATE OF THE STATE OF THE STATE OF THE STATE OF THE STATE OF THE STATE OF THE STATE OF THE STATE OF THE STATE OF THE STATE OF THE STATE OF THE STATE OF THE STATE OF THE STATE OF THE STATE OF THE STATE OF THE STATE OF THE STATE OF THE STATE OF THE STATE OF THE STATE OF THE STATE OF THE STATE OF THE STATE OF THE STATE OF THE STATE OF THE STATE OF THE STATE OF THE STATE OF THE STATE OF THE STATE OF THE STATE OF THE STATE OF THE STATE OF THE STATE OF THE STATE OF THE STATE OF THE STATE OF THE STATE OF THE STATE OF THE STATE OF THE STATE OF THE STATE OF THE STATE OF THE STATE OF THE STATE OF THE STATE OF THE
SSAC DEMONSTRATION			3.4,3.4,0,0.5,40.			THE RESIDENCE AND ADDRESS OF THE PARTY OF THE PARTY OF THE PARTY OF THE PARTY OF THE PARTY OF THE PARTY OF THE PARTY OF THE PARTY OF THE PARTY OF THE PARTY OF THE PARTY OF THE PARTY OF THE PARTY OF THE PARTY OF THE PARTY OF THE PARTY OF THE PARTY OF THE PARTY OF THE PARTY OF THE PARTY OF THE PARTY OF THE PARTY OF THE PARTY OF THE PARTY OF THE PARTY OF THE PARTY OF THE PARTY OF THE PARTY OF THE PARTY OF THE PARTY OF THE PARTY OF THE PARTY OF THE PARTY OF THE PARTY OF THE PARTY OF THE PARTY OF THE PARTY OF THE PARTY OF THE PARTY OF THE PARTY OF THE PARTY OF THE PARTY OF THE PARTY OF THE PARTY OF THE PARTY OF THE PARTY OF THE PARTY OF THE PARTY OF THE PARTY OF THE PARTY OF THE PARTY OF THE PARTY OF THE PARTY OF THE PARTY OF THE PARTY OF THE PARTY OF THE PARTY OF THE PARTY OF THE PARTY OF THE PARTY OF THE PARTY OF THE PARTY OF THE PARTY OF THE PARTY OF THE PARTY OF THE PARTY OF THE PARTY OF THE PARTY OF THE PARTY OF THE PARTY OF THE PARTY OF THE PARTY OF THE PARTY OF THE PARTY OF THE PARTY OF THE PARTY OF THE PARTY OF THE PARTY OF THE PARTY OF THE PARTY OF THE PARTY OF THE PARTY OF THE PARTY OF THE PARTY OF THE PARTY OF THE PARTY OF THE PARTY OF THE PARTY OF THE PARTY OF THE PARTY OF THE PARTY OF THE PARTY OF THE PARTY OF THE PARTY OF THE PARTY OF THE PARTY OF THE PARTY OF THE PARTY OF THE PARTY OF THE PARTY OF THE PARTY OF THE PARTY OF THE PARTY OF THE PARTY OF THE PARTY OF THE PARTY OF THE PARTY OF THE PARTY OF THE PARTY OF THE PARTY OF THE PARTY OF THE PARTY OF THE PARTY OF THE PARTY OF THE PARTY OF THE PARTY OF THE PARTY OF THE PARTY OF THE PARTY OF THE PARTY OF THE PARTY OF THE PARTY OF THE PARTY OF THE PARTY OF THE PARTY OF THE PARTY OF THE PARTY OF THE PARTY OF THE PARTY OF THE PARTY OF THE PARTY OF THE PARTY OF THE PARTY OF THE PARTY OF THE PARTY OF THE PARTY OF THE PARTY OF THE PARTY OF THE PARTY OF THE PARTY OF THE PARTY OF THE PARTY OF THE PARTY OF THE PARTY OF THE PARTY OF THE PARTY OF THE PARTY OF THE PARTY OF THE PARTY OF THE PARTY OF THE PARTY OF THE PARTY OF THE PARTY OF THE PARTY OF THE PARTY OF TH
	10000					
				Denem		
		1300				
			37.00			In the state of the state of the state of the state of the state of the state of the state of the state of the state of the state of the state of the state of the state of the state of the state of the state of the state of the state of the state of the state of the state of the state of the state of the state of the state of the state of the state of the state of the state of the state of the state of the state of the state of the state of the state of the state of the state of the state of the state of the state of the state of the state of the state of the state of the state of the state of the state of the state of the state of the state of the state of the state of the state of the state of the state of the state of the state of the state of the state of the state of the state of the state of the state of the state of the state of the state of the state of the state of the state of the state of the state of the state of the state of the state of the state of the state of the state of the state of the state of the state of the state of the state of the state of the state of the state of the state of the state of the state of the state of the state of the state of the state of the state of the state of the state of the state of the state of the state of the state of the state of the state of the state of the state of the state of the state of the state of the state of the state of the state of the state of the state of the state of the state of the state of the state of the state of the state of the state of the state of the state of the state of the state of the state of the state of the state of the state of the state of the state of the state of the state of the state of the state of the state of the state of the state of the state of the state of the state of the state of the state of the state of the state of the state of the state of the state of the state of the state of the state of the state of the state of the state of the state of the state of the state of the state of the state of the state of th
	## ## ## ## ## ## ## ## ## ## ## ## ##	(170				4 2 2 2 2 2 2 2 2 2 2 2 2 2 2 2 2 2 2 2
				2.11		
				6,0000000		The state of the state of the state of the state of the state of the state of the state of the state of the state of the state of the state of the state of the state of the state of the state of the state of the state of the state of the state of the state of the state of the state of the state of the state of the state of the state of the state of the state of the state of the state of the state of the state of the state of the state of the state of the state of the state of the state of the state of the state of the state of the state of the state of the state of the state of the state of the state of the state of the state of the state of the state of the state of the state of the state of the state of the state of the state of the state of the state of the state of the state of the state of the state of the state of the state of the state of the state of the state of the state of the state of the state of the state of the state of the state of the state of the state of the state of the state of the state of the state of the state of the state of the state of the state of the state of the state of the state of the state of the state of the state of the state of the state of the state of the state of the state of the state of the state of the state of the state of the state of the state of the state of the state of the state of the state of the state of the state of the state of the state of the state of the state of the state of the state of the state of the state of the state of the state of the state of the state of the state of the state of the state of the state of the state of the state of the state of the state of the state of the state of the state of the state of the state of the state of the state of the state of the state of the state of the state of the state of the state of the state of the state of the state of the state of the state of the state of the state of the state of the state of the state of the state of the state of the state of the state of the state of the state of the state of the s
					Digital Miles	
18.3 (2.3)			Lauren et al.	de la compa		

Additional Information

Facility Name: City of Bethlehem Wastewater Treatment Plant Permit Number: PA0026042

Reporting Period: 2022

POTW Name: City of Bethlehem

Return to Home

#### Attachment E2: Permitted Industrial Users (part 2 of 2)

Provide a printout or listing of all SIUs covered by a General Permit

SIUs covered by a General Permit	Justification Criteria
01	
02	
03	
04	
05	
06	
07 08	
09	
10	
12	
13	
14	
15	
16	
17	
18	
20	
Add more rows Proces	
Additional Information	

Facility Name: City of Bethlehem Wastewater Treatment Plant Permit Number: PA0026042 Reporting Period: 2022 POTW Name: City of Bethlehem

Return to Home

# Attachment F: IUs in SNC During the Reporting Period For those IUs in SNC during the Reporting Period

J Name	Reason for SNC	Date of Enforcement Action	Type of Enforcement Action	Parameter(s) Violated	Date in Compliance	Penalties Assessed	Penalties Collected	Quarters in SNC	In SI duri PRP
	TRC violation for oil & grease during the				198				
facintosh Linen and Uniform	1/1/222 to 6/30/2022 and 4/1/2022 to 9/30/2022 reporting periods.	8/1/2022	Notice of violation	Oil & Grease	6/21/2022	Yes	Yes	2	2 No
	On 5/13/2022 there was a dry weather sanitary sewer overflow at one of the city's pump stations. The overflow was caused by a viscous material that damaged the pumps in the pump station. The city determined that Pando International LLC was the most likely source of this viscous material. We issued a cease & desist order to stop them from discharging industrial wastewater while the city continued its investigation. The issue at the pump station did not reoccur once Pando stopped discharging their industrial wastewater. The cease & desist order had conditions that Pando International LLC had to meet to be allowed to start discharging its industrial wastewater again. Instead of meeting these requirements, Pando International LLC decided to dismantle their pretreatment system and are hauling their industrial wastewater offsite. The cease & desist order will remain in effect until Pando International LLC either								
ando International LLC	meets the requirements listed in the order or their permit expires.	6/14/2022	Cease & Desist 0	None	Ongoing	Yes	Yes	á	No.
iramal Critical Care, Inc.	TRC violations for chloroform, diethylamine, and methyl chloride.	2/21/2023	Notice of Nonco	Chloroform, dlethyl	ar 2/2/2023	No	No	1	L No
trong Brews LLC	Failure to submit required report within 45 days.	4/11/2022	Notice of Nonco	Nane	10/26/2022	No	No	1	l No
			2.000						
						E.S.			╁
									-
	324								
							-	-	+

Facility Name: City of Bethlehem Wastewater Treatment Plant

Permit Number: PA0026042 Reporting Period: 2022

POTW Name: City of Bethlehem

#### Return to Home

#### **Attachment G: Modification History**

Type of Modification	Description of Modification	Date of PN	Approval
	(1) (1) (1) (1) (1) (1) (1) (1) (1) (1)		
		100000	
			1
	\$16年期间建設(X		

Expected Modifications

Facility Name: City of Bethlehem Wastewater Treatment Plant

Permit Number: PA0026042

Reporting Period: 2022 POTW Name: City of Bethlehem

#### Return to Home

#### Attachment H: Influent/Effluent and Biosolids Monitoring

Influent Monitoring Results Submitted or Attached?	Yes	Includes priority pollutant scan where applicable
Effluent Monitoring Results Submitted or Attached?	Yes	
Biosolids Monitoring Results Submitted or Attached?	Yes	Includes priority pollutant scan where applicable
	D	•
Additional Information		



The signature certification page must be printed, signed, and sent in hard copy to US EPA Region 3 at the address below. The QR code must be visible.

Attn: U.S. EPA Region 3 Pretreatment [3WD41]

Four Penn Center

1600 John F Kennedy Blvd

Philadelphia, PA 19103-2852

I certify under penalty of law that this document and all attachments were prepared under my direction or supervision in accordance with a system designed to assure that qualified personnel properly gather and evaluate the information submitted. Based on my inquiry of the person or persons who manage the system, or those persons directly responsible for gathering the information, the information submitted is, to the best of my knowledge and belief, true, accurate and complete. I am aware that there are significant penalties for submitting false information, including the possibility of fine and imprisonment for knowing violations.

Facility Name: City of Bethlehem Wastewater Treatment Plant; Permit Number: PA0026042; Reporting

	03/28/2023
Authorized Signatory Official	Date
Print or type name and title	

Note: The Signatory Official is the person authorized by the POTW to sign the Annual Report (see 40 CFR Section 403.12(m)).

The following documents may be attached to the email or hard copies can be mailed to US EPA Region 3

- 1. A copy of the newspaper notice identifying all IUs which were in SNC during the reporting period. The notice must show the name of the paper and the date of publication.
- 2. The results of all influent monitoring results that were performed as required in the Pretreatment section of your state issued NPDES permit. The results must include the name of the pollutant, measured concentration, analytical method used, detection limit, date
- 3. The results of all effluent monitoring results from the monitoring required by the Pretreatment section of your state issued NPDES permit. Provide monitoring results for those pollutants that were reported above the detection limit. The results must include the
- 4. The results of all monitoring results for biosolids (sludge) monitoring for any pollutants listed in 40 CFR Part 122, Appendix D, Table II, III, and V. This is for final sludge to disposal only. This monitoring may have been required by your state issued NPDES permit, or a

Time Stamp: User Stamp:

F	To the control of the control of the control of the control of the control of the control of the control of the control of the control of the control of the control of the control of the control of the control of the control of the control of the control of the control of the control of the control of the control of the control of the control of the control of the control of the control of the control of the control of the control of the control of the control of the control of the control of the control of the control of the control of the control of the control of the control of the control of the control of the control of the control of the control of the control of the control of the control of the control of the control of the control of the control of the control of the control of the control of the control of the control of the control of the control of the control of the control of the control of the control of the control of the control of the control of the control of the control of the control of the control of the control of the control of the control of the control of the control of the control of the control of the control of the control of the control of the control of the control of the control of the control of the control of the control of the control of the control of the control of the control of the control of the control of the control of the control of the control of the control of the control of the control of the control of the control of the control of the control of the control of the control of the control of the control of the control of the control of the control of the control of the control of the control of the control of the control of the control of the control of the control of the control of the control of the control of the control of the control of the control of the control of the control of the control of the control of the control of the control of the control of the control of the control of the control of the control of the control of the control of the control of the	1													
	CITY OF BETHLEHEM	***************************************													
		UNITS:	MG/L												
Location:	INFLUENT				Date	Date					Date	Dete .	Date		Date
	Poliutant	Goals	Frequency	1/20/2022	2/24/2022	3/17/2022	4/13/2022	5/18/2022	6/16/2022	7/22/2022	8/18/2022	9/15/2022	10/13/2022	11/10/2022	12/15/2022
01002	ARGENICATOTAL	0.0112	4	<0.0004	0.0004	0.0004	<0.0004	0.0004	<0.0004	0.0005	<0.0005	<0.0004	0.001	<0.0005	<0.0005
00310	BOD, DDAYGAR ST. 1997	368,752	0	433	406	419	339	330	352	390	434	375	373	417	376
01022	BOROLAYOTAL CLUB LANGE CONTROL	8.178	0												
01027	CADMILIM-TOTAL SEASON OF COLUMN	0.0049	4	<0.0002	<0.0002	<0.0002	<0.0002	<0.0002	<0.0002	<0.0006	<0.0002	<0.0001	<0.0002	<0.0002	<0.0002
01034	CHROMIUM TOTAL BENEFIT STATES	1.3671	4	0.006	0.006	0.007	0.01	0.011	0.01	0.01	0.097	0.007	0.009	0.011	0.007
01042	COPPERATORAL TURBERS OF THE SECOND	0.208	4	0.047	0.045	0.053	0.059	0.034	0.053	0.077	0.073	0.041	0.104	0.082	0.035
00720	OYANDE TOTAL DESCRIPTION	0.0367	4	<0.010	0.005	<0.004	0.01	0.01	<0.010	<0.010	<0.010	<0.010	<0.010	<0.010	<0.011
01051	LEAGUE (ETALTA ETALTA EN ESTATA SUE SE	0.0436	4	0.005	0.004	0.004	0.005	0.002	0.005	0.007	0.006	0.002	0.01	0.003	0.004
71900	MERCURYALO AUGUST SANGERANIA (C. 16)	0.001	4	<0.00013	<0.00009	<0.00010	<0.0011	<0.00009	0.00009	<0.0001	<0.00009	0.0001	0.00036	0.0004	0.00009
01062	Mointelplanish etself aller et et et et	0.0244	4	0.002	0.003	0.003	0.003	0.003	0.003	0.005	0.003	0.003	0.003	0.003	0.007
01067	NICKELE (CYALISM THE EXPERIENCE)	0.1234	4	0.0037	0.0031	0.0056	0.0028	0.0028	0.0035	0.0069	0.0045	0.0049	0.0047	0.004	0.0033
00610	NITROGEN AMMONIA MINET	46.875	0	30.8	29.2	30.2	24.8	25.9	28	29.7	30	29.9	28.3	29.8	28.7
01147	SELENIOMATOTALE MIRREPORTURA (C.)	0.0247	4	0.0006	0.0008	0.0009	0.001	0.0009	0.0008	0.001	0.0009	0.0007	0.0005	0.0007	0.0006
01077	SINTERCOVAL CONTRACTOR CONTRACTOR	0.0194	4	<0.0009	<0.0010	0.0016	<0.0006	<0.0005	<0.0024	<0.0005	<0.0007	<0.0004	<0.0009	<0.0006	<0.0004
00530	SOUDS TOTAL SUSPENDED SETS SETS	290.627	0	374	430	403	295	254	287	290	303	268	244	309	286
01092	ZINGS (CIA) A CONCURSION CONCURSION	0.4083	4	0.161	0.172	0.191	0.158	0.15	0.174	0.249	0.22	0.119	0.193	0.171	0.149
	LEW MARKETON CONTRACTOR														
	COMPANY OF THE PARTY OF THE PAR														

Facility Name:	CITY OF BETHLEHEM	1													
Facility ID:	PAP026042	UNITS:	MG/L												
Location:	EFFLUENT											Date	Date	Date	Date
	Pollutant	Goals	Frequency	1/20/2022	2/24/2022	3/17/2022	4/13/2022	5/18/2022	6/16/2022	7/22/2022	8/18/2022	9/15/2022	10/13/2022	11/10/2022	12/15/2022
01002	ARSENIC-TOTAL	0.256	4	0.0005	<0.0004	<0.0004	<0.0004	<0.0004	<0.0004	0.0004	<0.0004	0.0005	0.001	<0.0004	0.0005
00310	BOD- 5-DAY	No Goal	0												
01022	BORON- TOTAL	8.178	0												
01027	CADMIUM-TOTAL	0.0016	4	<0.0002	<0.0002	<0.0002	<0.0002	<0.0002	<0.0002	<0.0002	<0.0002	<0.0001	<0.0002	<0.0002	<0.0002
01034	CHROMIUM- TOTAL	Monitor	4	0.0034	0.0033	0.0032	0.0057	0.0068	0.0042	0.003	0.0031	0.0034	0.0035	0.0045	0.0043
01042	COPPER- TOTAL	0.1	4	0.011	0.008	0.013	0.007	0.004	0.005	0.006	0.004	0.004	0.015	0.015	0.005
00720	CYANIDE- TOTAL	0.022	4	0.022	0.012	0.013	<0.01	<0.010	<0.010	<0.010	<0.010	<0.010	<0.010	<0.010	0.011
01051	LEAD- TOTAL	0.022	4	0.001	<0.0006	0.0007	<0.0006	<0.0006	<0.0006	0.0007	<0.0006	<0.0006	0.001	<0.0006	<0.0006
71900	MERCURY- TOTAL	0.0003	4	<0.00009	<0.00009	<0.00009	<0.00009	<0.00009	<0.00009	<0.00009	<0.00009	<0.00009	<0.00009	<0.00009	<0.00009
01062	MOLYBDENUM- TOTAL	Monitor	4	<0.002	<0.003	<0.003	<0.003	<0.003	<0.003	<0.003	<0.003	<0.003	<0.003	<0.003	0.005
01067	NICKEL- TOTAL	0.322	4	0.0027	0.0038	0.0033	0.002	0.0022	0.003	0.0036	0.0029	0.004	0.0024	0.0042	0.0024
00610	NITROGEN- AMMONIA	No Goal	0												
01147	SELENIUM- TOTAL	0.024	4	0.0007	0.0006	0.0008	0.0008	0.0007	0.0005	0.0008	0.0006	0.0007	<0.0003	0.0006	0.0005
01077	SILVER- TOTAL	0.006	4	<0.0004	<0.0004	<0.0004	<0.0004	<0.0004	<0.0004	<0.0004	<0.0004	<0.0003	<0.0004	<0.0004	<0.0004
00530	SOLIDS- TOTAL SUSPENDED	No Goai	0												
01092	ZINC- TOTAL	0.147	4	0.046	0.061	0.054	0.044	0.057	0.061	0.047	0.034	0.041	0.061	0.049	0.061

Facility Name:	CITY OF BETHLEHEM	1													
Facility ID:	PAP026042	UNITS:	MG/KG												
Location:	SLUDGE		DRY WT	Date	Date	Date									
	Poliutant	Goals	Frequency	1/20/2022	2/24/2022	3/17/2022	4/13/2022	5/18/2022	6/16/2022	7/22/2022	8/18/2022	9/15/2022	10/12/2022	11/10/2022	12/15/2022
01002	ARSENIC- TOTAL	41	4	<21.8	<21.7	<21.1	<20.5	<22.3	<22.6	<20.7	<20.4	<4.0	<25.0	<23.7	<21.9
00310	BOD- 5-DAY	No Goal	0												
01022	BORON- TOTAL	No Goal	0												
01027	CADMIUM- TOTAL	39	4	<2.18	<2.17	<2.11	<2.05	<2.23	<2.26	<2.07	<2.04	<2.20	<2.50	<2.37	<2.19
01034	CHROMIUM- TOTAL	Monitor	4	50.4	49.5	49.5	45.2	60	73.7	67.2	50	41.6	50.9	63.6	41.1
01042	COPPER- TOTAL	1500	4	479	386	440	372	370	414	426	410	426	460	471	398
00720	CYANIDE: TOTAL	Monitor	4	<2.84	3.31	3.71	<443	<4.90	6.76	9.16	7.1	<4.57	5.21	<4.83	5.71
01051	LEAD-TOTAL	300	4	42.4	35.7	30.9	35.1	31.5	76.1	48.1	37.4	38.2	41.8	34.1	30.2
71900	MERCURY: TOTAL	17	4	1.29	1.06	1.03	1.89	0.74	1.37	0.789	10.6	1.69	1.17	1.19	0.98
01062	MOLYBDENUM- TOTAL	75	4	5.8	5.4	6.5	7.2	6.2	9	13.2	12.7	12.5	11.3	9.2	11.2
01067	NICKEL-TOTAL	420	4	23.5	16.7	19	16.5	16	18.3	16.9	16.3	14.9	19	27.3	17.9
00610	NITROGEN- AMMONIA	No Goal	0	5700	9150	7500	8150	11300	9260	9090	10400	13100	14400	8080	14100
01147	SELENIUM- TOTAL	100	4	<21.8	<21.7	<21.1	<20.5	<22.3	<22.6	<20.7	<20.4	8.3	<25.0	<23.7	<21.9
01077	SILVER-TOTAL	Monitor	4	13.1	9.63	7.2	7.55	4.9	8.76	6.27	5.19	4.04	4.1	9.81	5.46
00530	SOLIDS: TOTAL SUSPENDED	No Goal	0												
01092	ZINC- TOTAL	2800	4	1360	1220	1170	1160	937	1010	1080	1290	1150	1040	1100	910

# APPENDIX D

# **FLOW METER CALIBRATION REPORTS**

P.O. BOX 196, EAST EARL, PA 17519 PHONE: (717) 768-0800 FAX: (717) 768-0802

#### \*\*\* SERVICE REPORT \*\*\*

BETHLEHEM, CITY OF 144 SHIMERSVILLE ROAD, RD #5 BETHLEHEM, PA 18015

SERVICE DATE: JANUARY 06, 2022 SERVICE CONTRACT: QUARTERLY (Q1)

**LOCATION: SOUTH METER** 

**METER #:** C8771 AA

PRIMARY: 36

RECORDER: PLC

**MAXIMUM CAPACITY: 10 MGD** 

METER: TELEDYNE ISCO

**MODEL #:** SIGNATURE MODEL #: N/A

SERIAL #: 215D02431

SERIAL #: N/A

\*\*\* WORK PERFORMED \*\*\*

METER CALIBRATION

ERROR: -0.03 INCHES

**TOLERANCE: ±0.125 INCHES** 

**METHOD:** LEVEL MEASUREMENTS AND VELOCITY CHECKS

RECORDER CALIBRATION

**CHECKED AT: 0%, 50%, 100%** 

ERROR: 0%, 0%, 0%

TOLERANCE: ±1.000 %

**TOTALIZER CALIBRATION** 

CHECKED AT: OPERATING VALUE

ERROR: 0

TOLERANCE: ±1.000 %

#### \*\*\* TECHNICIAN COMMENTS \*\*\*

PERFORMED QUARTERLY CALIBRATION VERIFIED TOTALIZER (PASSED) NO ADJUSTMENT NEEDED LEFT EQUIPMENT OPERATING PROPERLY

SERVICE REPRESENTATIVE(S): PATRICK MCNALLY

P.O. BOX 196, EAST EARL, PA 17519 PHONE: (717) 768-0800 FAX: (717) 768-0802

#### \*\*\* SERVICE REPORT \*\*\*

BETHLEHEM, CITY OF 144 SHIMERSVILLE ROAD, RD #5 BETHLEHEM, PA 18015

SERVICE DATE: JANUARY 06, 2022 SERVICE CONTRACT: QUARTERLY (Q1)

LOCATION: 101 METER #: C8771 AB

**PRIMARY: 66** 

**MAXIMUM CAPACITY: 60 MGD** 

METER: TELEDYNE ISCO

RECORDER: PLC MODEL #: NA

MODEL #: SIGNATURE SERIAL #: 215M01452

MODEL #: N/A SERIAL #: N/A

#### \*\*\* WORK PERFORMED \*\*\*

\*\*\* TECHNICIAN COMMENTS \*\*\*

METER CALIBRATION

**ERROR: -**0.15 INCHES

**TOLERANCE:** ±0.125 INCHES

METHOD: LEVEL MEASUREMENTS AND VELOCITY CHECKS

RECORDER CALIBRATION

**ERROR:** 0%, 0%, 0%

TOLERANCE: ±1.000 %

**CHECKED AT: 0%, 50%, 100%** 

**CHECKED AT: OPERATING VALUE** 

TOTALIZER CALIBRATION

ERROR: 0

TOLERANCE: ±1.000 %

PERFORMED QUARTERLY CALIBRATION VERIFIED TOTALIZER (PASSED) TESTED 4-20MA LOOP NO ADJUSTMENT NEEDED LEFT EQUIPMENT OPERATING PROPERLY

SERVICE REPRESENTATIVE(S): BOB HEINE, PATRICK MCNALLY

P.O. BOX 196, EAST EARL, PA 17519 PHONE: (717) 768-0800 FAX: (717) 768-0802

#### \*\*\* SERVICE REPORT \*\*\*

BETHLEHEM, CITY OF 144 SHIMERSVILLE ROAD, RD #5 BETHLEHEM, PA 18015

SERVICE DATE: JANUARY 06, 2022 SERVICE CONTRACT: QUARTERLY (Q1)

LOCATION: 108 **METER #:** C8771 AC

PRIMARY: 66

**MAXIMUM CAPACITY: 60 MGD** 

**METER:** TELEDYNE ISCO

**MODEL #: SIGNATURE** 

SERIAL #: 215E01258

RECORDER: PLC

MODEL #: N/A

SERIAL #: N/A

#### \*\*\* WORK PERFORMED \*\*\*

**METER CALIBRATION** 

ERROR: 0.10 INCHES

**TOLERANCE: ±0.125 INCHES** 

**METHOD:** LEVEL MEASUREMENTS AND VELOCITY CHECKS

**RECORDER CALIBRATION** 

ERROR: 0%, 0%, 0%

TOLERANCE: ±1.000 %

**CHECKED AT:** 0%, 50%, 100%

**TOTALIZER CALIBRATION** 

ERROR: 0

TOLERANCE: ±1.000 %

**CHECKED AT: OPERATING VALUE** 

#### \*\*\* TECHNICIAN COMMENTS \*\*\*

PERFORMED QUARTERLY CALIBRATION VERIFIED TOTALIZER (PASSED) TESTED 4-20MA LOOP NO ADJUSTMENT NEEDED LEFT EQUIPMENT OPERATING PROPERLY

P.O. BOX 196, EAST EARL, PA 17519 PHONE: (717) 768-0800 FAX: (717) 768-0802

#### \*\*\* SERVICE REPORT \*\*\*

BETHLEHEM, CITY OF 144 SHIMERSVILLE ROAD, RD #5 BETHLEHEM, PA 18015

SERVICE DATE: JANUARY 06, 2022 SERVICE CONTRACT: QUARTERLY (Q1)

LOCATION: CSO METER METER #: C8771 AD

PRIMARY: 48

**MAXIMUM CAPACITY: 40 MGD** 

**METER:** TELEDYNE ISCO

MODEL #: 4250 SERIAL #: 215A00068

RECORDER: PLC

MODEL #: N/A

SERIAL #: N/A

#### \*\*\* WORK PERFORMED \*\*\*

**METER CALIBRATION** 

ERROR: -0.17 INCHES

**TOLERANCE: ±0.125 INCHES** 

METHOD: LEVEL MEASUREMENTS AND VELOCITY CHECKS

RECORDER CALIBRATION

ERROR: 0%, 0%, 0%

**TOLERANCE: ±1%** 

**CHECKED AT: 0%, 50%, 100%** TOTALIZER CALIBRATION

ERROR: 0

**TOLERANCE: ±1%** 

**CHECKED AT: OPERATING VALUE** 

#### \*\*\* TECHNICIAN COMMENTS \*\*\*

PERFORMED QUARTERLY CALIBRATION ADJUSTED EQUIPMENT LEFT EQUIPMENT OPERATING PROPERLY

P.O. BOX 196, EAST EARL, PA 17519 PHONE: (717) 768-0800 FAX: (717) 768-0802

#### \*\*\* SERVICE REPORT \*\*\*

BETHLEHEM, CITY OF 144 SHIMERSVILLE ROAD, RD #5 BETHLEHEM, PA 18015

SERVICE DATE: JANUARY 06, 2022 SERVICE CONTRACT: QUARTERLY (Q1)

**LOCATION: FREEMANSBURG 402** 

**METER #:** C8771 AE

PRIMARY: 35

**MAXIMUM CAPACITY: 10 MGD** 

METER: TELEDYNE ISCO MODEL #: SIGNATURE SERIAL #: 215C02251

RECORDER: PLC MODEL #: N/A SERIAL #: N/A

#### \*\*\* WORK PERFORMED \*\*\*

METER CALIBRATION ERROR: -0.10 INCHES TOLERANCE: ±0.125 INCHES

METHOD: LEVEL MEASUREMENTS AND VELOCITY CHECKS

RECORDER CALIBRATION ERROR: 0%, 0%, 0% TOLERANCE: ±1.000 %

**CHECKED AT:** 0%, 50%, 100%

TOTALIZER CALIBRATION ERROR: 0 TOLERANCE: ±1.000 %

**CHECKED AT: OPERATING VALUE** 

#### \*\*\* TECHNICIAN COMMENTS \*\*\*

PERFORMED QUARTERLY CALIBRATION VERIFIED TOTALIZER (PASSED) TESTED 4-20MA LOOP NO ADJUSTMENT NEEDED LEFT EQUIPMENT OPERATING PROPERLY

P.O. BOX 196, EAST EARL, PA 17519 PHONE: (717) 768-0800 FAX: (717) 768-0802

#### \*\*\* SERVICE REPORT \*\*\*

BETHLEHEM, CITY OF 144 SHIMERSVILLE ROAD, RD #5 BETHLEHEM, PA 18015

SERVICE DATE: APRIL 04, 2022 SERVICE CONTRACT: QUARTERLY (Q1)

**LOCATION: SOUTH METER** 

METER #: C8771 AA

PRIMARY: 36

**MAXIMUM CAPACITY: 10 MGD** 

METER: TELEDYNE ISCO MODEL #: SIGNATURE SERIAL #: 215D02431

RECORDER: PLC MODEL #: N/A SERIAL #: N/A

#### \*\*\* WORK PERFORMED \*\*\*

METER CALIBRATION ERROR: 0.0 INCHES TOLERANCE: ±0.125 INCHES

METHOD: LEVEL MEASUREMENTS AND VELOCITY CHECKS

RECORDER CALIBRATION ERROR: 0%, 0%, 0% TOLERANCE: ±1.000 %

CHECKED AT: 0%, 50%, 100%

TOTALIZER CALIBRATION ERROR: 0 TOLERANCE: ±1.000 %

**CHECKED AT: OPERATING VALUE** 

#### \*\*\* TECHNICIAN COMMENTS \*\*\*

PERFORMED QUARTERLY CALIBRATION VERIFIED TOTALIZER (PASSED) NO ADJUSTMENT NEEDED LEFT EQUIPMENT OPERATING PROPERLY

SERVICE REPRESENTATIVE(S): PATRICK MCNALLY, BOB HEINE

P.O. BOX 196, EAST EARL, PA 17519 PHONE: (717) 768-0800 FAX: (717) 768-0802

#### \*\*\* SERVICE REPORT \*\*\*

BETHLEHEM, CITY OF 144 SHIMERSVILLE ROAD, RD #5 BETHLEHEM, PA 18015

SERVICE DATE: APRIL 04, 2022 SERVICE CONTRACT: QUARTERLY (Q1)

LOCATION: 101 METER #: C8771 AB

PRIMARY: 66

**MAXIMUM CAPACITY: 60 MGD** 

METER: TELEDYNE ISCO

RECORDER: PLC

MODEL #: SIGNATURE

MODEL #: N/A

**SERIAL #:** 215M01452

SERIAL #: N/A

#### \*\*\* WORK PERFORMED \*\*\*

METER CALIBRATION

ERROR: 0.25 INCHES

TOLERANCE: ±0.125 INCHES

RECORDER CALIBRATION CHECKED AT: 0%, 50%, 100% ERROR: 0%, 0%, 0%

TOLERANCE: ±1.000 %

TOTALIZER CALIBRATION
CHECKED AT: OPERATING VALUE

ERROR: 0

METHOD: LEVEL MEASUREMENTS AND VELOCITY CHECKS

TOLERANCE: ±1.000 %

#### \*\*\* TECHNICIAN COMMENTS \*\*\*

PERFORMED QUARTERLY CALIBRATION
ADJUSTED EQUIPMENT
LEFT EQUIPMENT OPERATING PROPERLY

P.O. BOX 196, EAST EARL, PA 17519 PHONE: (717) 768-0800 FAX: (717) 768-0802

#### \*\*\* SERVICE REPORT \*\*\*

BETHLEHEM, CITY OF 144 SHIMERSVILLE ROAD, RD #5 BETHLEHEM, PA 18015

SERVICE DATE: APRIL 04, 2022 SERVICE CONTRACT: QUARTERLY (Q1)

**LOCATION: 108 METER #:** C8771 AC

PRIMARY: 66

RECORDER: PLC

**MAXIMUM CAPACITY: 60 MGD** 

METER: TELEDYNE ISCO

MODEL #: SIGNATURE

SERIAL #: 215E01258

MODEL #: N/A

SERIAL #: N/A

#### \*\*\* WORK PERFORMED \*\*\*

METER CALIBRATION

**ERROR:** 0 INCHES

**TOLERANCE: ±0.125 INCHES** 

METHOD: LEVEL MEASUREMENTS AND VELOCITY CHECKS

**RECORDER CALIBRATION** 

ERROR: 0%, 0%, 0%

TOLERANCE: ±1.000 %

CHECKED AT: 0%, 50%, 100%

**TOTALIZER CALIBRATION** 

ERROR: 0

TOLERANCE: ±1.000 %

**CHECKED AT: OPERATING VALUE** 

#### \*\*\* TECHNICIAN COMMENTS \*\*\*

PERFORMED QUARTERLY CALIBRATION NO ADJUSTMENT NEEDED LEFT EQUIPMENT OPERATING PROPERLY

SERVICE REPRESENTATIVE(S): BOB HEINE, PATRICK MCNALLY

P.O. BOX 196, EAST EARL, PA 17519 PHONE: (717) 768-0800 FAX: (717) 768-0802

#### \*\*\* SERVICE REPORT \*\*\*

BETHLEHEM, CITY OF 144 SHIMERSVILLE ROAD, RD #5 BETHLEHEM, PA 18015

SERVICE DATE: APRIL 04, 2022 SERVICE CONTRACT: QUARTERLY (Q1)

LOCATION: CSO METER METER #: C8771 AD

PRIMARY: 48

**MAXIMUM CAPACITY: 40 MGD** 

METER: TELEDYNE ISCO MODEL #: 4250 SERIAL #: 215A00068

RECORDER: PLC MODEL #: N/A SERIAL #: N/A

#### \*\*\* WORK PERFORMED \*\*\*

METER CALIBRATION ERROR: 0 INCHES TOLERANCE: ±0.125 INCHES

METHOD: LEVEL MEASUREMENTS AND VELOCITY CHECKS

RECORDER CALIBRATION ERROR: 0%, 0%, 0% TOLERANCE: ±1%

**CHECKED AT:** 0%, 50%, 100%

TOTALIZER CALIBRATION ERROR: 0 TOLERANCE: ±1%

**CHECKED AT: OPERATING VALUE** 

#### \*\*\* TECHNICIAN COMMENTS \*\*\*

PERFORMED QUARTERLY CALIBRATION NO ADJUSTMENT NEEDED LEFT EQUIPMENT OPERATING PROPERLY

SERVICE REPRESENTATIVE(S): BOB HEINE, PATRICK MCNALLY

P.O. BOX 196, EAST EARL, PA 17519 PHONE: (717) 768-0800 FAX: (717) 768-0802

#### \*\*\* SERVICE REPORT \*\*\*

BETHLEHEM, CITY OF 144 SHIMERSVILLE ROAD, RD #5 BETHLEHEM, PA 18015

SERVICE DATE: APRIL 04, 2022 SERVICE CONTRACT: QUARTERLY (Q1)

**LOCATION: FREEMANSBURG 402** 

**METER #:** C8771 AE

PRIMARY: 35

RECORDER: PLC

**MAXIMUM CAPACITY: 10 MGD** 

**METER:** TELEDYNE ISCO

MODEL #: SIGNATURE MODEL #: N/A

SERIAL #: 215C02251

SERIAL #: N/A

\*\*\* WORK PERFORMED \*\*\*

METER CALIBRATION

**ERROR:** 0.60 INCHES

**TOLERANCE: ±0.125 INCHES** 

METHOD: LEVEL MEASUREMENTS AND VELOCITY CHECKS

ERROR: 0%, 0%, 0%

TOLERANCE: ±1.000 %

**RECORDER CALIBRATION** 

**TOTALIZER CALIBRATION** 

**CHECKED AT:** 0%, 50%, 100%

ERROR: 0

TOLERANCE: ±1.000 %

**CHECKED AT: OPERATING VALUE** 

#### \*\*\* TECHNICIAN COMMENTS \*\*\*

PERFORMED QUARTERLY CALIBRATION ADJUSTED EQUIPMENT LEFT EQUIPMENT OPERATING PROPERLY

P.O. BOX 196, EAST EARL, PA 17519 PHONE: (717) 768-0800 FAX: (717) 768-0802

#### \*\*\* SERVICE REPORT \*\*\*

BETHLEHEM, CITY OF 144 SHIMERSVILLE ROAD, RD #5 BETHLEHEM, PA 18015

SERVICE DATE: JULY 11, 2022 SERVICE CONTRACT: QUARTERLY (Q1)

**LOCATION: SOUTH METER** 

**METER #:** C8771 AA

PRIMARY: 36

**MAXIMUM CAPACITY: 10 MGD** 

METER: TELEDYNE ISCO

RECORDER: PLC

**MODEL #:** SIGNATURE

MODEL #: N/A

SERIAL #: 215D02431

SERIAL #: N/A

#### \*\*\* WORK PERFORMED \*\*\*

METER CALIBRATION

**ERROR:** 0 INCHES

**TOLERANCE: ±0.125 INCHES** 

**METHOD:** LEVEL MEASUREMENTS AND VELOCITY CHECKS

RECORDER CALIBRATION

CHECKED AT: 0%, 50%, 100%

**ERROR:** 0%, 0%, 0%

TOLERANCE: ±1.000 %

TOTALIZER CALIBRATION

CHECKED AT: OPERATING VALUE

ERROR: 0

TOLERANCE: ±1.000 %

#### \*\*\* TECHNICIAN COMMENTS \*\*\*

PERFORMED QUARTERLY CALIBRATION NO ADJUSTMENT NEEDED CHANGED DESICCANT LEFT EQUIPMENT OPERATING PROPERLY

P.O. BOX 196, EAST EARL, PA 17519 PHONE: (717) 768-0800 FAX: (717) 768-0802

#### \*\*\* SERVICE REPORT \*\*\*

BETHLEHEM, CITY OF 144 SHIMERSVILLE ROAD, RD #5 BETHLEHEM, PA 18015

SERVICE DATE: JULY 11, 2022 SERVICE CONTRACT: QUARTERLY (Q1)

LOCATION: 101 METER #: C8771 AB

PRIMARY: 66

**MAXIMUM CAPACITY: 60 MGD** 

METER: TELEDYNE ISCO

RECORDER: PLC MODE

MODEL #: SIGNATURE SERIAL #: 215M01452

MODEL #: N/A SERIAL #: N/A

#### \*\*\* WORK PERFORMED \*\*\*

**METER CALIBRATION** 

**ERROR:** 0 INCHES

**TOLERANCE: ±0.125 INCHES** 

**METHOD:** LEVEL MEASUREMENTS AND VELOCITY CHECKS

**RECORDER CALIBRATION** 

**ERROR:** 0%, 0%, 0%

TOLERANCE: ±1.000 %

**CHECKED AT:** 0%, 50%, 100%

**TOTALIZER CALIBRATION** 

ERROR: 0

TOLERANCE: ±1.000 %

CHECKED AT: OPERATING VALUE

#### \*\*\* TECHNICIAN COMMENTS \*\*\*

PERFORMED QUARTERLY CALIBRATION NO ADJUSTMENT NEEDED LEFT EQUIPMENT OPERATING PROPERLY CHANGED DESICCANT

P.O. BOX 196, EAST EARL, PA 17519 PHONE: (717) 768-0800 FAX: (717) 768-0802

#### \*\*\* SERVICE REPORT \*\*\*

BETHLEHEM, CITY OF 144 SHIMERSVILLE ROAD, RD #5 BETHLEHEM, PA 18015

SERVICE DATE: JULY 11, 2022 SERVICE CONTRACT: QUARTERLY (Q1)

LOCATION: 108 METER #: C8771 AC

PRIMARY: 66

**MAXIMUM CAPACITY: 60 MGD** 

METER: TELEDYNE ISCO MODEL #: SIGNATURE SERIAL #: 215E01258

RECORDER: PLC MODEL #: N/A SERIAL #: N/A

#### \*\*\* WORK PERFORMED \*\*\*

METER CALIBRATION ERROR: 0 INCHES TOLERANCE: ±0.125 INCHES

METHOD: LEVEL MEASUREMENTS AND VELOCITY CHECKS

RECORDER CALIBRATION ERROR: 0%, 0%, 0% TOLERANCE: ±1.000 %

**CHECKED AT:** 0%, 50%, 100%

TOTALIZER CALIBRATION ERROR: 0 TOLERANCE: ±1.000 %

**CHECKED AT: OPERATING VALUE** 

#### \*\*\* TECHNICIAN COMMENTS \*\*\*

PERFORMED QUARTERLY CALIBRATION NO ADJUSTMENT NEEDED CHANGED DESICCANT LEFT EQUIPMENT OPERATING PROPERLY

P.O. BOX 196, EAST EARL, PA 17519 PHONE: (717) 768-0800 FAX: (717) 768-0802

#### \*\*\* SERVICE REPORT \*\*\*

BETHLEHEM, CITY OF 144 SHIMERSVILLE ROAD, RD #5 BETHLEHEM, PA 18015

SERVICE DATE: JULY 11, 2022 SERVICE CONTRACT: QUARTERLY (Q1)

LOCATION: CSO METER METER #: C8771 AD

PRIMARY: 48

**MAXIMUM CAPACITY: 40 MGD** 

METER: TELEDYNE ISCO MODEL #: 4250 SERIAL #: 215A00068

RECORDER: PLC MODEL #: N/A SERIAL #: N/A

#### \*\*\* WORK PERFORMED \*\*\*

METER CALIBRATION ERROR: 0 INCHES TOLERANCE: ±0.125 INCHES

METHOD: LEVEL MEASUREMENTS AND VELOCITY CHECKS

RECORDER CALIBRATION ERROR: 0%, 0%, 0% TOLERANCE: ±1.000 %

**CHECKED AT:** 0%, 50%, 100%

TOTALIZER CALIBRATION ERROR: 0 TOLERANCE: ±1.000 %

**CHECKED AT: OPERATING VALUE** 

#### \*\*\* TECHNICIAN COMMENTS \*\*\*

PERFORMED QUARTERLY CALIBRATION NO ADJUSTMENT NEEDED CHANGED DESICCANT LEFT EQUIPMENT OPERATING PROPERLY

SERVICE REPRESENTATIVE(S): BOB HEINE, PATRICK MCNALLY

P.O. BOX 196, EAST EARL, PA 17519 PHONE: (717) 768-0800 FAX: (717) 768-0802

#### \*\*\* SERVICE REPORT \*\*\*

BETHLEHEM, CITY OF 144 SHIMERSVILLE ROAD, RD #5 BETHLEHEM, PA 18015

SERVICE DATE: JULY 11, 2022 SERVICE CONTRACT: QUARTERLY (Q1)

**LOCATION: FREEMANSBURG 402** 

**METER #:** C8771 AE

PRIMARY: 35

**MAXIMUM CAPACITY: 10 MGD** 

**METER:** TELEDYNE ISCO

MODEL #: SIGNATURE

SERIAL #: 215C02251

RECORDER: PLC

MODEL #: N/A

SERIAL #: N/A

#### \*\*\* WORK PERFORMED \*\*\*

METER CALIBRATION

ERROR: 0.00 INCHES

TOLERANCE: ±0.125 INCHES

METHOD: LEVEL MEASUREMENTS AND VELOCITY CHECKS

**RECORDER CALIBRATION** 

000/

**ERROR:** 0%, 0%, 0%

TOLERANCE: ±1.000 %

**CHECKED AT:** 0%, 50%, 100%

TOTALIZER CALIBRATION

ERROR: 0

TOLERANCE: ±1.000 %

**CHECKED AT: OPERATING VALUE** 

#### \*\*\* TECHNICIAN COMMENTS \*\*\*

PERFORMED QUARTERLY CALIBRATION
FOUND LASER WIRE WAS TAKEN DOWNSTREAM.
PERFORMED CONFINED SPACE ENTRY.
COULD NOT RELEASE WIRE FROM SLUDGE-BALL.
CUT WIRES AS PER DAVE AND LET GO DOWNSTREAM.
RE-WIRED, REINSTALLED AND CALIBRATED LASER
ADJUSTED EQUIPMENT
LEFT EQUIPMENT OPERATING PROPERLY

SERVICE REPRESENTATIVE(S): PATRICK MCNALLY, BOB HEINE

P.O. BOX 196, EAST EARL, PA 17519 PHONE: (717) 768-0800 FAX: (717) 768-0802

#### \*\*\* SERVICE REPORT \*\*\*

BETHLEHEM, CITY OF 144 SHIMERSVILLE ROAD, RD #5 BETHLEHEM, PA 18015

SERVICE DATE: JULY 11, 2022 SERVICE CONTRACT: ANNUAL (A7)

**LOCATION: EFFLUENT METER #: C8771 AG** 

PRIMARY: 36

**MAXIMUM CAPACITY: 70 MGD** 

**METER:** ROSEMOUNT

MODEL #: 8750 WA SERIAL #: 0017411

12ESR1A1FT5B360CAAN RECORDER: PLC

MODEL #: N/A SERIAL #: N/A

\*\*\* WORK PERFORMED \*\*\*

**METER CALIBRATION** 

ERROR: 0 %

TOLERANCE: ±1.000 %

**METHOD:** SIMULATED INPUTS

**RECORDER CALIBRATION CHECKED AT: 0%, 50%, 100%**  ERROR: 0%, 0%, 0%

TOLERANCE: ±1.000 %

**TOTALIZER CALIBRATION** 

**CHECKED AT: 0%, 50%, 100%** 

ERROR: 0%

TOLERANCE: ±1.000 %

#### \*\*\* TECHNICIAN COMMENTS \*\*\*

PERFORMED ANNUAL CALIBRATION NO ADJUSTMENT NEEDED LEFT EQUIPMENT OPERATING PROPERLY

P.O. BOX 196, EAST EARL, PA 17519 PHONE: (717) 768-0800 FAX: (717) 768-0802

#### \*\*\* SERVICE REPORT \*\*\*

BETHLEHEM, CITY OF 144 SHIMERSVILLE ROAD, RD #5 BETHLEHEM, PA 18015

SERVICE DATE: OCTOBER 12, 2022 SERVICE CONTRACT: QUARTERLY (Q1)

**LOCATION: SOUTH METER** 

**METER #:** C8771 AA

PRIMARY: 36

**MAXIMUM CAPACITY: 10 MGD** 

METER: TELEDYNE ISCO

MODEL #: SIGNATURE

SERIAL #: 215D02431

RECORDER: PLC

MODEL #: N/A

SERIAL #: N/A

#### \*\*\* WORK PERFORMED \*\*\*

METER CALIBRATION

**ERROR: 0.07 INCHES** 

**TOLERANCE: ±0.125 INCHES** 

**METHOD: LEVEL MEASUREMENTS AND VELOCITY CHECKS** 

**RECORDER CALIBRATION** 

ERROR: 0%, 0%, 0%

TOLERANCE: ±1.000 %

CHECKED AT: 0%, 50%, 100%

**TOTALIZER CALIBRATION** 

ERROR: 0

TOLERANCE: ±1.000 %

**CHECKED AT: OPERATING VALUE** 

#### \*\*\* TECHNICIAN COMMENTS \*\*\*

PERFORMED QUARTERLY CALIBRATION VERIFIED TOTALIZER (PASSED) NO ADJUSTMENT NEEDED CHANGED DESICCANT LEFT EQUIPMENT OPERATING PROPERLY

P.O. BOX 196, EAST EARL, PA 17519 PHONE: (717) 768-0800 FAX: (717) 768-0802

#### \*\*\* SERVICE REPORT \*\*\*

BETHLEHEM, CITY OF 144 SHIMERSVILLE ROAD, RD #5 BETHLEHEM, PA 18015

SERVICE DATE: OCTOBER 12, 2022 SERVICE CONTRACT: QUARTERLY (Q1)

LOCATION: 101 METER #: C8771 AB

**PRIMARY:** 66

**MAXIMUM CAPACITY: 60 MGD** 

METER: TELEDYNE ISCO

RECORDER: PLC

MODEL #: SIGNATURE

MODEL #: N/A

**SERIAL #:** 215M01452

SERIAL #: N/A

#### \*\*\* WORK PERFORMED \*\*\*

METER CALIBRATION

ERROR: 0 INCHES

TOLERANCE: ±0.125 INCHES

**METHOD:** LEVEL MEASUREMENTS AND VELOCITY CHECKS

**RECORDER CALIBRATION** 

**ERROR:** 0%, 0%, 0%

TOLERANCE: ±1.000 %

**CHECKED AT: 0%, 50%, 100%** 

**TOTALIZER CALIBRATION** 

ERROR: 0

TOLERANCE: ±1.000 %

**CHECKED AT: OPERATING VALUE** 

#### \*\*\* TECHNICIAN COMMENTS \*\*\*

PERFORMED QUARTERLY CALIBRATION
VERIFIED TOTALIZER (PASSED)
CHANGED DESICCANT
NO ADJUSTMENT NEEDED
LEFT EQUIPMENT OPERATING PROPERLY

P.O. BOX 196, EAST EARL, PA 17519 PHONE: (717) 768-0800 FAX: (717) 768-0802

#### \*\*\* SERVICE REPORT \*\*\*

BETHLEHEM, CITY OF 144 SHIMERSVILLE ROAD, RD #5 BETHLEHEM, PA 18015

SERVICE DATE: OCTOBER 12, 2022 SERVICE CONTRACT: QUARTERLY (Q1)

LOCATION: 108 METER #: C8771 AC

PRIMARY: 66

**MAXIMUM CAPACITY: 60 MGD** 

METER: TELEDYNE ISCO

**RECORDER: PLC** 

**MODEL #:** SIGNATURE

MODEL #: N/A

SERIAL #: 215E01258

SERIAL #: N/A

#### \*\*\* WORK PERFORMED \*\*\*

**METER CALIBRATION** 

ERROR: 0.05 INCHES

**TOLERANCE:** ±0.125 INCHES

**METHOD:** LEVEL MEASUREMENTS AND VELOCITY CHECKS

RECORDER CALIBRATION

ERROR: 0%, 0%, 0%

TOLERANCE: ±1.000 %

**CHECKED AT: 0%, 50%, 100%** 

**TOTALIZER CALIBRATION** 

ERROR: 0

TOLERANCE: ±1.000 %

**CHECKED AT: OPERATING VALUE** 

#### \*\*\* TECHNICIAN COMMENTS \*\*\*

PERFORMED QUARTERLY CALIBRATION
VERIFIED TOTALIZER (PASSED)
NO ADJUSTMENT NEEDED
CHANGED DESICCANT
REPLACED KEYPAD
LEFT EQUIPMENT OPERATING PROPERLY

#### \*\*\* SERVICE REPORT \*\*\*

BETHLEHEM, CITY OF 144 SHIMERSVILLE ROAD, RD #5 BETHLEHEM, PA 18015

SERVICE DATE: OCTOBER 12, 2022 SERVICE CONTRACT: QUARTERLY (Q1)

LOCATION: CSO METER METER #: C8771 AD

PRIMARY: 48

**MAXIMUM CAPACITY: 40 MGD** 

METER: TELEDYNE ISCO MODEL #: 4250 SERIAL #: 215A00068

RECORDER: PLC MODEL #: N/A SERIAL #: N/A

#### \*\*\* WORK PERFORMED \*\*\*

METER CALIBRATION ERROR: -0.34 INCHES TOLERANCE: ±0.125 INCHES

**METHOD:** LEVEL MEASUREMENTS AND VELOCITY CHECKS

RECORDER CALIBRATION ERROR: 0%, 0%, 0% TOLERANCE: ±1.000 %

**CHECKED AT:** 0%, 50%, 100%

TOTALIZER CALIBRATION ERROR: 0 TOLERANCE: ±1.000 %

**CHECKED AT:** OPERATING VALUE

#### \*\*\* TECHNICIAN COMMENTS \*\*\*

PERFORMED QUARTERLY CALIBRATION
ADJUSTED EQUIPMENT
VERIFIED TOTALIZER (PASSED)
CHANGED DESICCANT
LEFT EQUIPMENT OPERATING PROPERLY

P.O. BOX 196, EAST EARL, PA 17519 PHONE: (717) 768-0800 FAX: (717) 768-0802

#### \*\*\* SERVICE REPORT \*\*\*

BETHLEHEM, CITY OF 144 SHIMERSVILLE ROAD, RD #5 BETHLEHEM, PA 18015

SERVICE DATE: OCTOBER 12, 2022 SERVICE CONTRACT: QUARTERLY (Q1)

**LOCATION: FREEMANSBURG 402** 

**METER #:** C8771 AE

PRIMARY: 35

RECORDER: PLC

**MAXIMUM CAPACITY: 10 MGD** 

METER: TELEDYNE ISCO

MODEL #: SIGNATURE

SERIAL #: 215C02251

MODEL #: N/A SERIAL #: N/A

#### \*\*\* WORK PERFORMED \*\*\*

METER CALIBRATION ERROR: -0.02 INCHES

**METHOD: LEVEL MEASUREMENTS AND VELOCITY CHECKS** 

TOLERANCE: ±0.125 INCHES

RECORDER CALIBRATION

**CHECKED AT: 0%, 50%, 100%** 

**ERROR**: 0%, 0%, 0%

TOLERANCE: ±1.000 %

TOTAL IZED OAL IDDATION

TOTALIZER CALIBRATION
CHECKED AT: OPERATING VALUE

ERROR: 0

TOLERANCE: ±1.000 %

#### \*\*\* TECHNICIAN COMMENTS \*\*\*

PERFORMED QUARTERLY CALIBRATION VERIFIED TOTALIZER (PASSED) NO ADJUSTMENT NEEDED LEFT EQUIPMENT OPERATING PROPERLY CHANGED DESICCANT

#### \*\*\* SERVICE REPORT \*\*\*

BETHLEHEM, CITY OF 144 SHIMERSVILLE ROAD, RD #5 BETHLEHEM, PA 18015

SERVICE DATE: NOVEMBER 14, 2022 SERVICE CONTRACT: QUARTERLY (Q1)

LOCATION: 101 METER #: C8771 AB

PRIMARY: 66

**MAXIMUM CAPACITY: 60 MGD** 

METER: TELEDYNE ISCO MODEL #: SIGNATURE SERIAL #: 215M01452

RECORDER: PLC MODEL #: N/A SERIAL #: N/A

#### \*\*\* WORK PERFORMED \*\*\*

METER CALIBRATION ERROR: INCHES TOLERANCE: ±0.125 INCHES

**METHOD:** LEVEL MEASUREMENTS AND VELOCITY CHECKS

RECORDER CALIBRATION ERROR: 0%, 0%, 0% TOLERANCE: ±1.000 %

**CHECKED AT:** 0%, 50%, 100%

TOTALIZER CALIBRATION ERROR: 0 TOLERANCE: ±1.000 %

**CHECKED AT: OPERATING VALUE** 

#### \*\*\* TECHNICIAN COMMENTS \*\*\*

REQUESTED SERVICE
LASER METER NOT WORKING
REMOVED AREA VELOCITY FLOOD SENSOR.
INSTALLED NEW FIRMWARE IN LASER SENSOR AND METER.
REBOOTED AND REPROGRAMMED METER.
CLEANED LASER LENS INSIDE AND OUT
CALIBRATED METER
LEFT EQUIPMENT OPERATING PROPERLY

SERVICE REPRESENTATIVE(S): BOB HEINE, PATRICK MCNALLY

# **Appendix C**

NPDES Permit PA0026042-Amendment No. 1 (A-1)



# COMMONWEALTH OF PENNSYLVANIA DEPARTMENT OF ENVIRONMENTAL PROTECTION BUREAU OF WATER SUPPLY AND WASTEWATER MANAGEMENT

# AUTHORIZATION TO DISCHARGE UNDER THE NATIONAL POLLUTANT DISCHARGE ELIMINATION SYSTEM DISCHARGE REQUIREMENTS FOR PUBLICLY OWNED TREATMENT WORKS (POTWs)

NPDES PERMIT NO: <u>PA-0026042</u> Amendment No. 1

In compliance with the provisions of the Clean Water Act, 33 U.S.C. Section 1251 *et seq.* ("the Act") and Pennsylvania's Clean Streams Law, as amended, 35 P.S. Section 691.1 *et seq.*.

City of Bethlehem 10 East Church Street Bethlehem, PA 18018

is authorized to discharge from a facility known as City of Bethlehem Wastewater Treatment Plant located at 144 Shimersville Road, Bethlehem, PA 18015, to the Lehigh River and Saucon Creek in Watershed 2C in accordance with effluent limitations, monitoring requirements and other conditions set forth in Parts A, B and C hereof.

THIS PERMIT SHALL BECOME EFFECTIVE ON	JANUARY 1, 2013
THIS PERMIT SHALL EXPIRE AT MIDNIGHT ON	NOVEMBER 30, 2013

The authority granted by this permit is subject to the following further qualifications:

- 1. If there is a conflict between the application, its supporting documents and/or amendments and the terms and conditions of this permit, the terms and conditions shall apply.
- 2. Failure to comply with the terms, conditions or effluent limitations of this permit is grounds for enforcement action; for permit termination, revocation and reissuance, or modification; or for denial of a permit renewal application. <u>40 CFR</u> 122.41(a)
- 3. A complete application for renewal of this permit, or notice of intent to cease discharging by the expiration date, must be submitted to DEP at least 180 days prior to the above expiration date (unless permission has been granted by DEP for submission at a later date), using the appropriate NPDES permit application form. 40 CFR 122.41(b), 122.21(d)

In the event that a timely and complete application for renewal has been submitted and DEP is unable, through no fault of the permittee, to reissue the permit before the above expiration date, the terms and conditions of this permit, including submission of the Discharge Monitoring Reports (DMRs), will be automatically continued and will remain fully effective and enforceable against the discharger until DEP takes final action on the pending permit application. <u>25</u> <u>Pa. Code 92.9</u>.

4. This NPDES permit does not constitute authorization to construct or make modifications to wastewater treatment facilities necessary to meet the terms and conditions of this permit.

DATE PERMIT ISSUED	NOVEMBER 10, 2008	ISSUED BY /s/
--------------------	-------------------	---------------

DATE PERMIT AMENDMENT ISSUED DECEMBER 12, 2012

Michael J. Brunamonti, P.E. Clean Water Program Manager Northeast Regional Office

I.	For Outfall <u>001</u> ,	Latitude <u>40°37'11"</u> ,	Longitude <u>75°20'12"</u> ,	River Mile Index,	Stream Code <u>03335</u>
	which receives wastewater	from Publicly Owned Treatmer	nt Works (POTWs)		

- a. The permittee is authorized to discharge during the period from <u>December 1, 2008</u> through <u>November 30, 2013</u>.
- b. Based on the anticipated wastewater characteristics and flows described in the permit application and its supporting documents and/or amendments, the following effluent limitations and monitoring requirements apply (see also Additional Requirements, Footnotes and Supplemental Information).

			Monitoring R	equirements				
	Mass Units	(lbs/day) (1)		Concentra	Minimum <sup>(3)</sup>			
Discharge Parameter	Monthly Average	Weekly Average	Minimum	Monthly Average	Weekly Average	Instantaneous Maximum <sup>(2)</sup>	Measurement Frequency	Required Sample Type
Flow							Continuous	Recording Instrumentation
CBOD <sub>5</sub>	4,170	6,672		25	40	50	Daily	24 Hr. Comp.
Total Suspended Solids	5,004	7,506		30	45	60	Daily	24 Hr. Comp.
NH <sub>3</sub> -N (5/1 to 10/31)	834			5.0		10.0	Daily	24 Hr. Comp.
NH <sub>3</sub> -N (11/1 to 4/30)	2,502			15.0		30.0	Daily	24 Hr. Comp.
рН			6.0 to 9.0 S	Standard Units a	t All Times		Daily	Grab
Fecal Coliform (5/1 to 9/30)				200/100 ml		**	Daily	Grab
Fecal Coliform (10/1 to 4/30)				2000/100 ml			Daily	Grab
Total Residual Chlorine				0.50		1.20	1/Shift	Grab

<sup>\*\*</sup>Not greater than 1000/100 ml in more than 10% of the samples tested.

Samples taken in o	compliance with the	e monitorina reau	irements specified	above shall be taken at	the following location(s):

Outfall 001

I.	For Outfall <u>003</u> ,	Latitude <u>40°36'53"</u> ,	Longitude <u>75°20'03"</u> ,	River Mile Index,	Stream Code <u>03345</u>
	which receives wastewater	from Combined sewer overflow	ง discharge to Saucon Creek		

- a. The permittee is authorized to discharge during the period from December 1, 2008 through November 30, 2013.
- b. Based on the anticipated wastewater characteristics and flows described in the permit application and its supporting documents and/or amendments, the following effluent limitations and monitoring requirements apply (see also Additional Requirements, Footnotes and Supplemental Information).

			Effluent L	imitations			Monitoring R	equirements
	Mass Units	(lbs/day) (1)		Concentr	Minimum <sup>(3)</sup>			
Discharge Parameter	Monthly Average	Weekly Average	Minimum	Monthly Average	Weekly Average	Instantaneous Maximum <sup>(2)</sup>	Measurement Frequency	Required Sample Type
Flow							Continuous	Recording Instrumentation
CBOD <sub>5</sub>				Monitor ar	nd Report		Daily*	Grab
Total Suspended Solids				Monitor and Report			Daily*	Grab
Fecal Coliform				Monitor ar	nd Report		Daily	Grab
рН			Monitor a	and Report		Monitor/Report	Daily	Grab
				only as a result of stormwater entering during wet weather periods.				

Samples taken in compliance with the monitoring requirements specified above shall be taken at the following location(s):

Outfall 003 – 36" South Interceptor overflow to Saucon Creek.

l.	For Outfall <u>004</u> ,	Latitude <u>40°37'05"</u> ,	Longitude <u>75°20'04"</u> ,	River Mile Index,	Stream Code <u>03345</u>
	which receives wastewater	from Combined sewer overflow	v discharge to Saucon Creek		

- a. The permittee is authorized to discharge during the period from <u>December 1, 2008</u> through <u>Date of activation of CSO 012</u>.
- b. Based on the anticipated wastewater characteristics and flows described in the permit application and its supporting documents and/or amendments, the following effluent limitations and monitoring requirements apply (see also Additional Requirements, Footnotes and Supplemental Information).

	Effluent Limitations						Monitoring Requirements	
	Mass Units	(lbs/day) <sup>(1)</sup>	Concentrations (mg/L)				Minimum <sup>(3)</sup>	
Discharge Parameter	Monthly Average	Weekly Average	Minimum	Monthly Average	Weekly Average	Instantaneous Maximum <sup>(2)</sup>	Measurement Frequency	Required Sample Type
Flow							Continuous	Recording Instrumentation
CBOD <sub>5</sub>				Monitor and Report			Daily*	Grab
Total Suspended Solids			Monitor and Report			Daily*	Grab	
Fecal Coliform				Monitor ar	nd Report		Daily	Grab
рН			Monitor a	and Report		Monitor/Report	Daily	Grab
		Note: Discharge is authorized only as a result of stormwater entering the sewer system during wet weather periods.						

Samples taken in compliance with the monitoring requirements specified above shall be taken at the following location(s):

Outfall 004 – 48" North Interceptor overflow to Saucon Creek.

l.	For Outfall <u>006</u> ,	Latitude <u>40°37'06"</u> ,	Longitude <u>75°20'02"</u> ,	River Mile Index,	Stream Code 03345
	which receives wastewater	from Treatment plant emergen	ncy outfall		

- a. The permittee is authorized to discharge during the period from <u>December 1, 2008</u> through <u>November 30, 2013</u>.
- b. Based on the anticipated wastewater characteristics and flows described in the permit application and its supporting documents and/or amendments, the following effluent limitations and monitoring requirements apply (see also Additional Requirements, Footnotes and Supplemental Information).

		Effluent Limitations						Monitoring Requirements	
	Mass Units (lbs/day) (1)		Concentrations (mg/L)				Minimum <sup>(3)</sup>		
Discharge Parameter	Monthly Average	Weekly Average	Minimum	Monthly Average	Weekly Average	Instantaneous Maximum <sup>(2)</sup>	Measurement Frequency	Required Sample Type	
Flow							Continuous	Recording Instrumentation	
CBOD <sub>5</sub>				25	40	50	Daily*	Grab	
Total Suspended Solids				30	45	60	Daily*	Grab	
NH <sub>3</sub> -N (5/1 to 10/31)				5.0		10.0	Daily*	Grab	
NH <sub>3</sub> -N (11/1 to 4/30)				15.0		30.0	Daily*	Grab	
Fecal Coliform (5/1 to 9/30)				200/100 ml		**	Daily	Grab	
Fecal Coliform (10/1 to 4/30)				2000/100 ml			Daily	Grab	
PH			6.0 to 9.0 S	Standard Units a	t All Times		Daily	Grab	
Total Residual Chlorine				0.50		1.20	Daily	Grab	
****		0/ 6/1	<u> </u>						

<sup>\*\*</sup>Not greater than 1000/100 ml in more than 10% of the samples tested.

Samples taken in compliance with the monitoring requirements specified above shall be taken at the following location(s):

Outfall 006 – Plant Effluent Emergency discharge to Saucon Creek.

	007	40°37'14"	75°20'02"		
	800	40°37'22"	75°20'02"		
	009	40°37'30"	75°20'02"		
	010	40°36'38"	75°20'02"		
I.	For Outfall 011 ,Latitude	40°36'46" ,	Longitude <u>75°20'02"</u> ,	River Mile Index,	Stream Code <u>03345</u>

which receives wastewater from Stormwater outfall

- a. The permittee is authorized to discharge during the period from December 1, 2008 through November 30, 2013.
- b. Based on the anticipated wastewater characteristics and flows described in the permit application and its supporting documents and/or amendments, the following effluent limitations and monitoring requirements apply (see also Additional Requirements, Footnotes and Supplemental Information).

		Effluent Limitations					Monitoring Requirements	
	Mass Units	(lbs/day) (1)	Concentrations (mg/L)				Minimum <sup>(3)</sup>	
Discharge Parameter	Monthly Average	Weekly Average	Minimum	Monthly Average	Weekly Average	Instantaneous Maximum <sup>(2)</sup>	Measurement Frequency	Required Sample Type
CBOD <sub>5</sub>					Report		1/Year	Grab
Chemical Oxygen Demand					Report		1/Year	Grab
Oil and Grease					Report		1/Year	Grab
PH					Report		1/Year	Grab
Total Suspended Solids					Report		1/Year	Grab
Total Kjeldahl Nitrogen					Report		1/Year	Grab
Total Phosphorus					Report		1/Year	Grab
Iron Dissolved					Report		1/Year	Grab

Permittee has the option to perform an annual inspection of facilities in lieu of annual monitoring.

Samples taken in compliance with the monitoring requirements specified above shall be taken at the following location(s): 007, 008, 009, 010 & 011

I.	For Outfall <u>012</u> ,	Latitude <u>40°37'10"</u> ,	Longitude <u>75°20'58"</u> ,	River Mile Index	_, Stream Code <u>03335</u>
	which receives wastewater	from Combined sewer overflo	w discharge to Lehigh River		

- a. The permittee is authorized to discharge during the period from <u>Date of activation of CSO 012</u> through <u>November 30, 2013</u>.
- b. Based on the anticipated wastewater characteristics and flows described in the permit application and its supporting documents and/or amendments, the following effluent limitations and monitoring requirements apply (see also Additional Requirements, Footnotes and Supplemental Information).

		Effluent Limitations						Monitoring Requirements	
	Mass Units (lbs/day) (1)			Concentrations (mg/L)					
Discharge Parameter	Monthly Average	Weekly Average	Minimum	Monthly Average	Weekly Average	Instantaneous Maximum <sup>(2)</sup>	Measurement Frequency	Required Sample Type	
Flow							Continuous	Recording Instrumentation	
CBOD <sub>5</sub>				Monitor ar	nd Report		Daily*	Grab	
Total Suspended Solids			Monitor and Report			Daily*	Grab		
Fecal Coliform	1			Monitor ar	nd Report		Daily	Grab	
рН	1		Monitor a	and Report		Monitor/Report	Daily	Grab	
			I only as a result of stormwater entering during wet weather periods.						
	1								

Samples taken in compliance with the monitoring requirements specified above shall be taken at the following location(s):

Outfall 012 - Dual 36" North Interceptor overflow to Lehigh River.

#### SEWER SYSTEM WITH COMBINED SEWER OVERFLOWS

#### **Sewer System with Combined Sewer Overflows**

Point sources (listed below) serve as combined sewer reliefs necessitated by storm water entering the sewer system and exceeding the hydraulic capacity of the sewers and/or the treatment plant, and are permitted to discharge only for such reason. There are at this time no specific effluent limitations on these discharges. Each discharge shall be monitored for cause, frequency, duration and quantity of flow. This data to be reported monthly as an attachment to the Discharge Monitoring Report (DMR) form. This permit may be reopened to incorporate the requirements of the statewide combined sewer overflow permitting strategy by the Commonwealth of Pennsylvania and approved by EPA Region III in accordance with the National Combined Sewer Overflow Control Strategy.

POINT SOURCE	<u>LATITUDE</u>	<u>LONGITUDE</u>	<u>RECEIVING STREAM</u>
Outfall 003	40° 36' 53"	75° 20' 03''	Saucon Creek
Outfall 004	40° 37' 05"	75° 20' 04"	Saucon Creek
Outfall 012	40° 37' 10"	75° 20' 58"	Lehigh River

The discharge from CSO Outfall 004 is authorized until such time that its relocation to Outfall 012 is complete.

#### PART A - EFFLUENT LIMITATIONS, MONITORING, RECORDKEEPING AND REPORTING REQUIREMENTS (Con't)

- C. Additional Requirements for Outfall 001
  - 1. All discharges of floating materials, oil, grease, scum, foam, sheen and substances which produce color, tastes, odors, turbidity or settle to form deposits shall be controlled to levels which will not be inimical or harmful to the water uses to be protected or to human, animal, plant or aquatic life. <u>25 Pa. Code 92.51(6)</u>
  - 2. Except as otherwise specified in this permit, the 30-day average percent removal for carbonaceous biochemical oxygen demand and total suspended solids shall not be less than 85 percent. 40 CFR 133.102
  - 3. Effective disinfection to control disease producing organisms from the period of May 1 to September 30 shall be the production of an effluent which will contain a concentration not greater than 200/100 ml of fecal coliform colonies as a geometric mean, nor greater than 1,000/100 ml of these colonies in more than 10 percent of the samples tested. 25 Pa Code 92.2c (b)(2)

#### Footnotes

- When sampling to determine compliance with mass effluent limitations, the discharge flow at the time of sampling must be measured and recorded.
- The Instantaneous Maximum Discharge Limitations are for compliance use by DEP only. Do not report instantaneous maximums on DMRs or supplemental DMRs unless specifically required on those forms to do so.
- (3) This is the minimum number of sampling events required. Permittees are encouraged, and it may be advantageous in demonstrating compliance, to perform more than the minimum number of sampling events.

#### Supplemental Information

If the permit requires reporting of average weekly limitations please follow the following guideline. If the "maximum average concentration" and the "maximum average mass loading" does not occur within the same week, both the highest weekly average concentration and the highest weekly average mass load should be reported, regardless of whether they both occur during the same calendar week.

#### II. DEFINITIONS

At Outfall (XXX) means a sampling location in outfall line XXX below the last point at which wastes are added to outfall line (XXX), or where otherwise specified.

Average refers to the use of an arithmetic mean, unless otherwise specified in this permit. 40 CFR 122.41(I) (4) (iii)

Best Management Practices (BMPs) means schedules of activities, prohibitions of practices, maintenance procedures and other management practices to prevent or reduce the pollution to surface waters of the Commonwealth. BMPs also include treatment requirements, operating procedures and practices to control plant site runoff, spillage or leaks, sludge or waste disposal, or drainage from raw material storage. 40 CFR 122.2

Bypass means the intentional diversion of waste streams from any portion of a treatment facility. 40 CFR 122.41(m) (1) (i)

Clean Water Act means the Federal Water Pollution Control Act, as amended. (33 U.S.C.A. §§1251 to 1387).

Composite Sample (for all except GC/MS volatile organic analysis) means a combination of individual samples (at least eight for a 24-hour period or four for an 8-hour period) of at least 100 milliliters (mL) each obtained at spaced time intervals during the compositing period. The composite must be flow-proportional; either the volume of each individual sample is proportional to discharge flow rates, or the sampling interval is proportional to the flow rates over the time period used to produce the composite. EPA Form 2C

Composite Sample (for GC/MS volatile organic analysis) consists of at least four aliquots or grab samples collected during the sampling event (not necessarily flow proportioned). The samples must be combined in the laboratory immediately before analysis and then one analysis is performed. <u>EPA Form 2C</u>

Daily Average Temperature means the average of all temperature measurements made, or the mean value plot of the record of a continuous automated temperature recording instrument, either during a calendar day or during the operating day if flows are of a shorter duration.

Daily Discharge means the discharge of a pollutant measured during a calendar day or any 24-hour period that reasonably represents the calendar day for purposes of sampling. For pollutants with limitations expressed in units of mass, the "daily discharge" is calculated as the total mass of the pollutant discharged over the day. For pollutants with limitations expressed in other units of measurement, the "daily discharge" is calculated as the average measurement of the pollutant over the day. 25 Pa. Code 92.1 and 40 CFR 122.2

Daily Maximum Discharge Limitation means the highest allowable "daily discharge."

Discharge Monitoring Report (DMR) means the DEP or EPA supplied form(s) for the reporting of self-monitoring results by the permittee. 40 CFR 122.2

Estimated Flow means any method of liquid volume measurement based on a technical evaluation of the sources contributing to the discharge including, but not limited to, pump capabilities, water meters and batch discharge volumes.

Geometric Mean means the average of a set of n sample results given by the nth root of their product.

*Grab Sample* means an individual sample of at least 100 mL collected at a randomly selected time over a period not to exceed 15 minutes. EPA Form 2C

Hazardous Substance means any substance designated under 40 CFR Part 116 pursuant to Section 311 of the Clean Water Act. 40 CFR 122.2

Immersion Stabilization (i-s) means a calibrated device is immersed in the wastewater until the reading is stabilized.

## 3800-PM-WSWM0012 Rev. 7/2007 Permit

*Indirect Discharger* means a person who discharges sewage, industrial waste or other pollutants into a treatment works. 25 Pa. Code 92.1

*Industrial User* means a non-domestic discharger introducing pollutants to a Publicly Owned Treatment Works (POTW). 25 Pa. Code 92.1

Maximum Any Time or Instantaneous Maximum means the level not to be exceeded at any time in any grab sample. 25 Pa. Code 92.1

*Measured Flow* means any method of liquid volume measurement, the accuracy of which has been previously demonstrated in engineering practice, or for which a relationship to absolute volume has been obtained.

Monthly Average Discharge Limitation means the highest allowable average of "daily discharges" over a calendar month, calculated as the sum of all "daily discharges" measured during a calendar month divided by the number of "daily discharges" measured during that month.

*Municipality* means a city, town, borough, country, parish, district, association or other public body created by or pursuant to State law and having jurisdiction over disposal of sewage, industrial wastes, or other wastes, or an Indian tribe or an authorized Indian tribal organization, or a designated and approved management agency under §1288 of the Clean Water Act.

Publicly Owned Treatment Works (POTW) means a treatment works as defined by §212. of the Clean Water Act, owned by a municipality. The definition includes any devices and systems used in the storage, treatment, recycling and reclamation of municipal sewage or industrial wastes of a liquid nature. It also includes sewers, pipes or other conveyances if they convey wastewater to a POTW providing treatment. 25 Pa Code 92.1 and 40 CFR 122.2

Severe Property Damage means substantial physical damage to property, damage to the treatment facilities that causes them to become inoperable, or substantial and permanent loss of natural resources that can reasonably be expected to occur in the absence of a bypass. Severe property damage does not mean economic loss caused by delays in production. 40 CFR 122.41(m) (ii)

Stormwater means the runoff from precipitation, snow melt runoff, and surface runoff and drainage. 40 CFR 122.26(b) (13)

Stormwater Associated With Industrial Activity means the discharge from any conveyance which is used for collecting and conveying stormwater and which is directly related to manufacturing, processing or raw materials storage areas as defined at 40 CFR §122.26(b)(14).

Toxic Pollutant means those pollutants, or combinations of pollutants, including disease-causing agents, which after discharge and upon exposure, ingestion, inhalation or assimilation into any organism, either directly from the environment or indirectly by ingestion through food chains may, on the basis of information available to DEP cause death, disease, behavioral abnormalities, cancer, genetic mutations, physiological malfunctions, including malfunctions in reproduction, or physical deformations in these organisms or their offspring. 25 Pa. Code 92.1

Weekly Average Discharge Limitation means the highest allowable average of "daily discharges" over a calendar week, calculated as the sum of all "daily discharges" measured during a calendar week divided by the number of "daily discharges" measured during that week.

#### III. SELF-MONITORING, REPORTING AND RECORDKEEPING

#### A. Representative Sampling 40 CFR 122.41(j) (1)

1. Samples and measurements taken for the purpose of monitoring shall be representative of the monitored activity.

#### 2. Records Retention 40 CFR 122.41(j) (2)

Except for records of monitoring information required by this permit related to the permittee's sludge use and disposal activities which shall be retained for a period of at least 5 years, all records of monitoring activities and results (including all original strip chart recordings for continuous monitoring instrumentation and calibration and maintenance records), copies of all reports required by this permit, and records of all data used to complete the application for this permit shall be retained by the permittee for 3 years from the date of the sample measurement, report or application. The 3-year period shall be extended as requested by DEP or the EPA Regional Administrator.

#### 3. Recording of Results 40 CFR 122.41(j) (3)

For each measurement or sample taken pursuant to the requirements of this permit, the permittee shall record the following information:

- a. The exact place, date and time of sampling or measurements.
- b. The person(s) who performed the sampling or measurements.
- c. The date(s) the analyses were performed.
- d. The person(s) who performed the analyses.
- e. The analytical techniques or methods used; and the associated detection level.
- f. The results of such analyses.

#### 4. Test Procedures 40 CFR 122.41(j) (4)

Facilities that test or analyze environmental samples used to demonstrate compliance with this permit shall be in compliance with laboratory accreditation requirements of Act 90 of 2002 (27 Pa. C.S. §§4101-4113), relating to environmental laboratory accreditation. Unless otherwise specified in this permit, the test procedures for the analysis of pollutants shall be those approved under 40 CFR Part 136 (or in the case of sludge use or disposal, approved under 40 CFR Part 136, unless otherwise specified in 40 CFR Part 503 or Subpart J of 25 Pa. Code Chapter 271), or alternate test procedures approved pursuant to those parts, unless other test procedures have been specified in this permit.

#### 5. Quality/Assurance/Control

In an effort to assure accurate self-monitoring analyses results:

- a. The permittee, or its designated laboratory, shall participate in the periodic scheduled quality assurance inspections conducted by DEP and EPA. 40 CFR 122.41(e), 122.41(i) (3)
- b. The permittee, or its designated laboratory, shall develop and implement a program to assure the quality and accurateness of the analyses performed to satisfy the requirements of this permit, in accordance with 40 CFR Part 136. 40 CFR 122.4(j) (4)

#### B. Reporting of Monitoring Results

- 1. The permittee shall effectively monitor the operation and efficiency of all wastewater treatment and control facilities, and the quantity and quality of the discharge(s) as specified in this permit. 40 CFR 122.41(e)
- 2. Unless instructed otherwise in PART C of this permit, a properly completed DMR must be received by the following address es within 28 days after the end of each monthly report period 40 CFR 122.41(I)(4)(i):

Department of Environmental Protection Clean Water Program Northeast Regional Office 2 Public Square Wilkes-Barre, PA 18701-1915 NPDES Enforcement Branch (3WP42) Office of Permits & Enforcement Water Protection Division US EPA – Region III 1650 Arch Street Philadelphia, PA 19103-2029

- 3. The completed DMR Form shall be signed and certified either by the following applicable person, as defined in 25 Pa. Code § 92.23 and 40 CFR 122.22(a), or by that person's duly authorized representative, as defined in 40 CFR §122.22(b):
  - For a corporation by a principal executive officer of at least the level of vice president, or an authorized representative, if the representative is responsible for the overall operation of the facility from which the discharge described in the NPDES form originates.
  - For a partnership or sole proprietorship by a general partner or the proprietor, respectively.
  - For a municipality, state, federal or other public agency by a principal executive officer or ranking elected official.

If signed by a person other than the above, written notification of delegation of DMR signatory authority must be submitted to DEP in advance of or along with the relevant DMR form.

4. If the permittee monitors any pollutant, using analytical methods described in PART A III.A.4. herein, more frequently than the permit requires, the results of this monitoring shall be incorporated, as appropriate, into the calculations used to report self-monitoring data on the DMR.

#### C. Reporting Requirements

- 1. Planned Changes The permittee shall give notice to DEP as soon as possible of any planned physical alterations or additions to the permitted facility. Notice is required when:
  - a. The alteration or addition to a permitted facility may meet one of the criteria for determining whether a facility is a new source in 40 CFR §122.29(b).
  - b. The alteration or addition could significantly change the nature or increase the quantity of pollutants discharged. This notification applies to pollutants which are subject neither to effluent limitations in this permit, nor to notification requirements under 40 CFR §122.42(a) (1).
  - c. The alteration or addition results in a significant change in the permittee's sludge use or disposal practices, and such alteration, addition, or change may justify the application of permit conditions that are different from or absent in the existing permit, including notification of additional use or disposal sites not reported during the permit application process or not reported pursuant to an approved land application plan.

#### 2. Anticipated Noncompliance

The permittee shall give advance notice to DEP of any planned changes in the permitted facility or activity that may result in noncompliance with permit requirements. 40 CFR 122.41(d)(i)

- 3. Unanticipated Noncompliance or Potential Pollution Reporting
  - a. Immediate Reporting The permittee shall report incidents causing or threatening pollution in accordance with the requirements of 25 Pa. Code Section 91.33. These requirements include, but are not limited to, the following obligations. The permittee shall immediately notify the Department and, if reasonably possible to do so, to notify known downstream users of the waters of any accident or other activity or incident which would endanger downstream users of the waters of the Commonwealth or would otherwise result in pollution or create a danger of pollution of the waters of the Commonwealth. Such notice shall include the location and nature of the danger. The permittee shall immediately take or cause to be taken steps necessary to prevent injury to property and downstream users of the waters from pollution or a danger of pollution and, in addition, within 15 days from the incident, shall remove the residual substances contained thereon or therein from the ground and from the affected waters of this Commonwealth to the extent required by applicable law.
  - b. The permittee shall report any noncompliance which may endanger health or the environment in accordance with the requirements of 40 CFR 122.41(I) (6). These requirements include, but are not limited to, the following obligations:

- (i) 24 Hour Reporting The permittee shall orally report any noncompliance with this permit which may endanger health or the environment within 24 hours from the time the permittee becomes aware of the circumstances. The following shall be included as information which must be reported within 24 hours under this paragraph:
  - (1) Any unanticipated bypass which exceeds any effluent limitation in the permit;
  - (2) Any upset which exceeds any effluent limitation in the permit; and
  - (3) Violation of the maximum daily discharge limitation for any of the pollutants listed in the permit as being subject to the 24-hour reporting requirement. Note see 40 CFR 122.44(g)
- (ii) Written Report A written submission shall also be provided within 5 days of the time the permittee becomes aware of any noncompliance which may endanger health or the environment. The written submission shall contain a description of the noncompliance and its cause; the period of noncompliance, including exact dates and times, and if the noncompliance has not been corrected, the anticipated time it is expected to continue; and steps taken or planned to reduce, eliminate, and prevent reoccurrence of the noncompliance.
- (iii) Waiver of Written Report DEP may waive the written report on a case-by-case basis if the associated oral report has been received within 24 hours from the time the permittee becomes aware of the circumstances which may endanger health or the environment. Unless such a waiver is expressly granted by the Department, the permittee shall submit a written report in accordance with this paragraph. 40 CFR 122.41(I)(6)(iii).

#### 4. Other Noncompliance

The permittee shall report all instances of noncompliance not reported under paragraph C.3 of this section or specific requirements of compliance schedules, at the time DMRs are submitted. The reports shall contain the information listed in paragraph C.3.b. (ii) of this section. 40 CFR 122.41(I)(7)

#### **PART B**

#### I. MANAGEMENT REQUIREMENTS

- A. Compliance Schedules 25 Pa. Code 92.55 and 40 CFR 122.47(a)
  - 1. The permittee shall achieve compliance with the terms and conditions of this permit within the time frames specified in this permit.
  - 2. The permittee shall submit reports of compliance or noncompliance, or progress reports as applicable, for any interim and final requirements contained in this permit. Such reports shall be submitted no later than 14 days following the applicable schedule date or compliance deadline. 40 CFR 122.47(a) (4)
- B. Permit Modification, Termination, or Revocation and Reissuance
  - 1. This permit may be modified, terminated, or revoked and reissued during its term in accordance with Title 25 Pa. Code 92.51(2) and 40 CFR 122.41(f)
  - 2. The filing of a request by the permittee for a permit modification, revocation and reissuance, or termination, or a notification of planned changes or anticipated noncompliance, does not stay any permit condition. <u>40</u> <u>CFR 122.41(f)</u>
  - 3. In the absence of DEP action to modify or revoke and reissue this permit, the permittee shall comply with effluent standards or prohibitions established under Section 307(a) of the Clean Water Act for toxic pollutants within the time specified in the regulations that establish those standards or prohibitions. 40 CFR 122.41(a) (1)

#### C. Duty to Provide Information

- 1. The permittee shall furnish to DEP, within a reasonable time, any information which DEP may request to determine whether cause exists for modifying, revoking and reissuing, or terminating this permit, or to determine compliance with this permit. 40 CFR 122.41(h)
- 2. The permittee shall furnish to DEP, upon request, copies of records required to be kept by this permit. <u>25</u> Pa. Code 92.51(3)(ii) and 40 CFR 122.41(h)
- 3. Other Information Where the permittee becomes aware that it failed to submit any relevant facts in a permit application, or submitted incorrect information in a permit application or in any report to DEP, it shall promptly submit the correct and complete facts or information. 40 CFR 122.41(I) (8)
- 4. The permittee shall provide the following information in the annual Municipal Wasteload Management Report, required under the provisions of Title 25 Pa. Code Chapter 94 unless a more stringent time period is required by law, regulation or permit condition in which case the more stringent time period will apply.
  - a. A new introduction of pollutants into the POTW from an indirect discharger which would be subject to Sections 301 and 306 of the Clean Water Act if it were directly discharging pollutants. 40 CFR 122.41(b) (1)
  - b. A substantial change in the volume or character of pollutants being introduced into the POTW by an indirect discharger introducing pollutants into the POTW at the time of issuance of this permit. 40 CFR 122.42(b) (2)
  - c. Information on the quality and quantity of the effluent introduced into the POTW by an industrial user or an indirect discharger and the anticipated impact of the change in the quality and quantity of effluent to be discharged from the POTW. 40 CFR 122.42(b)(3)

- d. The identity of the industrial users served by the POTW which are subject to pretreatment standards adopted under Section 307(b) of the Clean Water Act; the POTW shall also specify the total volume of discharge and estimate concentration of each pollutant discharged into the POTW by the industrial user. 25 Pa. Code 92.53(c)
- e. The POTW shall require all industrial users subject to pretreatment standards adopted under Section 307(b) of the Clean Water Act to comply with the reporting requirements of Sections 204(b), 307, and 308 of the Clean Water Act and regulations thereunder. 25 Pa. Code 92.53(c)

#### D. Proper Operation and Maintenance

- 1. The permittee shall employ operator's certified in compliance the Water and Wastewater Systems Operators Certification Act (63 P.S. §§1001-1015.1).
- 2. The permittee shall at all times properly operate and maintain all facilities and systems of treatment and control (and related appurtenances) which are installed or used by the permittee to achieve compliance with the terms and conditions of this permit. Proper operation and maintenance includes, but is not limited to, adequate laboratory controls including appropriate quality assurance procedures. This provision also includes the operation of backup or auxiliary facilities or similar systems that are installed by the permittee, only when necessary to achieve compliance with the terms and conditions of this permit. 40 CFR 122.41 (e)

#### E. Duty to Mitigate

The permittee shall take all reasonable steps to minimize or prevent any discharge, sludge use or disposal in violation of this permit that has a reasonable likelihood of adversely affecting human health or the environment. 40 CFR 122.41(d)

#### F. Bypassing

- 1. Bypassing Not Exceeding Permit Limitations The permittee may allow a bypass to occur which does not cause effluent limitations to be exceeded, but only if it also is for essential maintenance to assure efficient operation. These bypasses are not subject to the reporting and notification requirements of Part A.III.C.4. (Other Noncompliance). 40 CFR 122.41(m) (2)
- 2. Other Bypassing In all other situations, bypassing is prohibited and DEP may take enforcement action against the permittee for bypass unless:
  - a. A bypass is unavoidable to prevent loss of life, personal injury or "severe property damage." 40 CFR 122.41(m) (4) (i) (A)
  - b. There are no feasible alternatives to the bypass, such as the use of auxiliary treatment facilities, retention of untreated wastes, or maintenance during normal periods of equipment downtime. This condition is not satisfied if adequate backup equipment should have been installed in the exercise of reasonable engineering judgment to prevent a bypass which occurred during normal periods of equipment downtime or preventive maintenance. 40 CFR 122.41(m) (4) (i) (B)
  - c. The permittee submitted the necessary notice required in F.4.a. and b. below. 40 CFR 122.41(m) (4) (i) (C)
- 3. DEP may approve an anticipated bypass, after considering its adverse effects, if DEP determines that it will meet the conditions listed in F.2. above. 40 CFR 122.41(m) (4) (i) (C)

#### 4. Notice

- a. Anticipated Bypass If the permittee knows in advance of the need for a bypass, it shall submit prior notice, if possible, at least 10 days before the bypass.
- b. Unanticipated Bypass The permittee shall submit notice of an unanticipated bypass causing or threatening pollution as required in PART A III.C.3 (Unanticipated Noncompliance or Potential Pollution Reporting and 24 Hour Reporting) and other unanticipated bypass as required in C.4. (Other Noncompliance).

#### II. PENALTIES AND LIABILITY

#### A. Violations of Permit Conditions

Any person violating Sections 301, 302, 306, 307, 308, 318 or 405 of the Clean Water Act or any permit condition or limitation implementing such sections in a permit issued under Section 402 of the Act is subject to civil, administrative and/or criminal penalties as set forth in 40 CFR §122.4l(a)(2).

Any person or municipality, who violates any provision of this permit; any rule, regulation or order of DEP; or any condition or limitation of any permit issued pursuant to the Clean Streams Law, is subject to criminal and/or civil penalties as set forth in Sections 602, 603 and 605 of the Clean Streams Law.

#### B. Falsifying Information

The Clean Water Act provides that any person who does any of the following:

- Falsifies, tampers with, or knowingly renders inaccurate any monitoring device or method required to be maintained under this permit, or
- Knowingly makes any false statement, representation, or certification in any record or other document submitted or required to be maintained under this permit (including monitoring reports or reports of compliance or noncompliance), shall, upon conviction, be punished by a fine and/or imprisonment as set forth in 18 Pa.C.S.A § 4904 and 40 CFR §122.41(j)(5) and (k)(2).

#### C. Liability

Nothing in this permit shall be construed to relieve the permittee from civil or criminal penalties for noncompliance pursuant to Section 309 of the Clean Water Act or Sections 602, 603 or 605 of the Clean Streams Law.

Nothing in this permit shall be construed to preclude the institution of any legal action or to relieve the permittee from any responsibilities, liabilities or penalties to which the permittee is or may be subject to under the Clean Water Act and the Clean Streams Law.

#### D. Need to Halt or Reduce Activity Not a Defense

It shall not be a defense for the permittee in an enforcement action that it would have been necessary to halt or reduce the permitted activity in order to maintain compliance with the conditions of this permit. <u>40 CFR</u> 122.41(c)

#### III. OTHER RESPONSIBILITIES

#### A. Right of Entry

Pursuant to Sections 5(b) and 305 of Pennsylvania's Clean Streams Law, and Title 25 Pa. Code Chapter 92 and 40 CFR §122.41(i), the permittee shall allow authorized representatives of DEP and EPA, upon the presentation of credentials and other documents as may be required by law:

- To enter upon the permittee's premises where a regulated facility or activity is located or conducted, or where records must be kept under the conditions of this permit; <u>25 Pa. Code 92.51(3)(i) and 40 CFR</u> <u>122.41(i) (1)</u>
- 2. To have access to and copy, at reasonable times, any records that must be kept under the conditions of this permit; 25 Pa. Code 92.51(3)(ii) and 40 CFR 122.41(i) (2)
- 3. To inspect at reasonable times any facilities, equipment (including monitoring and control equipment), practices or operations regulated or required under this permit; and 40 CFR 122.41(i)(3)

4. To sample or monitor at reasonable times, for the purposes of assuring permit compliance or as otherwise authorized by the Clean Water Act or the Clean Streams Law, any substances or parameters at any location. 40 CFR 122.41(i) (4)

#### B. Transfer of Permits

- 1. Transfers by modification. Except as provided in paragraph 2 of this section, a permit may be transferred by the permittee to a new owner or operator only if this permit has been modified or revoked and reissued, or a minor modification made to identify the new permittee and incorporate such other requirements as may be necessary under the Clean Water Act. 40 CFR 122.61(a)
- 2. Automatic transfers. As an alternative to transfers under paragraph 1 of this section, any NPDES permit may be automatically transferred to a new permittee if:
  - a. The current permittee notifies DEP at least 30 days in advance of the proposed transfer date in paragraph 2.b. of this section; <u>25 Pa. Code 92.71a(1) and 40 CFR 122.61(b)(1)</u>
  - b. The notice includes the appropriate DEP transfer form signed by the existing and new permittees containing a specific date for transfer of permit responsibility, coverage and liability between them; and 25 Pa. Code 92.71a(ii) and 40 CFR 122.61(b)(2)
  - c. If DEP does not notify the existing permittee and the proposed new permittee of its intent to modify or revoke and reissue this permit, the transfer is effective on the date specified in the agreement mentioned in paragraph 2.b. of this section. 25 Pa. Code 92.71a(3) and 40 CFR 122.61(b) (3)
- 3. In the event DEP does not approve transfer of this permit, the new owner or controller must submit a new permit application.

#### C. Property Rights

The issuance of this permit does not convey any property rights of any sort, or any exclusive privilege. 40 CFR 122.41(g)

#### D. Duty to Reapply

If the permittee wishes to continue an activity regulated by this permit after the expiration date of this permit, the permittee must apply for and obtain a new permit. 40 CFR 122.21(d)

#### E. Other Laws

The issuance of this permit does not authorize any injury to persons or property or invasion of other private rights, or any infringement of state or local law or regulations.

#### **PART C**

#### I. OTHER REQUIREMENTS

#### **SPECIAL CONDITIONS**

**ONE**: For reporting purposes on the Discharge Monitoring Report, the term "average weekly" shall mean the highest average weekly value observed during the monthly monitoring period.

**TWO**: No storm water from pavements, area ways, roofs, foundation drains or other sources shall be admitted to the separate sanitary sewers associated with the herein approved discharge.

**THREE**: The approval herein given is specifically made contingent upon the permittee acquiring all necessary property rights by easement or otherwise, providing for the satisfactory construction, operation, maintenance and replacement of all sewers or sewerage structures associated with the herein approved discharge in, along, or across private property, with full rights of ingress, egress and regress.

**FOUR**: If, in the opinion of the Department, these works are not so operated or if by reason of change in the character of wastes or increased load upon the works, or changed use or condition of the receiving body of water, or otherwise, the said effluent ceases to be satisfactory or the sewerage facilities shall have created public nuisance, then upon notice by the Department, the right herein granted to discharge such effluent shall cease and become null and void unless within the time specified by the Department, the permittee shall adopt such remedial measures as will produce an effluent which, in the opinion of the Department, will be satisfactory for discharge into the said receiving body of water.

**FIVE**: Analysis for Carbonaceous Biochemical Oxygen Demand (CBOD5) shall be done in accordance with methods specified in the current edition of Standard Methods for the Examination of Water and Wastewater.

**SIX**: Collected screenings, slurries, sludges, and other solids shall be handled and disposed of in compliance with 25 Pa. Code, Chapters 75, and in a manner equivalent to the requirements indicated in Chapters 271, 273, 275, 283, and 285 (related to permits and requirements for landfilling, land application, incineration, and storage of sewage sludge), Federal Regulation 40 CFR 257, Pennsylvania Clean Streams Law, Pennsylvania Solid Waste Management Act of 1980, and the Federal Clean Water Act and its amendments.

The permittee is responsible to obtain or assure that contracted agents have all necessary permits and approvals for the handling, storage, transport, and disposal of solid waste materials generated as a result of wastewater treatment.

**SEVEN:** The effluent limitations for Outfall 001 were determined using design annual average effluent discharge rate of 20.0 MGD.

**EIGHT:** Requirements Applicable To Stormwater Outfalls

#### A. Prohibition of Non-stormwater Discharges

- 1. Except as provided in A.2, all discharges to stormwater outfalls 007 to 011 shall be composed entirely of non-polluting stormwater.
- 2. The following non-polluting water discharges may be authorized, provided the discharge is in compliance with D.2.b: discharges from fire fighting activities; fire hydrant flushings, potable water sources including waterline flushings, irrigation drainage, lawn watering, routine external building washdown which does not use detergents or other compounds, pavement washwaters where spills or leaks of toxic or hazardous materials have not occurred (unless all spilled material has been removed) and where detergents are not used, air conditioning condensate, springs, uncontaminated groundwater, and foundation or footing drains where flows are not contaminated with process materials such as solvents.

#### B. Spills

This permit does not authorize the discharge of any polluting substances resulting from an on-site spill. Such spills shall be controlled through proper implementation of a PPC Plan as stated in Section D below.

- C. This permit does not authorize the discharge of any polluting substances resulting from an on-site spill. Such spills shall be controlled through proper implementation of a PPC Plan as stated in Section D below.
- D. Preparedness, Prevention and Contingency Plans
  - 1. Development of Plan

Operators of facilities shall have developed a Preparedness, Prevention and Contingency (PPC) Plan in accordance with 25 Pa. Code § 91.34 and the "Guidelines for the Development and Implementation of Environmental Emergency Response Plans". The PPC Plan shall identify potential sources of pollution that may reasonably be expected to affect the quality of stormwater discharges from the facility. In addition, the PPC Plan shall describe the BMPs that are to be used to reduce the pollutants in stormwater discharges at the facility ensuring compliance with the terms and conditions of this permit.

#### 2. Non-stormwater Discharges

- a. The PPC Plan shall contain a certification that the discharge has been tested or evaluated for the presence of non-stormwater discharges. The certification shall include the identification of potential significant sources of non-storm water at the site, a description of the results of any test and/or evaluation for the presence of non-stormwater discharges, the evaluation criteria or testing methods used, the date of any testing and/or evaluation, and the on-site drainage points that were directly observed during the test. Such certification may not be feasible if the facility operating the stormwater discharge does not have access to an outfall, manhole, or other point of access to the ultimate conduit that receives the discharge. In such cases, the source identification section of the PPC Plan shall indicate why the certification was not feasible. A discharger that is unable to provide the certification must notify the Department within 180 days of the effective date of this permit.
- b. Except for flows from fire fighting activities, sources of non-storm water listed in A.2. (authorized non-stormwater discharges) that are combined with stormwater discharges must be identified in the plan. The plan shall identify and ensure the implementation of appropriate pollution prevention measures for the non-stormwater component(s) of the discharge.
- Comprehensive Site Compliance Evaluations and Record Keeping

Qualified personnel shall conduct site compliance evaluations at least once a year. Such evaluations shall include:

- a. Visual inspection and evaluation of areas contributing to a stormwater discharge for evidence of, or the potential for, pollutants entering the drainage system. Measures to reduce pollutant loadings shall be evaluated to determine whether they are adequate and properly implemented in accordance with the terms of the permit or whether additional control measures are needed. Structural stormwater management measures, sediment and erosion control measures, and other structural pollution prevention measures identified in the plan shall be observed to ensure that they are operating correctly. A visual inspection of equipment needed to implement the plan, such as spill response equipment, shall be made.
- b. Based on the results of the inspection, the description of potential pollutant sources identified in the PPC plan, and pollution prevention measures and controls identified in the plan shall be revised as appropriate within 15 days of such inspection and shall provide for implementation of any changes to the plan in a timely manner, but in no case more than 90 days after the inspection.

- c. A report summarizing the scope of the inspection, using the DEP's Annual Inspection Form shall be completed and made available upon request and retained as part of the PPC Plan for at least one year after coverage under this permit terminates.
- E. Stormwater Management Best Management Practices(BMPs)

The permittee shall implement at least the following BMPs:

- 1. Manage sludge in accordance with all applicable permit requirements.
- 2. Store chemicals in secure areas on impervious surfaces away from storm drains.
- 3. Consider routing stormwater contaminated within the treatment facility to the treatment facility or cover exposed materials (i.e., from the following areas: grit, screenings and other solids handling, storage or disposal areas; sludge drying beds; dried sludge piles; compost piles; septage or hauled waste receiving station).
- 4. Efficiently use pesticides for weed control; where practicable investigate use of the least toxic pesticides; do not apply during windy conditions.

#### F. Stormwater Sampling and Reporting

- 1. If stormwater samples are required by this permit, they shall be collected as grab samples during the first 30 minutes but no later than 1 hour after the discharge resulting from a storm event that occurs at least 72 hours from the previously measurable storm event.
- When the discharger is unable to collect samples due to adverse climatic conditions, the discharger must submit, in lieu of sampling data, a description of why samples could not be collected, including available documentation of the event. This sampling waiver may not be used more than once during a two-year period.
- 3. Stormwater monitoring results shall be summarized on a DMR form and the Department's "Additional Information for the Reporting of Storm Water Monitoring" form.
- 4. When a facility has two or more outfalls that may reasonably be believed to discharge substantially identical effluents, based on a consideration of features and activities within the area drained by the outfall, the permittee may sample one such outfall and report that the quantitative data also applies to the substantially identical outfalls.

## **NINE**: PERMIT CONDITION FOR THE OPERATION AND IMPLEMENTATION OF A PRETREATMENT PROGRAM

- (a) General Requirement The permittee shall operate, and implement an industrial pretreatment program in accordance with the federal Clean Water Act, the Pennsylvania Clean Streams Law, and the federal regulations at 40 CFR Section 403. The program shall also be implemented in accordance with the pretreatment program and any modifications thereto submitted by the permittee and approved by the Approval Authority.
- (b) Annual Report and Other Requirements The permittee shall submit an Annual Report by March 31 of each year to DEP and EPA that describes the permittee's pretreatment activities for the previous calendar year. The Annual Report shall include a description of pretreatment activities in all municipalities from which wastewater is received at the permittee's POTW. The submission to DEP shall be incorporated into the permittee's Annual Municipal Wasteload Management Report required by 25 Pa. Code Chapter 94 of the Department's Rules and Regulations. In addition, the permittee shall meet all of the conditions specified below whether or not they relate to the Annual Report:
  - Control Mechanism Issuance The Annual Report shall contain a summary of Significant Industrial User (SIU) control mechanism issuance, including a list of issuance and expiration dates for each SIU;

- 2. Sampling and Inspection The Annual Report shall contain a summary of the number and type of inspections and sampling of SIUs by the permittee, including a list of all SIUs either not sampled or not inspected, and the reason that the sampling and/or inspection was not conducted;
- 3. Industrial User Compliance and POTW Enforcement The Annual Report shall contain a summary of the number and type of violations of pretreatment standards and requirements, local limits, and any other pretreatment obligations, and the actions taken by the permittee to obtain compliance, including civil penalty assessments and actions for injunctive relief. The report shall state whether each SIU was in significant noncompliance, as that term is defined in 40 CFR Section 403.8(f)(2)(viii);
- 4. Industrial Listing The Annual Report shall contain an updated industrial listing showing all current SIUs and the categorical standard, if any, applicable to each;
- 5. Summary of POTW Operations The Annual Report shall contain a summary of any interference, pass-through, or permit violations by the POTW which may be attributed to industrial users, and actions taken to address these events. The summary shall also include sampling and analysis of treatment plant influent, effluent, and sludge for toxic and incompatible pollutants. The summary shall also include an analysis of any trends in such data since pretreatment program approval;
- 6. Pretreatment Program Changes The Annual Report shall contain a summary of any changes to the approved program and the date of submission to the Approval Authority;
- 7. Monitoring The permittee shall conduct monitoring at its treatment plant that, at a minimum, includes quarterly influent, effluent, and sludge analysis for all local limit parameters, and an annual priority pollutant scan for influent and sludge.
- (c) Notification of Pass-Through or Interference The permittee shall notify DEP, in writing, of any instance of pass-through or interference related to an industrial discharge from an IU into the POTW. The notification shall be attached to the discharge monitoring report submitted to EPA and DEP and shall describe the incident, including the date, time, length, cause (including responsible user if known), and the steps taken by the permittee and IU (if identified) to address the incident. A copy of the notification shall also be sent to the EPA at the address provided below.
- (d) Changes to Pretreatment Program DEP and EPA may require the permittee to submit for approval changes to its pretreatment program if any one or more of the following conditions is present:
  - 1. The program is not implemented in accordance with 40 CFR Part 403;
  - 2. Problems such as interference, pass-through or sludge contamination develop or continue;
  - 3. Federal, State, or local requirements change;
  - 4. Changes are needed to assure protection of waters of the Commonwealth.
- (e) Procedure for Pretreatment Program Changes Upon submittal by the permittee, and notice of approval by the Approval Authority to the permittee of any changes to the permittee's approved pretreatment program, such changes are effective and binding upon the permittee. The Department may, in its discretion, pursuant to Chapter 92 or by Department Order, modify this permit during its term to include such changes. Any such permit changes shall be considered minor modifications to the permit.
- (f) Correspondence The Approval Authority shall be EPA at the following address:

Pretreatment Coordinator (3WP41) U.S. Environmental Protection Agency 1650 Arch Street Philadelphia, PA 19103 Copies of all correspondence and reports dealing with this program shall be sent to:

Department of Environmental Protection Northeast Regional Office Clean Water Program - Operations Section 2 Public Square Wilkes-Barre, PA 18701-1915

**TEN:** WETT Special Condition

The Permittee shall conduct Chronic Whole Effluent Toxicity Testing within the final 18 months of this permit cycle, according to Federal Regulation 40 CFR § 122.21(j)(5). The results shall be submitted with their next NPDES Permit application. The appropriate biomonitoring protocol for the testing can be obtained from the PA DEP Central Office at the following address:

PA Department of Environmental Protection Bureau of Point and Nonpoint Source Management Division of Wastewater Management Rachel Carson State Office Building, 11<sup>th</sup> Floor P.O. Box 8774 Harrisburg, PA 17105-8774 Telephone: 717-783-2940

**ELEVEN:** Requirements for Combined Sewer Overflows

#### I. MANAGEMENT AND CONTROL OF COMBINED SEWER OVERFLOWS

Combined sewer overflows (CSOs) are allowed to discharge only in compliance with this permit when flows in combined sewer systems exceed the conveyance or treatment capacities of the system during or immediately after wet weather periods. Overflows that occur without an accompanying precipitation event or snow-melt are termed "dry weather overflows" and are prohibited. CSOs are point source discharges that must be provided with control measures in accordance with the Federal Clean Water Act and the 1994 National CSO Policy.

The point source discharge locations (outfalls) specifically identified in the application submitted by the permittee serve as known combined sewer overflow locations on the permittee sewer system.

#### A. CONTINUED IMPLEMENTATION OF TECHNOLOGY-BASED NINE MINIMUM CONTROLS

Upon issuance of this permit, the permittee shall continue the implementation of the NMCs, demonstrate system wide compliance with the NMCs and submit discharge monitoring reports and annual reports to the Department with appropriate documentation. The permittee's NMC documentation report is incorporated in this permit.

The Department will use the EPA guidance document entitled "Guidance For Nine Minimum Controls" (EPA 832-B-95-003), dated May 1995, and specific comments provided during review of the NMC documentation reports to determine continued compliance with the CSO permit requirements.

#### B. IMPLEMENTATION OF WATER QUALITY-BASED LONG TERM CONTROL PLAN (LTCP)

The long term goal of the LTCP requirements in this permit is to achieve compliance with the state water quality standards upon completion of the LTCP implementation. Until completion of the implementation, the CSO discharge(s) shall comply with the performance standards of the selected CSO controls, when installed, and shall comply with the water quality standards found in Chapter 93, Section 93.6(b). When sufficient CSO-related information and data are available to develop water quality-based effluent limitations, the permit should be revised, as appropriate, to reflect the new effluent limitations.

## 3800-PM-WSWM0012 Rev. 7/2007 Permit

Upon issuance of this permit, the permittee shall continue the implementation of the approved LTCP, demonstrate system-wide compliance with the LTCP's installed alternatives and submit with the Annual Report referenced in paragraph C.2 below, annual progress reports on implementation.

The permittee shall continue to implement its approved long term control plan (LTCP). The LTCP, at a minimum, shall incorporate the following requirements:

- 1. Continued implementation of the nine minimum controls;
- Protection of sensitive areas (recreation areas, public water supply, unique ecological habitat, etc.);
- 3. Characterization, monitoring and modeling of overflows and assessment of water quality impacts;
- 4. Evaluation and selection of control alternative presumptive or demonstrative approach;
- 5. Public participation in LTCP plan development and implementation;
- 6. Implementation schedule and financing plan for selected control options;
- 7. Maximizing treatment at the existing POTW treatment plant;
- 8. Post-construction monitoring program plan; and
- 9. CSO System Operational Plan.

The LTCP is described in the EPA's guidance document entitled "Guidance For Long Term Control Plan" (EPA 832-B-95-002), dated September 1995. Using a compliance monitoring program, the permittee shall periodically review the effectiveness of the LTCP and propose any changes or revisions to the LTCP to the Department for review and approval before its implementation.

The permittee shall implement, inspect and effectively operate and maintain the CSO controls identified in the approved LTCP. The interim implementation schedule for the short term controls shall be in accordance with the approved LTCP. The final implementation of the LTCP is expected to exceed the life of the current five year permit and shall be consistent with the approved LTCP or where applicable a CO&A or other enforcement mechanism.

#### C. MONITORING AND REPORTING REQUIREMENTS

Discharge Monitoring Report for Combined Sewer Overflows (DMR for CSOs)

The permittee shall record data on CSO discharges in the format specified in the Department's DMR for CSOs attached to this permit. The data shall be submitted to the appropriate regional office of the Department 28 days following a month in which one or more CSO discharges occurred. For CSOs that are part of a permitted POTW, the DMR for CSOs must be submitted with the Permittee's regular DMR. Copies of the DMRs for CSOs must be retained at the STP site for at least five (5) years.

#### 2. Annual CSO Status Report

On March 31 of each year, an Annual CSO Status Report shall be submitted to the Department with the annual "Municipal Wasteload Management Report" required by 25 Pa. Code Chapter 94, Section 94.12. For a satellite CSO system, a copy of the annual report shall also be provided to the POTW providing treatment for its wastewater.

- i. The Annual CSO Status Report shall:
  - a. Provide a summary of the frequency, duration and volume of the CSO discharges for the past calendar year;
  - b. Provide the operational status of overflow points;

- c. Provide an identification of known in-stream water quality impacts, their causes, and their effects on downstream water uses;
- d. Summarize all actions taken to implement the NMCs and the LTCP and their effectiveness; and
- Evaluate and provide a progress report on implementing any necessary revisions to the NMC and LTCP.
- ii. Specifically, the following CSO-related information shall be included in the report:
  - a. Rain gauge data total inches (to the nearest 0.01 inch) that caused each CSO discharge being reported in the supplemental DMR for CSOs.
  - b. Inspections and maintenance
    - Total number of permittee/owner inspections conducted during the period of the report (reported by drainage system).
    - A list of blockages (if any) corrected or other interceptor maintenance performed, including location, date and time discovered, date and time corrected, and any discharges to the stream observed and/or suspected to have occurred.

#### c. Dry weather overflows

Dry weather CSO discharges are prohibited. Immediate telephone notification to DEP of such discharge is required in accordance with 25 Pa. Code, Section 91.33. Indicate location, date and time discovered, date and time corrected/ceased, and action(s) taken to prevent their reoccurrence. A plan to correct this condition and schedule to implement the plan must be submitted with the DMR for CSOs.

#### d. Wet weather overflows

- For all locations that have automatic level monitoring of the regulators, report all exceedances of the overflow level during the period of the report, including location, date, time, and duration of wet weather overflows.
- For all locations at which flows in the interceptors can be controlled by throttling and/or pumping, report all instances when the overflow level was reached or the gates were lowered. For each instance, provide the location, date, time, and duration of the overflow.

#### D. AREA-WIDE PLANNING/PARTICIPATION REQUIREMENT

Where applicable, the permittee shall cooperate with and participate in any interconnected CSO system's NMCs and LTCP activities being developed and/or carried out by the operator(s) of these systems, and shall participate in implementing applicable portions of the approved NMC and LTCP for these systems.

#### E. PERMIT REOPENER CLAUSE

The Department reserves the right to modify, revoke and reissue this permit as provided pursuant to 40 CFR 122.62 and 124.5 for the reasons set forth in 25 Pa. Code Section 92.51(2) and for the following reasons:

- 1. To include new or revised conditions developed to comply with any State or Federal law or regulation that addresses CSOs and that is adopted or promulgated subsequent to the effective date of this permit.
- 2. To include new or revised conditions if new information indicates that CSO controls imposed under the permit have failed to ensure the attainment of State Water Quality Standards.

3. To include new or revised conditions based on new information resulting from implementation of the LTCP or other plans or data.

#### F. COMBINED SEWER OVERFLOW COMPLIANCE SCHEDULE

The permittee shall complete the above CSO activities in accordance with the following compliance schedule:

Schedule Activity Description	Compliance Due Date
Continue Implementation of the NMC	Permit effective date
Continue Implementation of the LTCP	Permit effective date
Submit Annual CSO Status Report to Department with Chapter 94 Report	March 31 of each year
Submit DMR for CSOs (Attachment 4)	Within 28 days of the end of a month

**TWELVE**: Unless otherwise authorized under Part B of this permit, any discharge from any point other than a permitted treatment outfall or permitted combined sewer system is prohibited. See e.g. Section 301(b)(1)(B) & (C); 40 CFR 122.44 & 133.102 (relating to limitations, standards and permit conditions; and secondary treatment). In the event there is a prohibited discharge from a sewer conveyance system, report every such discharge to the Department within 24 hours of the discharge and on your monthly Discharge Monitoring Report (DMR) in the Remarks block. Indicate the date of discharge, action taken and volume of discharge. (40 CFR 122.41(I(6) & (7) (relating to reporting requirements).

#### THIRTEEN: ANNUAL FEE

Permittees shall pay an annual fee in accordance with 25 Pa. Code § 92a.62. Annual fee amounts are specified in the following schedule and are due on each anniversary of the effective date of the most recent new or reissued permit. All flows identified in the schedule are annual average design flows. (25 Pa. Code 92a.62)

Small Flow Treatment Facility (SRSTP and SFTF)	\$0
Minor Sewage Facility < 0.05 MGD (million gallons per day)	\$250
Minor Sewage Facility ≥ 0.05 and < 1 MGD	\$500
Minor Sewage Facility with CSO (Combined Sewer Overflow)	\$750
Major Sewage Facility ≥ 1 and < 5 MGD	\$1,250
Major Sewage Facility ≥ 5 MGD	\$2,500
Major Sewage Facility with CSO	\$5,000

As of the effective date of this permit, the facility covered by the permit is classified in the following fee category: **Major Sewage Facility with CSO**.

Invoices for annual fees will be mailed to permittees approximately three months prior to the due date. In the event that an invoice is not received, the permittee is nonetheless responsible for payment. Throughout a five year permit term, permittees will pay four annual fees followed by a permit renewal application fee in the last year of permit coverage. Permittees may contact the DEP at 717-787-6744 with questions related to annual fees.

Payment for annual fees shall be remitted to DEP at the address below by the anniversary date. Checks should be made payable to the Commonwealth of Pennsylvania.

PA Department of Environmental Protection Bureau of Point and Non-Point Source Management Re: Chapter 92a Annual Fee P.O. Box 8466 Harrisburg, PA 17105-8466 **FOURTEEN:** The permittee shall notify the Department in writing 60 days in advance of when it projects the relocated CSO Outfall (012) will be placed into service.

#### PERMITTEE NAME/ADDRESS (Include Facility Name/Location if different)

#### NATIONAL POLLUTANT DISCHARGE ELIMINATION SYSTEM (NPDES)

#### DISCHARGE MONITORING REPORT (DMR)

(2-16)(17-19)PA-0026042 A-1 001 PERMIT NUMBER DISCHARGE NUMBER

Form Approved. OMB No. 2040-0004 Approval expires 9-30-85

Permit Effective Date: January 1, 2013

Permit Expiration Date: November 30, 2013

City of Bethlehem NAME 10 East Church Street ADDRESS Bethlehem, PA 18018 Bethlehem STP Outfall **FACILITY** FROM City of Bethlehem, Northampton County LOCATION

MONITORING PERIOD YEAR MO DAY YEAR MO DAY TO

			(20-21) (22-23)		(26-27) (28	8-29) (30-31)	NOTE: Read instru	uctions befor	e completi		
DADAMETER.		(3 Card Only) QU (46-53)	JANTITY OR LOADING (54-61)	G	(4 Card Only) (38-45)	QUANTITY OR CO: (46-53)	NCENTRATION (54-61)		110	FREQUENCY OF	SAMPLE
<b>PARAMETER</b> (32-37)		AVERAGE	MAXIMUM	UNITS	MINIMUM	AVERAGE	MAXIMUM	UNITS	NO. EX (62-63)	ANALYSIS (64-68)	TYPE (69-70)
	SAMPLE MEASUREMENT				*****	*****	*****				
Flow	PERMIT REQUIREMENT	Report 30 Day Avg	Report Daily Max	Mgd	****	*****	*****	****		Continuous	Recording Instr.
	SAMPLE MEASUREMENT	, ,		Lbs/	*****						
CBOD <sub>5</sub>	PERMIT REQUIREMENT	4,170 30 Day Avg	6,672 Weekly Avg.	Day	****	25 30 Day Avg	40 Avg. Weekly	Mg/L		Daily	Comp - 24 Hr.
	SAMPLE MEASUREMENT			Lbs/	****						
Total Suspended Solids	PERMIT REQUIREMENT	5,004 30 Day Avg	7,506 Weekly Avg.	Day	****	30 30 Day Avg	45 Avg. Weekly	Mg/L		Daily	Comp - 24 Hr.
Nitrogen-Ammonia	SAMPLE MEASUREMENT	, ,	*****	Lbs/	*****		*****			•	
(Total as N) (May 1 to Oct. 31)	PERMIT REQUIREMENT	834 30 Day Avg	*****	Day	****	5.0 30 Day Avg	*****	Mg/L		Daily	Comp - 24 Hr.
Nitrogen-Ammonia	SAMPLE MEASUREMENT		*****	Lbs/	*****		*****				
(Total as N) (Nov. 1 to Apr. 30)	PERMIT REQUIREMENT	2,502 30 Day Avg	*****	Day	****	15.0 30 Day Avg	*****	Mg/L		Daily	Comp - 24 Hr.
	SAMPLE MEASUREMENT	****	*****	***		*****				·	
pH	PERMIT REQUIREMENT	*****	*****	***	6.0 Minimum	*****	9.0 Maximum	Std. Units		Daily	Grab
	SAMPLE MEASUREMENT									·	
(Continued on Page 2)	PERMIT REQUIREMENT										
NAME/TITLE PRINCIPAL EXECUTIVE OF			AW THAT I HAVE PERSON ON SUBMITTED HEREIN A					TELE	PHONE		DATE
	BELIEVE THAT TH	THE SUBMITTED INFORM ERE ARE SIGNIFICANT PI	ATELY RESPONSIBLE FOR MATION IS TRUE, ACCURA ENALTIES FOR SUBMITTI FINE AND IMPRISONMEN	ATE AND COMI NG FALSE INFO	PLETE. I AM AWARE DRMATION						
TYPED OR PRINTED		319 (Penalties under these st 6 months and 5 years.)	tatutes may include fines up to	o \$10,000 and or	maximum imprisonment		NCIPAL EXECUTIVE HORIZED AGENT	AREA CODE	NUMBE	R YEAR	MO DA

COMMENT AND EXPLANATION OF ANY VIOLATIONS (Reference all attachments here)

EPA form 3320-1 (Rev. 10-79)

City of Bethlehem

10 East Church Street

Facility Name/Location if different)

NAME

ADDRESS

## NATIONAL POLLUTANT DISCHARGE ELIMINATION SYSTEM (NPDES) DISCHARGE MONITORING REPORT (DMR)

(2-16)(17-19)

PA-0026042 A-1 PERMIT NUMBER

001 DISCHARGE NUMBER

Form Approved. OMB No. 2040-0004 Approval expires 9-30-85

Permit Effective Date: January 1, 2013

Permit Expiration Date: November 30, 2013

	Bethlehem, PA 18018					. L			
					MONITO	ORING	PERIOD		
FACILITY	Bethlehem STP Outfall		YEAR	МО	DAY		YEAR	MO	DAY
LOCATION	City of Bethlehem, Northampton County	FROM				ТО			
			(20.21)	(22.23)	(24.25)	4	(26.27)	(28.20)	(30.31)

			(20-21) (22-23)	(24-25)	(26-27) (28	3-29) (30-31)	NOTE: Read instr	ructions before	re completi			
			QUANTITY OR LOADIN	G	(4 Card Only)	QUANTITY OR CO				FREQUENCY		
PARAMETER		(46-53)	(54-61)		(38-45)	(46-53)	(54-61)		NO.	OF		MPLE
(32-37)		AVERAGE	MAXIMUM	UNITS	MINIMUM	AVERAGE	MAXIMUM	UNITS	EX (62-63)	ANALYSIS (64-68)		YPE 9-70)
	SAMPLE											
Fecal Coliform	MEASUREMENT	*****	*****	***	*****		*****	#/				
(May 1 To Sept. 30)	PERMIT					200						
	REQUIREMENT	*****	*****	***	*****	30 Day Geo	*****	100 ml		Daily	G	Grab
Fecal Coliform	SAMPLE MEASUREMENT	*****	*****	***	*****		*****	#/				
(Oct. 1 To Apr. 30)	PERMIT					2,000		1				
(0011012	REQUIREMENT	*****	*****	***	****	30 Day Geo	*****	100 ml		Daily	G	rab
	SAMPLE											
	MEASUREMENT	*****	*****	***	****		*****					
Total Residual Chlorine	PERMIT REQUIREMENT	*****	*****	***	*****	0.5	*****	M /I		1/01:0		٦ 1
	SAMPLE	4-4-4-4-4-4	******	4-4-4-	4-4-4-4-4-4	30 Day Avg	4-4-4-4-4-4	Mg/L		1/Shift	C	Grab
	MEASUREMENT											
	PERMIT											
	REQUIREMENT											
	SAMPLE											
	MEASUREMENT											
	PERMIT											
	REQUIREMENT											
	SAMPLE MEASUREMENT											
	PERMIT											
	REQUIREMENT											
	SAMPLE											
	MEASUREMENT											
	PERMIT			ĺ				Ī				
	REQUIREMENT											
NAME/TITLE PRINCIPAL EXECUTIVE OFFI			LAW THAT I HAVE PERSON				TELE	PHONE		DATE		
	OF THOSE INDIVIDUALS IMM		NATELY RESPONSIBLE FOR RMATION IS TRUE, ACCUR									
	THAT TH	HERE ARE SIGNIFICANT	PENALTIES FOR SUBMITTI F FINE AND IMPRISONMEN	ING FALSE INFO	ORMATION							
TYPED OR PRINTED	33 USC §		e statutes may include fines up t				NCIPAL EXECUTIVE THORIZED AGENT	AREA CODE	NUMBER	YEAR	МО	DAY
COMMENT AND EVEL ANATION OF ANY MOLATI	-, beinees											

COMMENT AND EXPLANATION OF ANY VIOLATIONS (Reference all attachments here)

EPA form 3320-1 (Rev. 10-79)

#### PERMITTEE NAME/ADDRESS (Include Facility Name/Location if different)

#### NATIONAL POLLUTANT DISCHARGE ELIMINATION SYSTEM (NPDES)

#### DISCHARGE MONITORING REPORT (DMR)

(2-16)(17-19)PA-0026042 A-1 003 PERMIT NUMBER DISCHARGE NUMBER

Form Approved. OMB No. 2040-0004 Approval expires 9-30-85

Permit Effective Date: January 1, 2013

Permit Expiration Date: November 30, 2013

City of Bethlehem NAME 10 East Church Street ADDRESS Bethlehem, PA 18018 Combined Sewer Overflow Outfall **FACILITY** FROM City of Bethlehem, Northampton County LOCATION

MONITORING PERIOD YEAR MO DAY YEAR MO DAY TO

			(20-21) (22-23)	(24-25)	(26-27) (28	-29) (30-31)	NOTE: Read instr	uctions befor	re completir			
			JANTITY OR LOADIN	G	(4 Card Only)	QUANTITY OR CO				FREQUENCY		
PARAMETER		(46-53)	(54-61)		(38-45)	(46-53)	(54-61)		NO.	OF		MPLE
(32-37)		AVERAGE	MAXIMUM	UNITS	MINIMUM	AVERAGE	MAXIMUM	UNITS	EX (62-63)	ANALYSIS (64-68)		YPE 0-70)
	SAMPLE										,	
	MEASUREMENT				*****	*****	*****					
Flow	PERMIT	Report	Report								Reco	rding
	REQUIREMENT	30 Day Avg	Daily Max	Mgd	*****	*****	*****	****		Continuous	Ins	str.
	SAMPLE											
	MEASUREMENT	*****	*****		*****		*****					
CBOD <sub>5</sub>	PERMIT			***		Mon. & Rep.						
	REQUIREMENT	*****	*****		*****	30 Day Avg	*****	Mg/L		Daily	Gra	b
	SAMPLE	****			de de de de de de							
T . 10 110 111	MEASUREMENT	*****	*****	34.44.54	*****	) ( O D	*****					
Total Suspended Solids	PERMIT REQUIREMENT	*****	*****	***	*****	Mon. & Rep.	*****	3.6.75		D ''		
	•	****	****		****	30 Day Avg	****	Mg/L		Daily	Gra	ίρ
	SAMPLE MEASUREMENT	*****	*****		*****		*****					
F 10 10	PERMIT	*****	*****	***	*****	M 0 D	*****	11/100				
Fecal Coliform	REQUIREMENT	*****	*****	***	*****	Mon. & Rep.	*****	#/100		Dailer	Gra	a la
	SAMPLE	4-4-4-4-4-	4-4-4-4-4		4-4-4-4-4-	30 Day Avg	4.4.4.4.4.4	ML		Daily	Gra	dD
	MEASUREMENT	*****	*****			*****						
pH	PERMIT			***	Mon. & Rep.		Mon. & Rep.	Std.				
pri	REQUIREMENT	*****	*****		Inst. Min.	*****	Inst. Max.	Units		Daily	G	rab
	SAMPLE				mst. wim.		Ilist. Iviax.	Omis		Daily	UI.	au
	MEASUREMENT											
	PERMIT											
	REQUIREMENT											
	SAMPLE											
	MEASUREMENT											
	PERMIT			1								
	REQUIREMENT											
		FY UNDER PENALTY OF L. AR WITH THE INFORMATION						TELE	PHONE		DATE	
	OF THOSE INDIVIDUALS IMM				•						I	
		E THE SUBMITTED INFOR!						,				
	INCLUDING THE P		ANT PENALTIES FOR SUBMITTING FALSE INFORMATION TY OF FINE AND IMPRISONMENT. SEE 18 USC §1001 AND									
TYPED OR PRINTED		§1319 (Penalties under these s en 6 months and 5 years.)	tatutes may include fines up t	o \$10,000 and or	maximum imprisonment	nent SIGNATURE OF PRINCIPAL EXECUTIVE AREA NUMBER YEAR OFFICER OR AUTHORIZED AGENT CODE			YEAR	МО	DAY	
	,					OFFICER OR AUTHORIZED AGENT CODE						

City of Bethlehem

10 East Church Street

Facility Name/Location if different)

NAME

ADDRESS

### NATIONAL POLLUTANT DISCHARGE ELIMINATION SYSTEM (NPDES) DISCHARGE MONITORING REPORT (DMR)

DISCHARGE MONITORING REPORT (L 16) (17-19)

PA-0026042 A-1
PERMIT NUMBER

004 DISCHARGE NUMBER Form Approved.
OMB No. 2040-0004
Approval expires 9-30-85

Permit Effective Date: January 1, 2013

Permit Expiration Date: November 30, 2013

	Bethlehem, PA 18018								
			MONITORING PERIOD						
FACILITY	Combined Sewer Overflow Outfall		YEAR	МО	DAY		YEAR	MO	DAY
LOCATION	City of Bethlehem, Northampton County	FROM				ТО			
			(20.21)	(22.22)	(24.25)	_	(2( 27)	(20, 20)	(20.21)

			(20-21) (22-23)	(24-25)	(26-27) (28	3-29) (30-31)	NOTE: Read instr	uctions befor	e complet	ing this form.		
			UANTITY OR LOADIN	G	(4 Card Only)	QUANTITY OR CO				FREQUENCY		
PARAMETER		(46-53)	(54-61)		(38-45)	(46-53)	(54-61)		NO.	OF		MPLE
(32-37)		AVERAGE	MAXIMUM	UNITS	MINIMUM	AVERAGE	MAXIMUM	UNITS	EX (62-63)	ANALYSIS (64-68)		YPE 1-70)
	SAMPLE									`	,	
	MEASUREMENT				*****	*****	*****					
Flow	PERMIT	Report	Report								Recor	ding
	REQUIREMENT	30 Day Avg	Daily Max	Mgd	*****	****	*****	****		Continuous	Ins	ıstr.
	SAMPLE											
	MEASUREMENT	*****	*****		*****		*****					
CBOD <sub>5</sub>	PERMIT			***		Mon. & Rep.						
	REQUIREMENT	*****	*****		*****	30 Day Avg	*****	Mg/L		Daily	Gral	.b
	SAMPLE											
	MEASUREMENT	*****	*****		*****		*****					
Total Suspended Solids	PERMIT			***		Mon. & Rep.						
	REQUIREMENT	*****	*****		*****	30 Day Avg	*****	Mg/L		Daily	Gra	ıb
	SAMPLE											
	MEASUREMENT	*****	*****		*****		*****					
Fecal Coliform	PERMIT			***		Mon. & Rep.		#/100				
	REQUIREMENT	*****	*****		*****	30 Day Avg	*****	ML		Daily	Gra	ab
	SAMPLE											
	MEASUREMENT	*****	*****			*****						
pН	PERMIT			***	Mon. & Rep.		Mon. & Rep.	Std.				
	REQUIREMENT	*****	*****		Inst. Min.	*****	Inst. Max.	Units		Daily	Gr	ab
	SAMPLE											
	MEASUREMENT											
	PERMIT											
	REQUIREMENT											
	SAMPLE											
	MEASUREMENT											
	PERMIT											
	REQUIREMENT											
NAME/TITLE PRINCIPAL EXECUTIVE OFFI			AW THAT I HAVE PERSON ON SUBMITTED HEREIN A					TELE	PHONE		DATE	
			ATELY RESPONSIBLE FOR									
			MATION IS TRUE, ACCUR. ENALTIES FOR SUBMITTI					1				
			FINE AND IMPRISONMEN									
TYPED OR PRINTED		1319 (Penalties under these s n 6 months and 5 years.)	e statutes may include fines up to \$10,000 and or maximum imprisonment		SIGNATURE OF PRII OFFICER OR AUT	NCIPAL EXECUTIVE HORIZED AGENT	AREA CODE	NUMBEI	R YEAR	МО	DAY	
COMMENT AND EXPLANATION OF ANY VIOLAT	IONS (Reference all attachme	nts here)				1		ıl			i_	

#### ${\bf PERMITTEE~NAME/ADDRESS~\it (Include}$

City of Bethlehem

Facility Name/Location if different)

NAME

#### NATIONAL POLLUTANT DISCHARGE ELIMINATION SYSTEM (NPDES) **DISCHARGE MONITORING REPORT (DMR)**

DISCHARGE MONITORING REPORT (DM (17-19)

PA-0026042 A-1
PERMIT NUMBER

006 DISCHARGE NUMBER Form Approved. OMB No. 2040-0004 Approval expires 9-30-85

Permit Effective Date: January 1, 2013

Permit Expiration Date: November 30, 2013

10 East Church Street	
Bethlehem, PA 18018	
Treatment Plant Emergency Outfall	
City of Bethlehem, Northampton County	FROM
	Bethlehem, PA 18018  Treatment Plant Emergency Outfall

YEAR MO DAY YEAR MO DAY
TO TO

			. , .		24-25)	(26-27)	(28-29)	(30-31)	NOTE: Read instr	uctions befo	re completi		
PARAMETER		(3 Card Only) QU (46-53)	UANTITY OR LO (54-61)	OADING		(4 Card Only) (38-45)		ANTITY OR C( (46-53)	ONCENTRATION (54-61)		NO.	FREQUENCY OF	SAMPLE
(32-37)		AVERAGE	MAXIMU	UM	UNITS	MINIMUN	1	AVERAGE	MAXIMUM	UNITS	EX (62-63)	ANALYSIS (64-68)	TYPE (69-70)
	SAMPLE MEASUREMENT					*****		*****	*****				
Flow	PERMIT REQUIREMENT	Report 30 Day Avg	Report Daily M		Mgd	*****		*****	*****	****		Continuous	Recording Instr.
	SAMPLE MEASUREMENT	*****	****	**		*****							
CBOD <sub>5</sub>	PERMIT REQUIREMENT	*****	****	**	***	*****	30	25 Day Avg	40 Avg. Weekly	Mg/L		Daily	Grab
	SAMPLE MEASUREMENT	*****	****	**		*****							
Total Suspended Solids	PERMIT REQUIREMENT	*****	****	**	***	*****	30	30 Day Avg	45 Avg. Weekly	Mg/L		Daily	Grab
Nitrogen-Ammonia	SAMPLE MEASUREMENT	*****	****	**		*****			*****				
(Total as N) (5/1 to 10/31)	PERMIT REQUIREMENT	*****	****	**	***	*****	30	5.0 Day Avg	*****	Mg/L		Daily	Grab
Nitrogen-Ammonia	SAMPLE MEASUREMENT	*****	****	**		*****			*****				
(Total as N) (11/1 to 4/30)	PERMIT REQUIREMENT	*****	****	**	***	*****	30	15.0 0 Day Avg	*****	Mg/l		Daily	Grab
	SAMPLE MEASUREMENT	*****	****	**		*****			*****				
Fecal Coliform (May 1 to September 30)	PERMIT REQUIREMENT	*****	****	**	***	*****	3	200 0 Day Geo	*****	#/100 ML		Daily	Grab
	SAMPLE MEASUREMENT	*****	****	**		*****			*****				
Fecal Coliform (October 1 to April 30)	PERMIT REQUIREMENT	*****	****		***	*****	3	2000 0 Day Geo	*****	#/100 ML		Daily	Grab
		FY UNDER PENALTY OF LA AR WITH THE INFORMATION								TELE	PHONE		DATE
	BELIEV THAT T	SE INDIVIDUALS IMMEDIA E THE SUBMITTED INFORM HERE ARE SIGNIFICANT P DING THE POSSIBILITY OF	MATION IS TRUE, ENALTIES FOR SU	, ACCURATI UBMITTING	E AND COMI FALSE INFO	PLETE. I AM AWAI ORMATION							
TYPED OR PRINTED	33 USC	§1319 (Penalties under these so en 6 months and 5 years.)							RINCIPAL EXECUTIVE JTHORIZED AGENT	AREA CODE	NUMBER	R YEAR	MO DA

City of Bethlehem

Facility Name/Location if different)

NAME

#### NATIONAL POLLUTANT DISCHARGE ELIMINATION SYSTEM (NPDES) DISCHARGE MONITORING REPORT (DMR)

(17-19)

MONITORING PERIOD

YEAR

DAY

PA-0026042 A-1 PERMIT NUMBER

006 DISCHARGE NUMBER

MO

DAY

Form Approved. OMB No. 2040-0004 Approval expires 9-30-85

Permit Effective Date: January 1, 2013

Permit Expiration Date: November 30, 2013

#### 10 East Church Street ADDRESS Bethlehem, PA 18018 YEAR MO Treatment Plant Emergency Outfall FACILITY City of Rethlehem Northampton County FROM

LOCATION City of Bethlehen	n, Northampton C	ounty FROM			0							
	1	Lagran	(20-21) (22-23)	(24-25)		3-29) (30-31)	NOTE: Read instru	actions befor	e completii			
PARAMETER		(3 Card Only) Q (46-53)	UANTITY OR LOADIN (54-61)	lG	(4 Card Only) (38-45)	QUANTITY OR CO	(54-61)		NO.	FREQUENCY OF		MPLE
(32-37)		AVERAGE	MAXIMUM	UNITS	MINIMUM	AVERAGE	MAXIMUM	UNITS	EX (62-63)	ANALYSIS (64-68)		YPE 9-70)
	SAMPLE MEASUREMEN	NT *****	*****		*****		*****					
Total Residual Chlorine	PERMIT REQUIREMEN	VT *****	*****	***	*****	0.5 30 Day Avg.	*****	Mg/L		Daily	G	rab
	SAMPLE					30 Day Avg.		NIg/L		Daily	U.	140
	MEASUREMEN	NT *****	*****			*****						
pH	PERMIT REQUIREMEN	VT *****	*****	***	6.0 Instant. Min.	*****	9.0 Instant. Max.	Std. Units		Daily	G	rab
	SAMPLE MEASUREMEN	NT										
	PERMIT REQUIREMEN	VT										
	SAMPLE MEASUREMEN	NT										
	PERMIT REQUIREMEN	VT										
	SAMPLE MEASUREMEN	NT										
	PERMIT REQUIREMEN	VT										
	SAMPLE MEASUREMEN	NT										
	PERMIT REQUIREMEN	VT										
	SAMPLE MEASUREMEN	NT										
	PERMIT REQUIREMEN	VT										
NAME/TITLE DRINGIPAL EXECUTIVE OFFICED ICE		I RTIFY UNDER PENALTY OF I IILIAR WITH THE INFORMAT						TELE	PHONE		DATE	
OF THOSE INDIVIDUALS IMMEDIA BELIEVE THE SUBMITTED INFORM THAT THERE ARE SIGNIFICANT PI			ATELY RESPONSIBLE FOI MATION IS TRUE, ACCUR PENALTIES FOR SUBMITT	R OBTAINING T ATE AND COM ING FALSE INFO	THE INFORMATION, I PLETE. I AM AWARE ORMATION							
TYPED OR PRINTED 33 USC		LUDING THE POSSIBILITY OF SC §1319 (Penalties under these setween 6 months and 5 years.)				SIGNATURE OF PRI		AREA CODE	NUMBER	YEAR	МО	DAY

COMMENT AND EXPLANATION OF ANY VIOLATIONS (Reference all attachments here)

City of Bethlehem

10 East Church Street

Bethlehem, PA 18018

Facility Name/Location if different)

NAME

ADDRESS

FACILITY

#### NATIONAL POLLUTANT DISCHARGE ELIMINATION SYSTEM (NPDES)

DISCHARCE	MONITORING	DEDODT	(DMD)
DISCHARGE	MONITORING	KEIOKI	(DIVIN)

(2-16)PA-0026042 A-1 PERMIT NUMBER

(17-19)DISCHARGE NUMBER Form Approved. OMB No. 2040-0004 Approval expires 6-30-88

Permit Effective Date: January 1, 2013

Permit Expiration Date: November 30, 2013

MONITORING PERIOD YEAR MO DAY YEAR MO DAY Stormwater Outfall LOCATION City of Bethlehem, Northampton County FROM TO

(20-21) (26-27) (22-23) (24-25) (28-29)(30-31)NOTE: Read instructions before completing this form. (3 Card Only) QUANTITY OR LOADING (4 Card Only) QUALITY OR CONCENTRATION FREQUENCY (38-45)OF SAMPLE PARAMETER (46-53)(54-61)(46-53)(54-61)NO. AVERAGE MAXIMUM UNITS MINIMUM AVERAGE MAXIMUM UNITS EX ANALYSIS TYPE (32-37)(62-63) (64-68) (69-70)SAMPLE C-Biochemical Oxygen MEASUREMENT xxxxx xxxxx xxxxx xxxxx REPORT Demand (5-Day) PERMIT MG/L 1 Per REQUIREMENT Daily Max. Grab Year XXXXX XXXXX XXXXX XXXXX SAMPLE MEASUREMENT xxxxx xxxxx xxxxx xxxxx PERMIT REPORT MG/L 1 Per Chemical Oxygen Demand xxx REQUIREMENT Daily Max. Year Grab XXXXX XXXXX XXXXX XXXXX SAMPLE MEASUREMENT xxxxx xxxxx XXXXX xxxxx PERMIT REPORT MG/L 1 Per Oil and Grease XXX REQUIREMENT xxxxx xxxxx xxxxx xxxxx Daily Max. Year Grab SAMPLE MEASUREMENT xxxxx xxxxx XXXXX xxxxx PERMIT рΗ REPORT Std. 1 Per XXX REQUIREMENT Unit Grab xxxxx Daily Max. Year XXXXX XXXXX XXXXX SAMPLE MEASUREMENT xxxxx xxxxx xxxxx REPORT MG/L Total Suspended Solids (TSS) PERMIT XXX 1 Per REQUIREMENT Daily Max. Year Grab XXXXX XXXXX XXXXX XXXXX SAMPLE MEASUREMENT xxxxx xxxxx xxxxx xxxxx PERMIT REPORT MG/L 1 Per Total Kjeldahl Nitrogen (TKN) xxx REQUIREMENT Daily Max. Year Grab xxxxx xxxxx xxxxx xxxxx SAMPLE MEASUREMENT XXXXX XXXXX XXXXX XXXXX PERMIT REPORT MG/L 1 Per **Total Phosphorus** XXX REQUIREMENT xxxxx xxxxx xxxxx xxxxx Daily Max. Year Grab SAMPLE MEASUREMENT xxxxx xxxxx xxxxx xxxxx PERMIT REPORT MG/L 1 Per Iron (Dissolved) REQUIREMENT Daily Max. Grab xxxxx xxxxx xxxxx xxxxx Year I CERTIFY UNDER PENALTY OF LAW THAT I HAVE PERSONALLY EXAMINED AND AM NAME/TITLE PRINCIPAL EXECUTIVE OFFICER TELEPHONE DATE FAMILIAR WITH THE INFORMATION SUBMITTED HEREIN AND BASED ON MY INQUIRY OF THOSE INDIVIDUALS IMMEDIATELY RESPONSIBLE FOR OBTAINING THE INFORMATION, I BELIEVE THE SUBMITTED INFORMATION IS TRUE, ACCURATE AND COMPLETE. I AM AWARE THAT THERE ARE SIGNIFICANT PENALTIES FOR SUBMITTING FALSE INFORMATION INCLUDING THE POSSIBILITY OF FINE AND IMPRISONMENT. SEE 18 USC \$1001 AND 33 USC §1319 (Penalties under these statutes may include fines up to \$10,000 and or maximum imprisonment SIGNATURE OF PRINCIPAL EXECUTIVE AREA NUMBER YEAR DAY TYPED OR PRINTED OFFICER OR AUTHORIZED AGENT of between 6 months and 5 years.) CODE

(REPLACES EPA FORM T-40 WHICH MAY NOT BE USED.)

COMMENT AND EXPLANATION OF ANY VIOLATIONS (Reference all attachments here)

EPA form 3320-1 (Rev. 10-79)

Facility Name/Location if different)

#### NATIONAL POLLUTANT DISCHARGE ELIMINATION SYSTEM (NPDES)

#### DISCHARGE MONITORING REPORT (DMR)

(2-16) PA-0026042 A-1 PERMIT NUMBER (17-19) 008 DISCHARGE NUMBER Form Approved.

OMB No. 2040-0004

Approval expires 6-30-88

Permit Effective Date: January 1, 2013

Permit Expiration Date: November 30, 2013

## NAME City of Bethlehem ADDRESS 10 East Church Street Bethlehem, PA 18018 FACILITY Stormwater Outfall LOCATION City of Bethlehem, Northampton County FROM

MONITORING PERIOD									
YEAR	МО	DAY		YEAR	МО	DAY			
			ТО						
(20-21)	(22-23)	(24-25)	4	(26-27)	(28-29)	(30-31)			

			(20-21) (22-23)	(24-25)	. , .	3-29) (30-31)	NOTE: Read instr	uctions befor	re completii			
PARAMETER		(3 Card Only) Q (46-53)	UANTITY OR LOADIN (54-61)	G	(4 Card Only) (38-45)	QUALITY OR CON (46-53)	CENTRATION (54-61)		NO.	FREQUENCY OF	SAM	MPLE
(32-37)		AVERAGE	MAXIMUM	UNITS	MINIMUM	AVERAGE	MAXIMUM	UNITS	EX (62-63)	ANALYSIS (64-68)	TY (69-	YPE - <i>70)</i>
C-Biochemical Oxygen	SAMPLE MEASUREMENT	xxxxx	xxxxx		xxxxx	xxxxx						
Demand (5-Day)	PERMIT REQUIREMENT	xxxxx	xxxxx	XXX	xxxxx	xxxxx	REPORT Daily Max.	MG/L		1 Per Year	1 Grab	
	SAMPLE MEASUREMENT	xxxxx	xxxxx		xxxxx	xxxxx	PEROPE	100		1.5		
Chemical Oxygen Demand	PERMIT REQUIREMENT	xxxxx	xxxxx	XXX	xxxxx	xxxxx	REPORT Daily Max.	MG/L		1 Per Year	1 Grab	
Oil and Grease	SAMPLE MEASUREMENT PERMIT	xxxxx	xxxxx	xxx	xxxxx	xxxxx	REPORT	MG/L		1 Per	1	
On and Orease	REQUIREMENT SAMPLE	xxxxx	xxxxx	***	xxxxx	xxxxx	Daily Max.	WIG/L		Year	Grab	
рН	MEASUREMENT PERMIT	xxxxx	xxxxx	xxx	xxxxx	xxxxx	REPORT	Std.		1 Per	1	
	REQUIREMENT SAMPLE	xxxxx	XXXXX		xxxxx	xxxxx	Daily Max.	Unit		Year	Grab	
Total Suspended Solids (TSS)	MEASUREMENT PERMIT	XXXXX	XXXXX	xxx	XXXXX	XXXXX	REPORT	MG/L		1 Per	1	
	REQUIREMENT SAMPLE MEASUREMENT	XXXXX	XXXXX		XXXXX	XXXXX	Daily Max.			Year	Grab	
Total Kjeldahl Nitrogen (TKN)	PERMIT REQUIREMENT	xxxxx	XXXXX	xxx	xxxxx	xxxxx	REPORT Daily Max.	MG/L		1 Per Year	1 Grab	
	SAMPLE MEASUREMENT	XXXXX	XXXXX		XXXXX	XXXXX	Dully Man			7 000	Gruo	
Total Phosphorus	PERMIT REQUIREMENT	xxxxx	xxxxx	xxx	xxxxx	xxxxx	REPORT Daily Max.	MG/L		1 Per Year	1 Grab	
	SAMPLE MEASUREMENT	xxxxx	xxxxx		xxxxx	xxxxx						
Iron (Dissolved)	PERMIT REQUIREMENT	xxxxx	xxxxx	xxx	xxxxx	xxxxx	REPORT Daily Max.	MG/L		1 Per Year	1 Grab	
NAME/TITLE PRINCIPAL EXECUTIVE OF	NAME/TITLE PRINCIPAL EXECUTIVE OFFICER  I CERTIFY UNDER PENALTY OF LAW THAT I HAVE PERSONALLY EXAMINE FAMILIAR WITH THE INFORMATION SUBMITTED HEREIN AND BASED ON M							TEL	EPHONE		DATE	
	BELIEVE THAT TH	E THE SUBMITTED INFOR HERE ARE SIGNIFICANT I	ATELY RESPONSIBLE FOR MATION IS TRUE, ACCUR PENALTIES FOR SUBMITT! FINE AND IMPRISONMEN	ATE AND COMI NG FALSE INFO	PLETE. I AM AWARE ORMATION							
TYPED OR PRINTED		1319 (Penalties under these n 6 months and 5 years.)	statutes may include fines up t	o \$10,000 and or	maximum imprisonment		NCIPAL EXECUTIVE THORIZED AGENT	AREA CODE	NUMBE	R YEAR	МО	DAY

COMMENT AND EXPLANATION OF ANY VIOLATIONS (Reference all attachments here)

Facility Name/Location if different)

#### $NATIONAL\ POLLUTANT\ DISCHARGE\ ELIMINATION\ SYSTEM\ (NPDES)$

#### DISCHARGE MONITORING REPORT (DMR)

(2-16) PA-0026042 A-1 PERMIT NUMBER (17-19) 009 DISCHARGE NUMBER Form Approved.

OMB No. 2040-0004

Approval expires 6-30-88

Permit Effective Date: January 1, 2013

Permit Expiration Date: November 30, 2013

## NAME City of Bethlehem ADDRESS 10 East Church Street Bethlehem, PA 18018 FACILITY Stormwater Outfall LOCATION City of Bethlehem, Northampton County FROM

MONITORING PERIOD									
YEAR	МО	DAY		YEAR	МО	DAY			
			ТО						
(20-21)	(22-23)	(24-25)		(26-27)	(28-29)	(30-31)			

			(20-21) (22-23)	(24-25)	(26-27) (28	3-29) (30-31)	NOTE: Read instru	ictions befor	e completii			
DADAMETER		(3 Card Only) Q (46-53)	UANTITY OR LOADIN (54-61)	G	(4 Card Only) (38-45)	QUALITY OR CON (46-53)	CENTRATION (54-61)		NO.	FREQUENCY OF	SAMP	DI E
<b>PARAMETER</b> (32-37)	$\times$	AVERAGE	MAXIMUM	UNITS	MINIMUM	AVERAGE	MAXIMUM	UNITS	EX	ANALYSIS	TYPI	Έ
C-Biochemical Oxygen	SAMPLE MEASUREMENT	xxxxx	xxxxx		xxxxx	xxxxx			(62-63)	(64-68)	(69-70	<u>")                                    </u>
Demand (5-Day)	PERMIT REQUIREMENT	XXXXX	xxxxx	xxx	xxxxx	xxxxx	REPORT Daily Max.	MG/L		1 Per Year	1 Grab	
	SAMPLE MEASUREMENT	xxxxx	xxxxx		xxxxx	xxxxx	·					
Chemical Oxygen Demand	PERMIT REQUIREMENT	xxxxx	xxxxx	XXX	xxxxx	xxxxx	REPORT Daily Max.	MG/L		1 Per Year	1 Grab	
0.1 10	SAMPLE MEASUREMENT PERMIT	xxxxx	xxxxx		xxxxx	xxxxx	REPORT	MG/L		1 Per	1	
Oil and Grease	REQUIREMENT SAMPLE	xxxxx	xxxxx	XXX	xxxxx	xxxxx	Daily Max.	MG/L		Year	I Grab	
Н	MEASUREMENT PERMIT	xxxxx	xxxxx	xxx	xxxxx	xxxxx	REPORT	Std.		1 Per	1	
	REQUIREMENT SAMPLE	xxxxx	xxxxx		xxxxx	xxxxx	Daily Max.	Unit		Year	Grab	
Total Suspended Solids (TSS)	MEASUREMENT PERMIT	XXXXX	XXXXX	xxx	XXXXX	XXXXX	REPORT	MG/L		1 Per	1	
	REQUIREMENT SAMPLE MEASUREMENT	XXXXX	xxxxx		XXXXX	xxxxx	Daily Max.			Year	Grab	
Total Kjeldahl Nitrogen (TKN)	PERMIT REQUIREMENT	xxxxx	xxxxx	xxx	xxxxx	xxxxx	REPORT Daily Max.	MG/L		1 Per Year	1 Grab	
	SAMPLE MEASUREMENT	xxxxx	xxxxx		xxxxx	xxxxx	·					
Total Phosphorus	PERMIT REQUIREMENT	xxxxx	xxxxx	XXX	xxxxx	xxxxx	REPORT Daily Max.	MG/L		1 Per Year	1 Grab	
I (D: 1 1)	SAMPLE MEASUREMENT PERMIT	xxxxx	xxxxx	xxx	xxxxx	xxxxx	REPORT	MG/L		1 Per	1	_
Iron (Dissolved)	REQUIREMENT	xxxxx	xxxxx	XXX	xxxxx	xxxxx	Daily Max.	MG/L		Year	Grab	
IAME/TITLE PRINCIPAL EXECUTIVE OFFICER  I CERTIFY UNDER PENALTY OF LAW THAT I HAVE PERSONALLY EX FAMILIAR WITH THE INFORMATION SUBMITTED HEREIN AND BASE								TELI	EPHONE		DATE	
	BELIEVE THAT TH	THE SUBMITTED INFOR IERE ARE SIGNIFICANT P	ATELY RESPONSIBLE FOR MATION IS TRUE, ACCUR. PENALTIES FOR SUBMITTI	ATE AND COMI NG FALSE INFO	PLETE. I AM AWARE ORMATION							
TYPED OR PRINTED	33 USC §		FINE AND IMPRISONMEN statutes may include fines up to			SIGNATURE OF PRI	NCIPAL EXECUTIVE THORIZED AGENT	AREA CODE	NUMBE	R YEAR	MO	DAY

COMMENT AND EXPLANATION OF ANY VIOLATIONS (Reference all attachments here)

Facility Name/Location if different)

#### NATIONAL POLLUTANT DISCHARGE ELIMINATION SYSTEM (NPDES)

#### DISCHARGE MONITORING REPORT (DMR)

(2-16)PA-0026042 A-1 PERMIT NUMBER

(17-19)010 DISCHARGE NUMBER

Form Approved. OMB No. 2040-0004 Approval expires 6-30-88

Permit Effective Date: January 1, 2013

Permit Expiration Date: November 30, 2013

#### City of Bethlehem NAME 10 East Church Street ADDRESS Bethlehem, PA 18018 Stormwater Outfall FACILITY LOCATION City of Bethlehem, Northampton County FROM

MONITORING PERIOD									
YEAR	МО	DAY		YEAR	МО	DAY			
			ТО						
(20-21)	(22-23)	(24-25)	_	(26-27)	(28-29)	(30-31)			

		(20-21) (22-23)	(24-25)	(26-27) (28	3-29) (30-31)	NOTE: Read instr	uctions befor	re completi	ng this form.	
			G	(4 Card Only)				NO	FREQUENCY	SAMPLE
$\sim$	` ′	* *		, ,			1			
	AVERAGE	MAXIMUM	UNITS	MINIMUM	AVERAGE	MAXIMUM	UNITS	EX (62-63)	ANALYSIS (64-68)	TYPE (69-70)
SAMPLE MEASUREMENT	xxxxx	xxxxx		xxxxx	xxxxx					
PERMIT			xxx			REPORT	MG/L		1 Per	1
REQUIREMENT	xxxxx	xxxxx		xxxxx	xxxxx	Daily Max.			Year	Grab
MEASUREMENT	xxxxx	xxxxx		xxxxx	xxxxx					
			xxx				MG/L		1 Per	1
	XXXXX	XXXXX		XXXXX	XXXXX	Daily Max.			Year	Grab
MEASUREMENT	xxxxx	xxxxx		xxxxx	xxxxx					
			XXX				MG/L			1
	XXXXX	XXXXX		XXXXX	XXXXX	Daily Max.			Year	Grab
MEASUREMENT	xxxxx	xxxxx		xxxxx	xxxxx					
REQUIREMENT	xxxxx	xxxxx	XXX	xxxxx	xxxxx	REPORT Daily Max.	Std. Unit		1 Per Year	1 Grab
	XXXXX	XXXXX	VVV	XXXXX	XXXXX	DEDODT	MG/I		1 Dar	1
REQUIREMENT	xxxxx	xxxxx	AAA	xxxxx	xxxxx	Daily Max.	WG/L		Year	Grab
SAMPLE MEASUREMENT	xxxxx	xxxxx		xxxxx	xxxxx					
PERMIT			xxx			REPORT	MG/L		1 Per	1
REQUIREMENT	xxxxx	xxxxx		xxxxx	xxxxx	Daily Max.			Year	Grab
SAMPLE MEASUREMENT	xxxxx	xxxxx		xxxxx	xxxxx					
PERMIT			xxx			REPORT	MG/L		1 Per	1
REQUIREMENT	xxxxx	xxxxx		xxxxx	xxxxx	Daily Max.			Year	Grab
MEASUREMENT	xxxxx	xxxxx		xxxxx	xxxxx					
PERMIT			XXX			REPORT	MG/L		1 Per	1
REQUIREMENT	xxxxx	xxxxx		xxxxx	xxxxx	Daily Max.			Year	Grab
							TEL	EPHONE		DATE
			o \$10,000 and or	maximum imprisonment			AREA CODE	NUMBE	ER YEAR	MO DA
	MEASUREMENT PERMIT REQUIREMENT SAMPLE MEASUREMENT PERMIT REQUIREMENT SAMPLE MEASUREMENT PERMIT REQUIREMENT SAMPLE MEASUREMENT PERMIT REQUIREMENT SAMPLE MEASUREMENT PERMIT REQUIREMENT SAMPLE MEASUREMENT PERMIT REQUIREMENT SAMPLE MEASUREMENT PERMIT REQUIREMENT SAMPLE MEASUREMENT PERMIT REQUIREMENT SAMPLE MEASUREMENT PERMIT REQUIREMENT SAMPLE MEASUREMENT PERMIT REQUIREMENT SAMPLE MEASUREMENT PERMIT REQUIREMENT SAMPLE MEASUREMENT PERMIT REQUIREMENT SAMPLE MEASUREMENT PERMIT REQUIREMENT REQUIREMENT REQUIREMENT SAMPLE MEASUREMENT PERMIT REQUIREMENT REQUIREMENT REQUIREMENT REQUIREMENT SAMPLE MEASUREMENT REQUIREMENT REQUIREMENT REQUIREMENT REQUIREMENT SAMPLE MEASUREMENT REQUIREMENT	SAMPLE MEASUREMENT REQUIREMENT SAMPLE MEASUREMENT REQUIREMENT REQUIREMENT SAMPLE MEASUREMENT SAMPLE MEASUREMENT  (3 Card Only) (46-53)  AVERAGE  MAXIMUM  SAMPLE MEASUREMENT REQUIREMENT SAMPLE MEASUREMENT REQUIREMENT REQUIREMENT REQUIREMENT SAMPLE MEASUREMENT REQUIREMENT REQUIREMENT REQUIREMENT SAMPLE MEASUREMENT REQUIREMENT REQUIREMENT REQUIREMENT REQUIREMENT REQUIREMENT REQUIREMENT SAMPLE MEASUREMENT REQUIREMENT RE	Card Only	AVERAGE	(3 Card Only) (46-53) (34-61) (38-45) (46-53) (46-53) (46-53) (46-53) (46-53) (46-53) (46-53) (46-53) (46-53) (46-53) (46-53) (46-53) (46-53) (46-53) (46-53) (46-53) (46-53) (46-53) (46-53) (46-53) (46-53) (46-53) (46-53) (46-53) (46-53) (46-53) (46-53) (46-53) (46-53) (46-53) (46-53) (46-53) (46-53) (46-53) (46-53) (46-53) (46-53) (46-53) (46-53) (46-53) (46-53) (46-53) (46-53) (46-53) (46-53) (46-53) (46-53) (46-53) (46-53) (46-53) (46-53) (46-53) (46-53) (46-53) (46-53) (46-53) (46-53) (46-53) (46-53) (46-53) (46-53) (46-53) (46-53) (46-53) (46-53) (46-53) (46-53) (46-53) (46-53) (46-53) (46-53) (46-53) (46-53) (46-53) (46-53) (46-53) (46-53) (46-53) (46-53) (46-53) (46-53) (46-53) (46-53) (46-53) (46-53) (46-53) (46-53) (46-53) (46-53) (46-53) (46-53) (46-53) (46-53) (46-53) (46-53) (46-53) (46-53) (46-53) (46-53) (46-53) (46-53) (46-53) (46-53) (46-53) (46-53) (46-53) (46-53) (46-53) (46-53) (46-53) (46-53) (46-53) (46-53) (46-53) (46-53) (46-53) (46-53) (46-53) (46-53) (46-53) (46-53) (46-53) (46-53) (46-53) (46-53) (46-53) (46-53) (46-53) (46-53) (46-53) (46-53) (46-53) (46-53) (46-53) (46-53) (46-53) (46-53) (46-53) (46-53) (46-53) (46-53) (46-53) (46-53) (46-53) (46-53) (46-53) (46-53) (46-53) (46-53) (46-53) (46-53) (46-53) (46-53) (46-53) (46-53) (46-53) (46-53) (46-53) (46-53) (46-53) (46-53) (46-53) (46-53) (46-53) (46-53) (46-53) (46-53) (46-53) (46-53) (46-53) (46-53) (46-53) (46-53) (46-53) (46-53) (46-53) (46-53) (46-53) (46-53) (46-53) (46-53) (46-53) (46-53) (46-53) (46-53) (46-53) (46-53) (46-53) (46-53) (46-53) (46-53) (46-53) (46-53) (46-53) (46-53) (46-53) (46-53) (46-53) (46-53) (46-53) (46-53) (46-53) (46-53) (46-53) (46-53) (46-53) (46-53) (46-53) (46-53) (46-53) (46-53) (46-53) (46-53) (46-53) (46-53) (46-53) (46-53) (46-53) (46-53) (46-53) (46-53) (46-53) (46-53) (46-53) (46-53) (46-53) (46-53) (46-53) (46-53) (46-53) (46-53) (46-53) (46-53) (46-53) (46-53) (46-53) (46-53) (46-53) (46-53) (46-53) (46-53) (46-53) (46-53) (46-53) (46-53) (46-53) (46-53) (46-53) (46-53) (46-53) (46-53)	(3 Card Only)   QUANTITY OR LOADING   (4 Card Only)   (38-45)   QUALITY OR CONCENTRATION   (46-53)   (54-61)   AVERAGE   MAXIMUM   UNITS   MINIMUM   AVERAGE   MAXIMUM	Company   Quantity or Loading   (4 Cond Only)   (46-53)   (46-53)   (46-53)   (46-53)   (46-53)   (46-53)   (46-53)   (46-53)   (46-53)   (46-53)   (46-53)   (46-53)   (46-53)   (46-53)   (46-53)   (46-53)   (46-53)   (46-53)   (46-53)   (46-53)   (46-53)   (46-53)   (46-53)   (46-53)   (46-53)   (46-53)   (46-53)   (46-53)   (46-53)   (46-53)   (46-53)   (46-53)   (46-53)   (46-53)   (46-53)   (46-53)   (46-53)   (46-53)   (46-53)   (46-53)   (46-53)   (46-53)   (46-53)   (46-53)   (46-53)   (46-53)   (46-53)   (46-53)   (46-53)   (46-53)   (46-53)   (46-53)   (46-53)   (46-53)   (46-53)   (46-53)   (46-53)   (46-53)   (46-53)   (46-53)   (46-53)   (46-53)   (46-53)   (46-53)   (46-53)   (46-53)   (46-53)   (46-53)   (46-53)   (46-53)   (46-53)   (46-53)   (46-53)   (46-53)   (46-53)   (46-53)   (46-53)   (46-53)   (46-53)   (46-53)   (46-53)   (46-53)   (46-53)   (46-53)   (46-53)   (46-53)   (46-53)   (46-53)   (46-53)   (46-53)   (46-53)   (46-53)   (46-53)   (46-53)   (46-53)   (46-53)   (46-53)   (46-53)   (46-53)   (46-53)   (46-53)   (46-53)   (46-53)   (46-53)   (46-53)   (46-53)   (46-53)   (46-53)   (46-53)   (46-53)   (46-53)   (46-53)   (46-53)   (46-53)   (46-53)   (46-53)   (46-53)   (46-53)   (46-53)   (46-53)   (46-53)   (46-53)   (46-53)   (46-53)   (46-53)   (46-53)   (46-53)   (46-53)   (46-53)   (46-53)   (46-53)   (46-53)   (46-53)   (46-53)   (46-53)   (46-53)   (46-53)   (46-53)   (46-53)   (46-53)   (46-53)   (46-53)   (46-53)   (46-53)   (46-53)   (46-53)   (46-53)   (46-53)   (46-53)   (46-53)   (46-53)   (46-53)   (46-53)   (46-53)   (46-53)   (46-53)   (46-53)   (46-53)   (46-53)   (46-53)   (46-53)   (46-53)   (46-53)   (46-53)   (46-53)   (46-53)   (46-53)   (46-53)   (46-53)   (46-53)   (46-53)   (46-53)   (46-53)   (46-53)   (46-53)   (46-53)   (46-53)   (46-53)   (46-53)   (46-53)   (46-53)   (46-53)   (46-53)   (46-53)   (46-53)   (46-53)   (46-53)   (46-53)   (46-53)   (46-53)   (46-53)   (46-53)   (46-53)   (46-53)   (46-53)   (46-53)   (46-53)   (46-53)   (46-53)   (46-53	Commons	(3 Card Only)   QUANTITY OR LOADING   (4 Card Only)   QUALITY OR CONCENTRATION   FREQUENCY   (65-3)   (54-6)   NO.	

(REPLACES EPA FORM T-40 WHICH MAY NOT BE USED.)

COMMENT AND EXPLANATION OF ANY VIOLATIONS (Reference all attachments here)

EPA form 3320-1 (Rev. 10-79)

Facility Name/Location if different)

#### NATIONAL POLLUTANT DISCHARGE ELIMINATION SYSTEM (NPDES)

#### DISCHARGE MONITORING REPORT (DMR)

(2-16) PA-0026042 A-1 PERMIT NUMBER 011 DISCHARGE NUMBER Form Approved.

OMB No. 2040-0004

Approval expires 6-30-88

Permit Effective Date: January 1, 2013

Permit Expiration Date: November 30, 2013

# NAME City of Bethlehem ADDRESS 10 East Church Street Bethlehem, PA 18018 FACILITY Stormwater Outfall LOCATION City of Bethlehem, Northampton County FROM

MONITORING PERIOD									
YEAR	МО	DAY		YEAR	МО	DAY			
			ТО						
(20-21)	(22-23)	(24-25)	•	(26-27)	(28-29)	(30-31)			

			(20-21) (22-23)	(24-25)	(26-27) (28	R-29) (30-31)	NOTE: Read instr	uctions befor	re completi	ng this form.	
7.7.7.7			UANTITY OR LOADIN	G	(4 Card Only)	QUALITY OR CON			270	FREQUENCY	CAMPLE
PARAMETER		(46-53)	(54-61)		(38-45)	(46-53)	(54-61)		NO.	OF	SAMPLE
(32-37)		AVERAGE	MAXIMUM	UNITS	MINIMUM	AVERAGE	MAXIMUM	UNITS	EX (62-63)	ANALYSIS (64-68)	TYPE (69-70)
C-Biochemical Oxygen	SAMPLE MEASUREMENT	xxxxx	xxxxx		xxxxx	xxxxx					
Demand (5-Day)	PERMIT REQUIREMENT	xxxxx	xxxxx	xxx	xxxxx	xxxxx	REPORT Daily Max.	MG/L		1 Per Year	1 Grab
	SAMPLE MEASUREMENT	xxxxx	xxxxx		xxxxx	xxxxx	·				
Chemical Oxygen Demand	PERMIT REQUIREMENT	xxxxx	xxxxx	xxx	xxxxx	xxxxx	REPORT Daily Max.	MG/L		1 Per Year	1 Grab
	SAMPLE MEASUREMENT	xxxxx	xxxxx		xxxxx	xxxxx	·				
Oil and Grease	PERMIT REQUIREMENT	xxxxx	xxxxx	xxx	xxxxx	xxxxx	REPORT Daily Max.	MG/L		1 Per Year	1 Grab
	SAMPLE MEASUREMENT	xxxxx	xxxxx		xxxxx	xxxxx					
рН	PERMIT REQUIREMENT	xxxxx	xxxxx	xxx	xxxxx	xxxxx	REPORT Daily Max.	Std. Unit		1 Per Year	1 Grab
	SAMPLE MEASUREMENT	xxxxx	xxxxx		xxxxx	xxxxx	DEDODE	NO.		1.0	,
Total Suspended Solids (TSS)	PERMIT REQUIREMENT	xxxxx	xxxxx	xxx	xxxxx	xxxxx	REPORT Daily Max.	MG/L		1 Per Year	1 Grab
	SAMPLE MEASUREMENT	xxxxx	xxxxx		xxxxx	xxxxx	PEROPE	100			,
Total Kjeldahl Nitrogen (TKN)	PERMIT REQUIREMENT	xxxxx	xxxxx	XXX	xxxxx	xxxxx	REPORT Daily Max.	MG/L		1 Per Year	1 Grab
	SAMPLE MEASUREMENT	xxxxx	xxxxx		xxxxx	xxxxx	PERCE	100		1.7	
Total Phosphorus	PERMIT REQUIREMENT	xxxxx	xxxxx	xxx	xxxxx	xxxxx	REPORT Daily Max.	MG/L		1 Per Year	1 Grab
	SAMPLE MEASUREMENT	xxxxx	xxxxx	_	xxxxx	xxxxx	DEDODE	NG#		1.0	
Iron (Dissolved)	PERMIT REQUIREMENT	xxxxx	xxxxx	xxx	xxxxx	xxxxx	REPORT Daily Max.	MG/L		1 Per Year	1 Grab
NAME/TITLE PRINCIPAL EXECUTIVE OFF	AME/TITLE PRINCIPAL EXECUTIVE OFFICER  I CERTIFY UNDER PENALTY OF LAW THAT I HAVE PERSONALLY EXAMPLE FAMILIAR WITH THE INFORMATION SUBMITTED HEREIN AND BASED OF THE INFORMATION SUBMITTED HEREIN AND BASED OF THE INFORMATION SUBMITTED HEREIN AND BASED OF THE INFORMATION SUBMITTED HEREIN AND BASED OF THE INFORMATION SUBMITTED HEREIN AND BASED OF THE INFORMATION SUBMITTED HEREIN AND BASED OF THE INFORMATION SUBMITTED HEREIN AND BASED OF THE INFORMATION SUBMITTED HEREIN AND BASED OF THE INFORMATION SUBMITTED HEREIN AND BASED OF THE INFORMATION SUBMITTED HEREIN AND BASED OF THE INFORMATION SUBMITTED HEREIN AND BASED OF THE INFORMATION SUBMITTED HEREIN AND BASED OF THE INFORMATION SUBMITTED HEREIN AND BASED OF THE INFORMATION SUBMITTED HEREIN AND BASED OF THE INFORMATION SUBMITTED HEREIN AND BASED OF THE INFORMATION SUBMITTED HEREIN AND BASED OF THE INFORMATION SUBMITTED HEREIN AND BASED OF THE INFORMATION SUBMITTED HEREIN AND BASED OF THE INFORMATION SUBMITTED HEREIN AND BASED OF THE INFORMATION SUBMITTED HEREIN AND BASED OF THE INFORMATION SUBMITTED HEREIN AND BASED OF THE INFORMATION SUBMITTED HEREIN SUBMITTED HERE							TEL	EPHONE		DATE
	BELIEVE THAT TH	E THE SUBMITTED INFOR HERE ARE SIGNIFICANT P	ATELY RESPONSIBLE FOR MATION IS TRUE, ACCUR PENALTIES FOR SUBMITTI FINE AND IMPRISONMEN	ATE AND COMI	PLETE. I AM AWARE ORMATION						
TYPED OR PRINTED	INCLUDING THE POSSIBILITY OF FINE AND IMPRISONMENT. SEE 18 US  33 USC §1319 (Penalties under these statutes may include fines up to \$10,000 and of between 6 months and 5 years.)						NCIPAL EXECUTIVE THORIZED AGENT	AREA CODE	NUMBE	R YEAR	MO DA

COMMENT AND EXPLANATION OF ANY VIOLATIONS (Reference all attachments here)

City of Bethlehem

10 East Church Street

Bethlehem, PA 18018

Combined Sewer Overflow Outfall

City of Bethlehem, Northampton County

Facility Name/Location if different)

NAME

ADDRESS

**FACILITY** 

LOCATION

### NATIONAL POLLUTANT DISCHARGE ELIMINATION SYSTEM (NPDES) DISCHARGE MONITORING REPORT (DMR)

DISCHARGE MONITORING REPORT (D -16) (17-19)

PA-0026042 A-1
PERMIT NUMBER

FROM

012 DISCHARGE NUMBER Form Approved.

OMB No. 2040-0004

Approval expires 9-30-85

Permit Effective Date: January 1, 2013

Permit Expiration Date: November 30, 2013

	MONITORING PERIOD											
	YEAR	МО	DAY		YEAR	МО	DAY					
M				ТО								

			(20-21) (22-23)	(24-25)		3-29) (30-31)	NOTE: Read instr	uctions befor	re completi		
PARAMETER		(3 Card Only) QU (46-53)	JANTITY OR LOADIN (54-61)	G	(4 Card Only) (38-45)	QUANTITY OR CO (46-53)	NCENTRATION (54-61)		NO.	FREQUENCY OF	SAMPLE
(32-37)		AVERAGE	MAXIMUM	UNITS	MINIMUM	AVERAGE	MAXIMUM	UNITS	EX (62-63)	ANALYSIS (64-68)	TYPE (69-70)
	SAMPLE MEASUREMENT				*****	*****	*****				
Flow	PERMIT REQUIREMENT	Report 30 Day Avg	Report Daily Max	Mgd	*****	*****	*****	****		Continuous	Recording Instr.
	SAMPLE MEASUREMENT	*****	*****		*****		*****				
CBOD <sub>5</sub>	PERMIT REQUIREMENT	*****	*****	***	*****	Mon. & Rep. 30 Day Avg	*****	Mg/L		Daily	Grab
	SAMPLE MEASUREMENT	*****	*****		*****	J. J. J. B.	*****	8			
Total Suspended Solids	PERMIT REQUIREMENT	*****	*****	***	*****	Mon. & Rep. 30 Day Avg	*****	Mg/L		Daily	Grab
	SAMPLE MEASUREMENT	*****	*****		*****		*****				
Fecal Coliform	PERMIT REQUIREMENT	*****	*****	***	*****	Mon. & Rep. 30 Day Avg	*****	#/100 ML		Daily	Grab
	SAMPLE MEASUREMENT	*****	*****			*****					
pН	PERMIT REQUIREMENT	*****	*****	***	Mon. & Rep. Inst. Min.	*****	Mon. & Rep. Inst. Max.	Std. Units		Daily	Grab
	SAMPLE MEASUREMENT										
	PERMIT REQUIREMENT										
	SAMPLE MEASUREMENT										
	PERMIT REQUIREMENT										
NAME/TITLE PRINCIPAL EXECUTIVE OFFICE	AME/TITLE PRINCIPAL EXECUTIVE OFFICER  I CERTIFY UNDER PENALTY OF LAW THAT I HAVE PERSONALLY EXAMINED FAMILIAR WITH THE INFORMATION SUBMITTED HEREIN AND BASED ON M						TELE	PHONE		DATE	
	OF THOSE INDIVIDUALS IMMEDIATELY RESPONSIBLE FOR OBTAINING T BELIEVE THE SUBMITTED INFORMATION IS TRUE, ACCURATE AND COM THAT THERE ARE SIGNIFICANT PENALTIES FOR SUBMITTING FALSE INF		THE INFORMATION, I PLETE. I AM AWARE			ı					
TYPED OR PRINTED	INCLUI 33 USC	DING THE POSSIBILITY OF I	FINE AND IMPRISONMEN	NALTIES FOR SUBMITTING FALSE INFORMATION  NE AND IMPRISONMENT. SEE 18 USC §1001 AND  tutes may include fines up to \$10,000 and or maximum imprisonment		SIGNATURE OF PRIN	NCIPAL EXECUTIVE	AREA CODE	NUMBER	R YEAR	MO DA

#### Discharge Monitoring Report (DMR) for **Combined Sewer Overflows**

Month:
Prepared By:
Signature/Date:
Title/Position:
NPDES #

DATE	FLOW (mg)*	DURATION (Hours)	CAUSE	COMMENTS (Rainfall, Intensity, etc.)

Use one report form each month for each monitored overflow point; use separate sheets for additional comments or narrative explanations.


<sup>\*</sup>Identify the method used to determine overflow volumes, (for example, 10 MG C):

O = Observed duration and rate of flow to approximate overflow volume.

C = Calculated overflow volume utilizing a model or empirical analysis.

M = Measured overflow volume from data collected by a calibrated flow monitor.

## Appendix D Aerial Photograph of Existing WWTP



- 1 Screening, Grit Removal
- 6 Pump Station No.1
- 11 Sludge Thickener
- 2 Raw Sewage Pump Station
- 7 Trickling Filters
- 12 Sludge Thickener Building
- 3 Primary Clarifiers
- 8 Final Clarifiers
- 13 Digesters
- 4 Aeration Tanks
- 9 Chlorine Contact Tanks
- 14 Dewatering Building
- 5 Intermediate Clarifiers
- 10 Effluent Pump Station

## Appendix E

WQM Permit No. 4818402-Amendment No. 1 (A-1)

#### 3850-PM-BCW0015d 3/2016 Permit



## COMMONWEALTH OF PENNSYLVANIA DEPARTMENT OF ENVIRONMENTAL PROTECTION BUREAU OF CLEAN WATER

PERMIT NO. <u>4818402</u>

AMENDMENT NO. 1

**APS ID.** <u>970390</u>

AUTH. ID. 1386846

## WATER QUALITY MANAGEMENT PERMIT

A.	PERMITTEE (Name and Address): City of Bethlehem 10 East Church Street Bethlehem, PA_18018	CLIENT ID#: <b>74720</b>		B. PROJECT/FACILITY (Nam City of Bethlehem WWTP	,		
C.	LOCATION (Municipality, County):  Bethlehem City, Northampton County			SITE ID#: <b>443353</b>			
D.	This permit/amendment approves the construction/modification/operation of sewage facilities consisting of:						
Inst	allation of chemically enhanced primar	y treatment at the WWTP. Compon	ents of th	ne new system include:			
<ul> <li>12,500-gallon bulk Polyaluminum Chloride storage tank and feed pumps/piping</li> <li>Rail-mounted chemical induction mixing pump at control box #1</li> <li>Two 275-gallon liquid 30% charge anionic polymer storage totes and feed pumps/piping</li> <li>New polymer building</li> <li>New concrete pad, spill containment wall and sump pumps</li> <li>Emergency eyewash and shower in outdoor shed</li> <li>Upgrades to the process control system</li> </ul>							
Pur	np Stations:	Manure Storage:		Sewage Treatment Facility:			
Design Capacity: GPM Volume: MG			Annual Average Flow:	20.0	MGD		
		Freeboard:inches		Design Hydraulic Capacity:	20.0	MGD	
				Design Organic Capacity:	39,365	lbs/day	
E.	APPROVAL GRANTED BY THIS PE	PPROVAL GRANTED BY THIS PERMIT IS SUBJECT TO THE FOLLOWING:					
1.	<b>Amendments:</b> All construction, operations and procedures shall be in accordance with the Water Quality Management Permit Amendment application dated <u>March 4, 2022</u> and its supporting documentation and addendums dated <u>N/A</u> , which are hereby made a part of this amendment.						
	Except for any herein approved modifications, all terms, conditions, supporting documentation and addendums approved under Water Quality Management Permit No. <u>4818402</u> dated <u>November 30, 2018</u> shall remain in effect.						
2.	Permit Conditions Relating to Sewerage are attached and made part of this permit.						
3.	Special Condition <u>A</u> is attached and made part of this permit.						
F.	THE AUTHORITY GRANTED BY THIS PERMIT IS SUBJECT TO THE FOLLOWING FURTHER QUALIFICATIONS:						
1.	If there is a conflict between the application or its supporting documents and amendments and the attached conditions, the attached conditions shall apply.						
2.	Failure to comply with the rules and regulations of DEP or with the terms or conditions of this permit shall void the authority given to the permittee by the issuance of this permit.						
3.	This permit is issued pursuant to the shall not relieve the permittee of any		1937, P.L	. 1987, as amended 35 P.S. §69	1.1 et seq.	ssuance of this permit	
	PERMIT ISSUED:		BY:	8 R Patel			
April 28, 2022			TITLE:	Bharat Patel, P.E. Environmental Program Manager Northeast Regional Office			

3850-PM-BCW0015a Rev. 12/2019 Conditions Sewerage



## COMMONWEALTH OF PENNSYLVANIA DEPARTMENT OF ENVIRONMENTAL PROTECTION BUREAU OF POINT AND NON-POINT SOURCE MANAGEMENT

#### PERMIT CONDITIONS RELATING TO SEWERAGE

For use in Water Quality Management Permits

(Check boxes that apply)

#### General

- 1. The Department of Environmental Protection (DEP) considers the licensed Professional Engineer whose seal is affixed to the design documents to be fully responsible for the adequacy of all aspects of the facility design.
- 2. The permittee shall adopt and enforce an ordinance requiring the abandonment of privies, cesspools or similar receptacles for human waste and onlot sewage disposal systems on the premises of occupied structures accessible to public sewers. All such structures must be connected to the public sewers.
- 3. The outfall sewer or drain shall be extended to the low water mark of the receiving body of water. Where necessary to ensure proper mixing and waste assimilation, an outfall sewer or drain may be extended with appurtenances below the low water mark and into the bed of a navigable stream provided that the permittee has secured an easement, right-of-way, license or lease from DEP in accordance with Section 15 of the Dam Safety and Encroachments Act, the Act of November 26, 1978, P.L. 1375, as amended.
- 4. The approval is specifically made contingent on the permittee acquiring all necessary property rights, by easement or otherwise, providing for the satisfactory construction, operation, maintenance and replacement of all sewers or sewerage structures in, along or across private property with full rights of ingress, egress and regress.
- 6. The approval of the plans, and the authority granted in this permit, if not specifically extended, shall cease and be null and void 5 years from the issuance date of this permit unless construction or modification of the facilities covered by this permit has begun on or before the fifth anniversary of the permit date.
- 7. If, at any time, the sewerage facilities covered by this permit create a public nuisance, including but not limited to, causing malodors or causing environmental harm to waters of the Commonwealth, DEP may require the permittee to adopt appropriate remedial measures to abate the nuisance or harm.
- 8. If, after the issuance of this permit, DEP approves a municipal sewage facilities official plan or an amendment to an official plan under Act 537 (Pennsylvania Sewage Facilities Act, the Act of January 24, 1966, P.L. 1535 as amended) in which sewage from the herein approved facilities will be treated and disposed of at other planned facilities, the permittee shall, upon notification from the municipality or DEP, provide for the conveyance of its sewage to the planned facilities, abandon use and decommission the herein approved facilities including the proper disposal of solids, and notify DEP accordingly. The permittee shall adhere to schedules in the approved official plan, amendments to the plan, or other agreements between the permittee and municipality. This permit shall then, upon notice from DEP, terminate and become null and void and shall be relinquished to DEP.
- 9. This permit does not relieve the permittee of its obligations to comply with all federal, interstate, state or local laws, ordinances and regulations applicable to the sewerage facilities.
- 10. This permit does not give any real or personal property rights or grant any exclusive privileges, nor shall it be construed to grant or confirm any right, easement or interest in, on, to or over any lands which belong to the Commonwealth.
- 11. The authority granted by this permit is subject to all effluent requirements, monitoring requirements and other conditions as set forth in the NPDES Permit and all subsequent amendments and renewals. No discharge is authorized from these facilities unless approved by an NPDES Permit.

#### Construction

12. This permit is issued under the authorization of The Clean Streams Law and 25 Pa. Code Chapter 91. The permittee shall obtain all necessary permits, approvals and/or registrations under 25 Pa. Code Chapters 102, 105 and 106 prior to commencing construction of the facilities authorized by this permit, as applicable. The permittee should contact the DEP office that issued this permit if there are any questions concerning the applicability of additional permits.

Permit No. 4818402 A-1

- ☐ 13. The facilities shall be constructed under the supervision of a Pennsylvania licensed Professional Engineer in accordance with the approved reports, plans and specifications.
- 14. A Pennsylvania licensed Professional Engineer shall certify that construction of the permitted facilities was completed in accordance with the application and design plans submitted to DEP, using the "Post Construction Certification" form (3800-PM-WSFR0179a). It is the permittee's responsibility to ensure that a Professional Engineer is on-site to provide the necessary oversight and/or inspections to certify the facilities. The certification must be submitted to DEP before the facility is placed in operation. As-built drawings, photographs (if available) and a description of all deviations from the application and design plans must be submitted to DEP within 30 days of certification.
- Manhole inverts shall be formed to facilitate the flow of the sewage and to prevent the stranding of sewage solids. The manhole structure shall be built to prevent undue infiltration, entrance of street wash or grit and provide safe access to facilitate manhole maintenance activities.
- 16. The local Waterways Conservation Officer of the Pennsylvania Fish and Boat Commission (PFBC) shall be notified when the construction of any stream crossing and/or outfall is started and completed. A written permit must be secured from the PFBC if the use of explosives in any waterways is required and the permittee shall notify the local Waterways Conservation Officer when explosives are to be used.

#### **Operation and Maintenance**

- 18. The sewers shall have adequate foundation support as soil conditions require. Trenches shall be back-filled to ensure that sewers will have proper structural stability, with minimum settling and adequate protection against breakage. Concrete used in connection with these sewers shall be protected from damage by water, freezing, drying or other harmful conditions until cured.
- 19. Stormwater from roofs, foundation drains, basement drains or other sources shall not be admitted directly to the sanitary sewers.
- 20. The approved sewers shall be maintained in good condition, kept free of deposits by flushing or other cleaning methods and repaired when necessary.
- 21. The sewerage facilities shall be properly operated and maintained to perform as designed.
- 22. The attention of the permittee is called to the highly explosive nature of certain gases generated by the digestion of sewage solids when these gases are mixed in proper proportions with air and to the highly toxic character of certain gases arising from such digestion or from sewage in poorly ventilated compartments or sewers. Therefore, at all places throughout the sewerage facilities where hazard of fire, explosion or danger from toxic gases may occur, the permittee shall post conspicuous permanent and legible warnings. The permittee shall instruct all employees concerning the aforesaid hazards, first aid and emergency methods of meeting such hazards and shall make all necessary equipment and material accessible.
- 23. An operator certified in accordance with the Water and Wastewater Systems Operator Certification Act of February 21, 2002, 63 P.S. §§1001, *et seq.* shall operate the sewage treatment plant.
- 24. The permittee shall properly control any industrial waste discharged into its sewerage system by regulating the rate and quality of such discharge, requiring necessary pretreatment and excluding industrial waste, if necessary, to protect the integrity or operation of the permittee's sewerage system.
- 25. There shall be no physical connection between a public water supply system and a sewer or appurtenance to it which would permit the passage of any sewage or polluted water into the potable water supply. No water pipe shall pass through or come in contact with any part of a sewer manhole.
- 26. All connections to the approved sanitary sewers must be in accordance with the official Act 537 Plan and, if applicable, a corrective action plan as contained in the approved Title 25 Pa. Code Chapter 94 Municipal Wasteload Management Annual Report.
- 27. Collected screenings, slurries, sludge and other solids shall be handled and disposed of in compliance with Title 25 Pa. Code Chapters 271, 273, 275, 283 and 285 (related to permits and requirements for land filling, land application, incineration and storage of sewage sludge), Federal Regulations 40 CFR 257 and the Federal Clean Water Act and its amendments.



# COMMONWEALTH OF PENNSYLVANIA DEPARTMENT OF ENVIRONMENTAL PROTECTION BUREAU OF CLEAN WATER

# WATER QUALITY MANAGEMENT POST CONSTRUCTION CERTIFICATION

PERMITTEE IDENTIFIER						
Permittee	City of Bethlehem					
Municipality	Bethlehem City					
County	Northampton					
WQM Permit No.	4818402 A-1					
Facility Type	Sewage					
	CER	RTIFICATION				
WQM permit within	n 30 days of completion of the pro photographs (if available) and a	to the permits section of the DEP's regional office issuing the bject and received by DEP prior to operation, and if requested, discussion of any DEP-approved deviations from the design				
belief, based upon	personal observation and intervinit has been constructed in ac	nsylvania, do hereby certify to the best of my knowledge and lews, that the above facility approved under the Water Quality ecordance with the plans, specifications and modifications				
Construction Com	pletion Date (MM/DD/YYYY):	_				
		Professional Engineer				
		Name				
		(Please Print or Type)				
		Signature				
		Date				
		License Expiration Date				
		Firm or Agency				
		Telephone				
		Permittee or Authorized Representative				
		Name				
		(Please Print or Type)				
Engineer's		Signature				
Seal		Title				
		Telephone				

# Appendix F Notice of Violation Response

www.bethlehem-pa.gov Phone: 610-865-7207 Fax: 610-865-7331

December 20, 2021 VIA CERTIFIED MAIL

Mr. Christian S. Harding Water Quality Specialist Clean Water Program PADEP – Northeast Regional Office Bethlehem District Office 4530 Bath Pike Bethlehem, PA 18017-9074

RE: Notice of Violation – December 6, 2021

City of Bethlehem WWTP NPDES Permit No. PA0026042 City of Bethlehem, Northampton County

Dear Mr. Harding:

The City is in receipt of PADEP's Notice of Violation, dated December 6, 2021, for exceeding effluent parameter limitations set forth in NPDES Permit No. PA0026042. PADEP requested a response indicating the cause of the non-compliances as well as the steps that will be or have been taken in order to ensure future compliance.

The following is an accounting of the violations which, for the purpose of clarity and brevity, have been grouped together by common timeframes and causes and effects, followed by a discussion of planned corrective actions.

#### 2018

September 2018 – Ammonia-Nitrogen

The cause of the exceedances was insufficient nitrification in the activated sludge system. The East Intermediate Clarifier was out-of-service due to extensive mechanical failures. Due to the reduction in clarifier surface area, the biosolids inventory in the activated sludge system had to be reduced to prevent biosolids washout, which resulted in a reduction in the nitrification rate. Plant operations (MLSS concentration, RAS/WAS rates, and digester feed rates) were adjusted based on the need to temporarily reduce the biosolids inventory, and bio-augmentation was started to minimize the reduction in nitrification rate. The East IC was placed back in-service on September 21 and a return to compliance occurred due to the ability to increase the biosolids inventory resulting in an increased nitrification rate.

#### 2019

February 2019 – Ammonia-Nitrogen

There was extreme cold weather minimizing the activity of the nitrifying organisms which reduced the rate of nitrification. Compounding the issue of reduced nitrification rate due to extreme cold temperatures, there was also additional ammonia loading from the centrate produced by the centrifuge dewatering operation. In response to these issues, plant operations (MLSS concentration, /WAS rates) were adjusted and bio-augmentation with psychrophilic (cold-resistant) microorganisms and nitrifying organisms were added to the aeration tanks. A return to compliance occurred in March.

#### 2020

February 2020 – Ammonia-Nitrogen March 2020 – Ammonia-Nitrogen April 2020 – Ammonia-Nitrogen May 2020 – Ammonia-Nitrogen

The cause of the exceedances was insufficient nitrification in the activated sludge system. Also, there was additional ammonia loading from the dewatering operation (centrate). On February 2, the West Intermediate Clarifier was taken out-of-service due to a catastrophic mechanical drive failure. Due to the reduction in clarifier surface area, the biosolids inventory in the activated sludge system had to be reduced to prevent biosolids washout, which resulted in a reduction in the nitrification rate. Plant operations (MLSS concentration, WAS/RAS rates, digester feed/centrifuge rates) were adjusted based on the need to reduce the biosolids inventory in the activated sludge system which increased the centrate produced by the dewatering operation. Bio-augmentation with nitrifying bacteria was started to help minimize the reduction in nitrification rate. The City ordered a new DBS drive unit (\$85,000) and paid an extra \$17,000 premium for an expedited delivery. The West IC was placed back in-service on May 8 and a return to compliance occurred due to the ability to increase the biosolids inventory resulting in an increase in the nitrification rate.

#### 2021

May 2021 – Ammonia-Nitrogen June 2021 – Ammonia-Nitrogen

The cause of the exceedance was insufficient nitrification in the activated sludge system during the transition from winter to summer operating modes. There was extended cold weather minimizing the activity of the nitrifying organisms which reduced the rate of nitrification. Compounding this issue as was additional ammonia loading from the dewatering operation (centrate) due to the backlog of solids. Plant operations (MLSS concentration, WAS/RAS rates, digester feed/centrifuge rates) were adjusted as the plant was transition into the summer operating mode.)

July 2021 – Ammonia-Nitrogen August 2021 – Ammonia-Nitrogen September 2021 – Ammonia-Nitrogen October 2021 – Ammonia-Nitrogen

The cause of the exceedances was insufficient nitrification in the activated sludge system. There was additional ammonia loading from the dewatering operation (centrate) due to the backlog of solids. The West Intermediate Clarifier was taken out-of-service on July 27 for a major re-build/upgrade. Due to the reduction in clarifier surface area, the biosolids inventory in the activated sludge system had to be reduced to prevent biosolids washout, which resulted in a reduced nitrification rate. Compounding this problem, during this time period, there were several major wet-weather events from tropical storms resulting in extended CSO-related in-plant bypasses. In addition in August, there were 5 days of major electrical testing that required the WWTP to utilize temporary generators for power and required several daily plant shutdowns. All of these caused significant operational and nitrification issues. Plant operations (MLSS concentration, WAS/RAS rates, digester feed/centrifuge rates) were adjusted. Bioaugmentation with nitrifiers was added to help minimize the reduction in nitrification rate. The West IC Settling Tank Improvement Project was completed, and the West IC was placed back in-service on December 1 thus enabling an increase in the activated sludge system biosolids inventory and thereby an increase in nitrification rate.

August 2021 – Fecal Coliform September 2, 2021 – Total Residual Chlorine

See the above paragraph for the causes of the exceedances. All of the above factors caused significant operational issues resulting in a significant increase in chlorine demand. The automated chlorination system and chlorine probe could not respond quickly enough due to these fluctuations.

#### **Corrective Action Plan**

Please note that the vast majority of the violations (17 out of 20) were caused by unforeseen mechanical failures of the Intermediate Clarifiers. These caused significant operational and nitrification issues as previously described. To address these failures, the West Intermediate Clarifier was taken out-of-service on July 27, 2021 for a major re-build/upgrade; the Settling Tank Improvement Project (\$1,250,000). It was placed back in-service on December 1, 2021.

In addition to the aforementioned short-term corrective actions that were taken to address each occurrence of non-compliance, the City is implementing the following corrective actions to ensure future compliance with the NPDES Permit:

- Bioaugmentation During cold weather conditions, daily addition of Toler-X coldresistant organisms to the activated sludge system with additional nitrifying organisms as needed.
- Activated Sludge System Monitoring Hach process monitoring probes were installed throughout the aeration basin in 2018. These included three dissolved oxygen probes, two nitrate probes and one each ammonia, pH and ORP probes. In 2022, Total

Suspended Solids probes for improved RAS/WAS control will be installed. These instruments offer real-time monitoring and will allow for more timely and effective operational changes.

- An additional \$1,250,000 has been budgeted for 2022 for the same major rebuild/upgrade for the East Intermediate Clarifier. We anticipate improved performance with the recently upgraded West Intermediate Clarifier during this forecasted outage to make the improvements and an overall improved solids removal process once both newly retrofitted intermediate clarifiers return to service.
- Chemically Enhanced Primary Treatment (CEPT) AECOM, the City's engineering consultant for wastewater treatment processes, completed a "Chemically Enhanced Primary Treatment Preliminary Design Memo" in December 2020. CEPT will be used to improve the performance of the Primary Clarifiers' settling by adding a coagulant (Polyaluminum Chloride) and polymer to increase flocculation and enhance primary settling. The resultant reduction in BOD and TSS loading to the downstream biological process will enhance the nitrification stability of the plant and work in concert with the prior modification of the conventional aeration process to a Modified Ludzack-Ettinger (MLE) arrangement. This enhanced nitrification should help address the additional ammonia loading from the dewatering operation (centrate). In 2022, the City has budgeted \$1,200,000 for completion of final CEPT design and construction. An estimated timeline for installation of the CEPT system is as follows:
  - 60% Design December 2021
  - Part II WQM Permit Application Submission February 2022
  - Final Design March 2022
  - Construction Bid Award July 2022
  - Start Construction August 2022
  - End Construction March 2023
- Aeration Demand and MLE Evaluation AECOM, the City's engineering consultant, completed an "Aeration Demand and MLE Evaluation Design Memo" in January 2021. The memo identified potential upgrades to the aeration basin to improve nitrification. The aeration basin oxygen demand was determined and the use of submerged diffusers (e.g. fine bubble) was evaluated to develop an optimum MLE configuration. An additional \$100,000 has been budgeted for 2022 for the continued study and preliminary design with modifications to be determined following implementation of the CEPT project. The combination of CEPT and the upgraded MLE configuration, in lieu of centrate side-stream treatment, is the recommended solution to address nitrification issues due to the additional ammonia loading from the dewatering operation.

For reference, enclosed are copies of the notification letters from the City that indicated the cause of each non-compliance as well as the steps taken to address each. These were previously submitted to PADEP at the time of each occurrence.

Please do not hesitate to contact me at 610-865-7207 should you have any questions or comments.

Sincerely,

Edward J. Boscola, PE

Director - Water and Sewer Resources

Edward & Boscola

City of Bethlehem

Cc: P. Musinski, PADEP

T. Bradley, Kleinfelder

C. Curran, AECOM

J. Lawrence

File

## Appendix G

City of Bethlehem WWTP Capacity Analysis
Current vs. CEPT



Prepared for:

City of Bethlehem, PA

Prepared by:

AECOM 1700 Market Street Philadelphia, PA 19103 aecom.com

April 2023

#### **Contents**

1.	INTF	RODUCTION	1
	1.1	Background	1
	1.2	Need for CEPT	1
2.	LOA	DING SENSITIVITY ANALYSIS	2
	2.1	Sensitivity Analysis Basis	2
	2.2	Sensitivity Analysis Results	3
	2.3	Discussion of Results/Conclusion	4

#### **APPENDICES**

**APPENDIX A – MODEL CONFIGURATION WITH CEPT** 

### 1. Introduction

#### 1.1 Background

The City of Bethlehem (City) Wastewater Treatment Plant (WWTP) has a permitted hydraulic capacity of 20 million-gallons-per-day (mgd) and an organic design capacity of 39,365 lbs/day of BOD<sub>5</sub>. The City has had concerns that increases in influent organic concentrations have made the organic loading the limiting factor at the plant, effectively capping the allowable flow to the facility below the permitted capacity of 20 mgd. As part of a phased plan to restore plant capacity, AECOM recommended Chemically Enhanced Primary Treatment (CEPT) as an interim Phase 1 process improvement.

CEPT, is a rather simple approach that is used to improve the performance of primary settling, both in terms of BOD and TSS removal. CEPT adds a coagulant, such as alum, ferric chloride (ferric) or polyaluminum chloride (PAC), and a small amount of polymer to increase flocculation and make the settling process faster and more efficient than conventional primary settling. This approach can reduce both TSS and BOD<sub>5</sub> load into the activated sludge process. This improved primary effluent quality is also beneficial during wet weather operational mode at the WWTP when primary effluent is diverted around the activated sludge process to prevent a hydraulic overload.

It should be noted that the City is in the process of implementing CEPT to address ammonia violations. As of the writing of this report a Part II Permit has been issued and construction is underway with substantial completion expected by January 2024.

#### **Need for CEPT**

CEPT will improve the City's wet weather treatment strategy. The addition of CEPT would enhance primary settling during wet weather and improve the quality of the primary effluent sent directly to final clarification and disinfection.

An additional benefit of improving primary solids removal efficiency is that this will allow the plant to accept higher influent BOD than the current design basis of 39,365 lbs/d while maintaining the loading to the secondary process within its capacity. Reducing organic and solids loading to the secondary process decreases waste activated sludge (WAS) production and increases solids residence time (SRT) at similar Mixed Liquor Suspended Solids (MLSS) levels which would improve nitrification stability. The WWTP has struggled with ammonia compliance during cold weather periods and CEPT is one of several methods recommended by AECOM to improve nitrification throughout the year.

Prepared for: City of Bethlehem

## 2. Loading Sensitivity Analysis

#### 2.1 Sensitivity Analysis Basis

To project the anticipated capacity improvements that CEPT provides, a series of sensitivity analyses were performed to project the response of the plant to increases in organic loading utilizing CEPT to project anticipated performance once the CEPT system comes on-line.

During the development of a previous Technical Memorandum<sup>1</sup>, a Biowin model was developed and tuned to evaluate several process options. This modeling used as a baseline plant data from the period of July 2019 through June 2020. Because plant data from 2021 and 2022, particularly as it pertains to aeration influent characteristics, is considered atypical due to construction related activities, the previous data set was expanded to include all of 2019 and 2020. A comparison of the previous (7/19-6/20) data set to the expanded data set (1/19-12/20) revealed very close (+/-10%) agreement. As a result, the previously tuned model was used for this analysis.

Table – 1: Comparison of Data Used for Model Tuning vs Expanded Data Set

Parameter	7/1/19 – 6/30/20	1/1/19 – 12/31/20	% Difference
Flow, mgd	10.8	11.7	8%
Influent cBOD Loading, Ibs/d Concentration, mg/l	26,750 297	28,310 290	6% -2%
Influent TSS Loading, lbs/d Concentration, mg/l	26,135 293	27,590 283	6% -4%
Influent NH <sub>3</sub> -N Loading, lbs/d Concentration, mg/l	2,460 27.3	2,400 24.6	-3% -10%

Several process parameters were varied to accomplish this analysis. The plant has historically run at a MLSS value of approximately 2,000 mg/l, which corresponds to an SRT of approximately 5.4 days. For some of the configurations, it was necessary to raise MLSS levels to as high as 2,800 mg/l to achieve the same SRT and/or achieve stable nitrification, but in no cases were simulations above 2,800 mg/l considered successful.

Prepared for: City of Bethlehem

AECOM
Page

<sup>&</sup>lt;sup>1</sup> "City of Bethlehem WWTP Aeration Demand and MLE Evaluation Design Evaluation Memo", AECOM, 2021

For all the simulations, RAS and internal recycle (IR) rates were held at current full-scale levels. In terms of anoxic zone allocation, the first half of the first tank was assumed to be under anoxic conditions.

In comparison to the BOD and TSS removal rates historically seen in primary treatment at the WWTP (35 and 55 percent respectively), the BOD and TSS removal rates were increased to at 45 and 75 percent, respectively, to reflect operation with the addition of CEPT. These were conservatively "rounded down" from the 50% and 80% removals seen during the 2020 CEPT bench testing.

Because stable nitrification was used as the measure of the ability of the WWTP to absorb additional loading, all models were run at an assumed wastewater temperature of 12°C, which is considered a conservative condition to simulate nitrification stability.

#### 2.2 Sensitivity Analysis Results

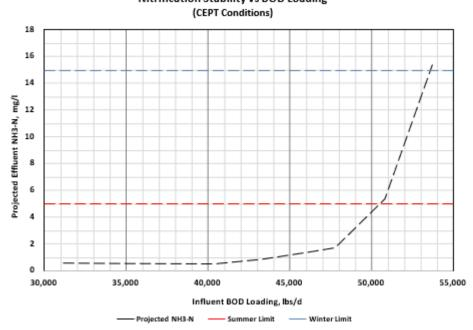
Over the past five calendar years, BOD loadings at the WWTP have averaged approximately 33,500 lbs/d. Because the previously tuned Biowin model used a baseline of approximately 31,200 lbs/d, this was used as the starting point for the sensitivity analyses. BOD loadings were increased incrementally and the impact on final effluent ammonia (NH3-N) concentrations was studied. All other constituent influent loadings (i.e. – TKN, TP, TSS, VSS, etc.) were increased proportionally with the BOD.

The results are shown below in Figure – 1. The response curve is what is typically seen in these types of sensitivity analyses, with little to know impact to effluent quality initially, then a slight rise, and then a breaking point where effluent NH<sub>3</sub>-N level increase dramatically in response to load increases. This is illustrative of the increase in load impacting solids wasting, and in turn impacting solids retention time (SRT) to the point where nitrifying organisms are being removed from the system faster than they are being replaced by growth. Bearing in mind that the modeling was done at winter temperature conditions, the summer effluent limit is not exceeded until approximately 50,000 lbs/d. While the winter limit is not exceeded until approximately 53,000 lbs/d, AECOM would recommend that anything above 50,000 lbs/d represents a region of instability that should be avoided. This assumes the primary clarifiers are working as designed and that there are no solids upsets resulting in elevated recycle loads.

Prepared for: City of Bethlehem

Figure – 1

Nitrification Stability vs BOD Loading

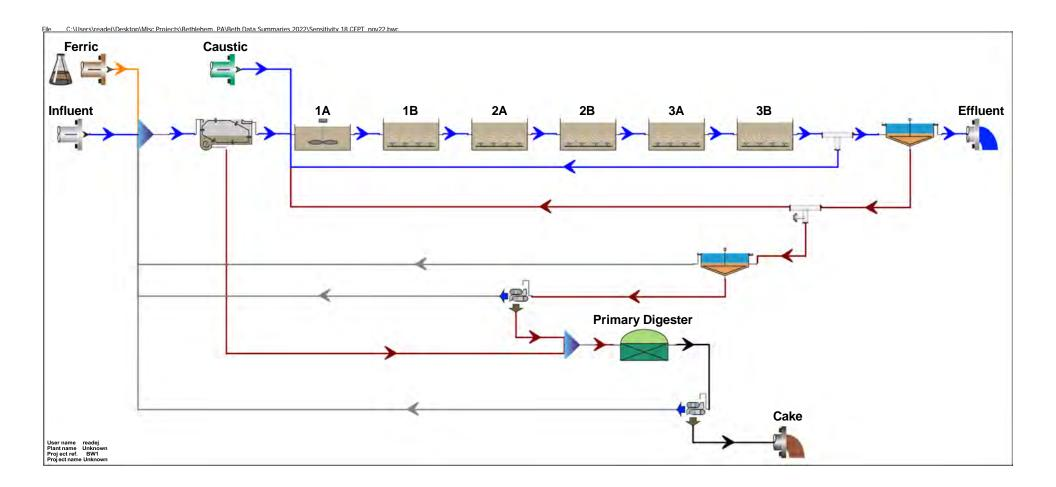


#### 2.3 Discussion of Results/Conclusion

The results of the analysis support the conclusion that implementing CEPT at the Bethlehem WWTP increases the allowable influent BOD loading to 50,000 lbs/d by removing more BOD in Primary Treatment before it gets to the biological process.

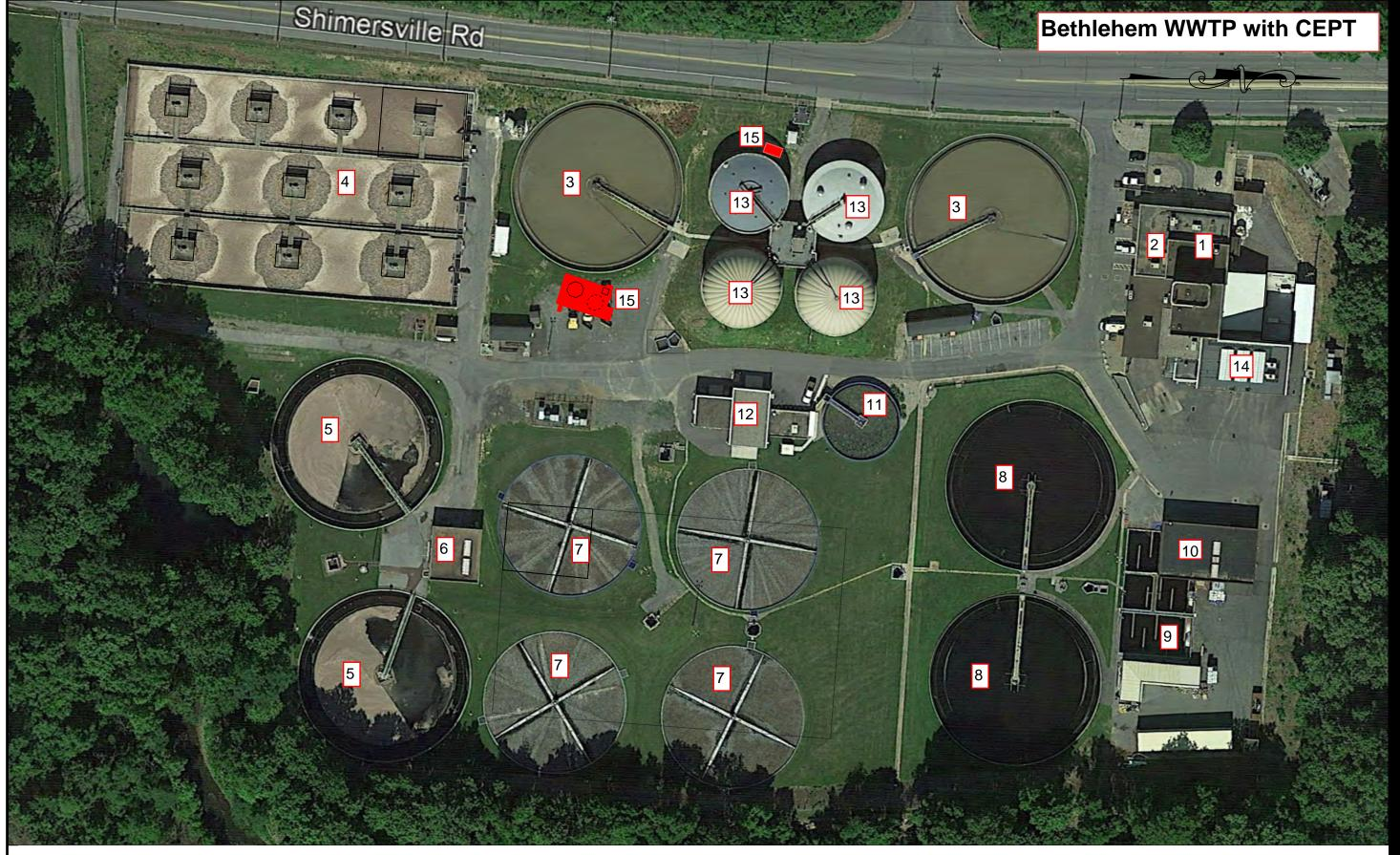
This analysis focused on the impacts of implementing CEPT on the ability of the biological process to respond to increases in influent BOD loading. It has been shown that by improving the BOD removal in the upstream primary treatment process through the utilization of CEPT, additional influent BOD can be received without overloading the secondary treatment biology.

# APPENDIX A MODEL CONFIGURATION WITH CEPT



## Appendix H

**Aerial Photograph of Existing WWTP with CEPT System** 



- 1 Screening, Grit Removal
- 6 Pump Station No.1
- 11 Sludge Thickener
- 2 Raw Sewage Pump Station
- 7 Trickling Filters
- 12 Sludge Thickener Building
- 3 Primary Clarifiers
- 8 Final Clarifiers
- 13 Digesters
- 4 Aeration Tanks
- 9 Chlorine Contact Tanks
- 14 Dewatering Building
- 5 Intermediate Clarifiers
- 10 Effluent Pump Station
- 15 CEPT System

# Appendix I Agency Review

# Lehigh Valley Planning Commission

www.bethlehem-pa.gov Phone: 610-865-7207 Fax: 610-865-7331

June 21, 2023

Susan Rockwell Senior Environmental Planner Lehigh Valley Planning Commission 961 Marcon Boulevard, Suite 310 Allentown, Pennsylvania 18109

**Re:** Act 537 Special Study

City of Bethlehem Wastewater Treatment Plant

Dear Ms. Rockwell:

Attached please find a copy of the City of Bethlehem Act 537 Special Study for review and comment by the Lehigh Valley Planning Commission. This Act 537 Special Study addresses planned improvements at the City's Wastewater Treatment Plant (WWTP) to increase its organic design capacity. This Special Study must be reviewed by municipal planning agencies in accordance with the sewage facility planning requirements of the Pennsylvania Department of Environmental Protection (PaDEP). We respectfully ask that you share this report with all appropriate officials and request that comments be returned to the City within 60 days of receipt of this letter.

#### **Project Summary**

The purpose of this Act 537 Special Study is to evaluate alternatives to upgrade the City's WWTP to increase the organic design capacity from 39,365 pounds per day (lbs/day) of biochemical oxygen demand (BOD) to 50,000 lbs/day. An increase in organic design capacity at the WWTP is necessary due to the continued increases in the organic loading concentration of the sewage coming to the WWTP.

The selected alternative for this Act 537 Special Study is the installation of a Chemically Enhanced Primary Treatment (CEPT) system at the WWTP. The CEPT alternative provides for a cost-effective and phased solution to address the increasing trend in organic concentration.

Please note that this Special Study does not address the hydraulic design capacity of the WWTP. The hydraulic design capacity will remain at 20 MGD with an administrative limit of 15.5 MGD as described in the City's approved 2012 Act 537 Plan. As such, sewage allocations for the tributary municipalities are not addressed in this Special Study. Also, the Special Study does not address the sewage collection system and does not change the sewage service area in any of the municipalities.

#### **Municipal Review and Approval Process**

Since the City's WWTP serves all or parts of thirteen municipalities in Lehigh and Northampton Counties, the Act 537 Special Study must be reviewed by the respective municipal planning agencies and the area-wide planning agency, i.e., LVPC. The City will respond to comments as appropriate. Please note that per 25 Pa. Code § 71.31, municipal agencies have 60-days to comment on Act 537 Plans/Special Studies.

The Act 537 Special Study will also be subject to a 30-day public comment period. The City will prepare and pay for the public notice. Please note that the City's WWTP serves all or parts of the following municipalities: City of Bethlehem, Hanover Township Northampton County, Hanover Township Lehigh County, Hellertown Borough, Fountain Hill Borough, Bethlehem Township, Freemansburg Borough, City of Allentown, Salisbury Township, Lower Saucon Township, Palmer Township, Lower Nazareth Township and East Allen Township. All will be subject to the same process as described herein. In addition, the Act 537 Special Study is being reviewed by the Bethlehem Health Bureau as required by PA Code.

Once the Act 537 Special Study has been reviewed by the various municipal planning agencies and the 30-day public comment period is complete, the City will amend the Act 537 Special Study with all written comments and responses and submit it to the respective municipalities for adoption by Resolution. Once all the tributary municipalities have adopted the Act 537 Special Study, it will be submitted to PaDEP for their review and approval.

Thank you for your assistance with this project. Please feel free to contact me at 610-865-7207 or EBoscola@bethlehem-pa.gov should you have any questions or need additional information.

Sincerely,

Edward J. Boscola, PE

Director of Water and Sewer Resources

Edward & Boscola

City of Bethlehem

cc: Christopher Rogers, AICP, AECOM

Jack Lawrence, Bethlehem WWTP Superintendent



STEVEN GLICKMAN Chair

CHRISTOPHER AMATO Vice Chair

> KEVIN SCHMIDT Treasurer

BECKY A. BRADLEY, AICP Executive Director

July 28, 2023

Mr. Edward Boscola, PE Director of Water and Sewer Resources City of Bethlehem 10 East Church Street Bethlehem, PA 18018

Re: Act 537 Review - Sewage Facilities Special Study - City of Bethlehem

Dear Mr. Boscola:

The Lehigh Valley Planning Commission (LVPC), at its regular monthly meeting on July 27, 2023, reviewed the above-referenced plan according to the requirements of the Pennsylvania Sewage Facilities Act (Act 537). Our review was based on the goals, policies and actions of *FutureLV: The Regional Plan*. We offer the following comments.

The City of Bethlehem prepared a Sewage Facilities Special Study that evaluates improvements at the City's wastewater treatment plant located on Shimersville Road to increase the organic design capacity from 39,365 pounds per day (lbs/day) to 50,000 lbs/day due to increases in organic loading concentrations. The design organic load is projected to be exceeded by 2028. The treatment plant has a 20 million gallon per day permitted hydraulic design capacity but has a limit of 15.5 million gallons per day to keep the plant under its permitted organic capacity. The 2022 annual average flow to the plant was 10.9 million gallons per day. The treatment plant serves all or portions of 13 municipalities.

As part of a phased approach to address the increases in organic loading and restore the hydraulic capacity of the plant to 20 million gallons per day, the proposed short-term solution is the installation of a chemically enhanced primary treatment system. The treatment system is in the process of being implemented to address recurring ammonia exceedances at the plant but will additionally improve the performance of primary settling and primary effluent quality during wet weather events, allowing the plant to accept higher organic loading. Construction is underway with substantial completion expected by January 2024. A future phase to be pursued by the City over the next few years will be designed to achieve the full 20 million gallon per day hydraulic capacity.

The proposal to increase the organic design capacity would 'improve the utility and mobility infrastructure of the region' (under Policy 1.1 of FutureLV) and allow for continued wastewater treatment service to contributing municipalities. The improvement of effluent quality will help 'protect the quality and quantity of surface water and groundwater' (under policy 3.2 of FutureLV).

Mr. Edward Boscola, PE City of Bethlehem July 28, 2023 Page 2

Please call me if you have any questions regarding these comments.

Sincerely,

Susan L. Rockwell

Senior Environmental Planner

I I. Wadall

cc: Christopher Rogers, AICP, AECOM

Eric Evans, Manager, City of Bethlehem

Melissa Wehr, Manager, Hanover Township, Lehigh County

John Finnigan, Manager, Hanover Township, Northampton County

Cathy Hartranft, Manager, Hellertown Borough

Jason Quarry, Interim Manager, Fountain Hill Borough

Doug Bruce, Manager, Bethlehem Township

Jonathan Itlerly, Manager, Freemansburg Borough

Jennifer Gomez, Director of Planning & Zoning, City of Allentown

Cathy Bonaskiewich, Manager, Salisbury Township

Mark Hudson, Manager, Lower Saucon Township

Robert Williams, Manager, Palmer Township

Lori Stauffer, Manager, Lower Nazareth Township

Brent Green, Manager, East Allen Township

Bharat Patel, PE, PA Department of Environmental Protection

### City of Bethlehem Health Bureau

www.bethlehem-pa.gov Phone: 610-865-7207 Fax: 610-865-7331

June 21, 2023

Kristen Wenrich Director of Bethlehem Health Bureau City of Bethlehem 10 East Church Street Bethlehem, Pennsylvania 18018

**Re:** Act 537 Special Study

City of Bethlehem Wastewater Treatment Plant

Dear Ms. Wenrich:

Attached please find a copy of the City of Bethlehem Act 537 Special Study for review and comment by the Bethlehem Health Bureau. This Act 537 Special Study addresses planned improvements at the City's Wastewater Treatment Plant (WWTP) to increase its organic design capacity. This Special Study must be reviewed by municipal planning agencies and the Health Bureau prior to being formally adopted by City Council in accordance with the sewage facility planning requirements of the Pennsylvania Department of Environmental Protection (PaDEP). We respectfully ask that you share this report with all appropriate health officials and request that comments be returned within 60 days of receipt of this letter.

#### **Project Summary**

The purpose of this Act 537 Special Study is to evaluate alternatives to upgrade the City's WWTP to increase the organic design capacity from 39,365 pounds per day (lbs/day) of biochemical oxygen demand (BOD) to 50,000 lbs/day. An increase in organic design capacity at the WWTP is necessary due to the continued increases in the organic loading concentration of the sewage coming to the WWTP.

The selected alternative for this Act 537 Special Study is the installation of a Chemically Enhanced Primary Treatment (CEPT) system at the WWTP. The CEPT alternative provides for a cost-effective and phased solution to address the increasing trend in organic concentration.

Please note that this Special Study does not address the hydraulic design capacity of the WWTP. The hydraulic design capacity will remain at 20 MGD with an administrative limit of 15.5 MGD as described in the City's approved 2012 Act 537 Plan. As such, sewage allocations for the tributary municipalities are not addressed in this Special Study. Also, the Special Study does not address the sewage collection system and does not change the sewage service area in any of the municipalities.

#### **Municipal Review and Approval Process**

Since the City's WWTP serves Bethlehem, the Act 537 Special Study must be approved by the Bethlehem City Council. Prior to consideration by the Council, the Special Study must be reviewed by the Health Bureau and Planning Commission. The City will respond to comments from the Health Bureau as appropriate. Please note that per 25 Pa. Code § 71.31, municipal agencies have 60-days to comment on Act 537 Plans/Special Studies.

The Act 537 Special Study will also be subject to a 30-day public comment period. The City will prepare and pay for the public notice. Please note that the City's WWTP serves all or parts of the following municipalities: City of Bethlehem, Hanover Township Northampton County, Hanover Township Lehigh County, Hellertown Borough, Fountain Hill Borough, Bethlehem Township, Freemansburg Borough, City of Allentown, Salisbury Township, Lower Saucon Township, Palmer Township, Lower Nazareth Township and East Allen Township. All will be subject to the same process as described herein. In addition, the Act 537 Special Study is being reviewed by the Lehigh Valley Planning Commission as required by PA Code.

Once the Act 537 Special Study has been reviewed by the various municipal planning agencies and the 30-day public comment period is complete, the City will amend the Act 537 Special Study with all written comments and responses and submit it to the respective municipalities for adoption by Resolution. Once all the tributary municipalities have adopted the Act 537 Special Study, it will be submitted to PaDEP for their review and approval.

Thank you for your assistance with this project. Please feel free to contact me at 610-865-7207 or EBoscola@bethlehem-pa.gov should you have any questions or need additional information.

Sincerely,

Edward J. Boscola, PE

Director of Water and Sewer Resources

Edward & Boscola

City of Bethlehem

cc: Christopher Rogers, AICP, AECOM

Jack Lawrence, Bethlehem WWTP Superintendent

From: <u>Lucas, Jessica L</u>

To: Boscola, Edward J; Wenrich, Kristen J
Cc: Lawrence, Jack J; Rogers, Chris

Subject: RE: City of Bethlehem Act 537 Special Study
Date: Thursday, July 20, 2023 10:18:20 AM

#### This Message Is From an External Sender

This message came from outside your organization. Do not click links or open attachments unless you recognize the sender and know the content is safe.

Report Suspicious

Good morning,

I have looked over the Special Study submittal and at this point do not have any comments to provide at this time. Please let me know if I need to specifically sign somewhere or if this email suffices as notification of review.

Thank you,

### Jessica f Lucas

Jessica L Lucas MS, RS, HHS, CP-FS
Director, Environmental Health Programs
City of Bethlehem
<a href="mailto:jlucas@bethlehem-pa.gov">jlucas@bethlehem-pa.gov</a>

610-865-7083

**From:** Boscola, Edward J <EBoscola@bethlehem-pa.gov>

**Sent:** Wednesday, June 21, 2023 3:28 PM

**To:** Wenrich, Kristen J < KWenrich@bethlehem-pa.gov>

Cc: Lawrence, Jack J < JLawrence@bethlehem-pa.gov>; Rogers, Chris

<christopher.rogers@aecom.com>; Lucas, Jessica L <JLucas@bethlehem-pa.gov>

Subject: FW: City of Bethlehem Act 537 Special Study

**Importance:** High

Kristen:

Please find attached correspondence and copy of the City of Bethlehem Act 537 Special Study regarding planned improvements at the Bethlehem Wastewater Treatment Plant. In accordance with PaDEP regulations, we request review and comment on the Special Study from the City Health Department within 60 days of receipt of this correspondence.

Don't hesitate to reach out with any questions on this matter.

#### Kind Regards,

Edward J. Boscola, PE Director of Water and Sewer Resources City of Bethlehem 10 East Church Street Bethlehem, PA 18018 610-865-7207 (o) 610-417-2112 (m)

# **City of Bethlehem Planning Commission**

www.bethlehem-pa.gov Phone: 610-865-7207 Fax: 610-865-7331

June 21, 2023

Darlene Heller Director of Planning and Zoning City of Bethlehem 10 East Church Street Bethlehem, Pennsylvania 18018

**Re:** Act 537 Special Study

City of Bethlehem Wastewater Treatment Plant

Dear Ms. Heller:

Attached please find a copy of the City of Bethlehem Act 537 Special Study for review and comment by the Bethlehem Planning Commission. This Act 537 Special Study addresses planned improvements at the Bethlehem Wastewater Treatment Plant (WWTP) to increase its organic design capacity. This Special Study must be reviewed by municipal planning agencies prior to being formally adopted by City Council in accordance with the sewage facility planning requirements of the Pennsylvania Department of Environmental Protection (PaDEP). We respectfully ask that you share this report with all appropriate municipal officials and request that comments be returned within 60 days of receipt of this letter.

#### **Project Summary**

The purpose of this Act 537 Special Study is to evaluate alternatives to upgrade the City's WWTP to increase the organic design capacity from 39,365 pounds per day (lbs/day) of biochemical oxygen demand (BOD) to 50,000 lbs/day. An increase in organic design capacity at the WWTP is necessary due to the continued increases in the organic loading concentration of the sewage coming to the WWTP.

The selected alternative for this Act 537 Special Study is the installation of a Chemically Enhanced Primary Treatment (CEPT) system at the WWTP. The CEPT alternative provides for a cost-effective and phased solution to address the increasing trend in organic concentration.

Please note that this Special Study does not address the hydraulic design capacity of the WWTP. The hydraulic design capacity will remain at 20 MGD with an administrative limit of 15.5 MGD as described in the City's approved 2012 Act 537 Plan. As such, sewage allocations for the tributary municipalities are not addressed in this Special Study. Also, the Special Study does not address the sewage collection system and does not change the sewage service area in any of the municipalities.

#### **Municipal Review and Approval Process**

Since the City's WWTP serves Bethlehem, the Act 537 Special Study must be approved by the Bethlehem City Council. Prior to consideration by the Council, the Special Study must be reviewed by the Planning Commission. The City will respond to comments from the Planning Commission as appropriate. Please note that per 25 Pa. Code § 71.31, municipal planning agencies have 60-days to comment on Act 537 Plans/Special Studies.

The Act 537 Special Study will also be subject to a 30-day public comment period. The City will prepare and pay for the public notice. Please note that the City's WWTP serves all or parts of the following municipalities: City of Bethlehem, Hanover Township Northampton County, Hanover Township Lehigh County, Hellertown Borough, Fountain Hill Borough, Bethlehem Township, Freemansburg Borough, City of Allentown, Salisbury Township, Lower Saucon Township, Palmer Township, Lower Nazareth Township and East Allen Township. All will be subject to the same process as described herein. In addition, the Act 537 Special Study is being reviewed by the Lehigh Valley Planning Commission and the Bethlehem Health Bureau as required by PA Code.

Once the Act 537 Special Study has been reviewed by the various municipal planning agencies and the 30-day public comment period is complete, the City will amend the Act 537 Special Study with all written comments and responses and submit it to the respective municipalities for adoption by Resolution. The City can prepare a draft Resolution on your behalf. Once all the tributary municipalities have adopted the Act 537 Special Study, it will be submitted to PaDEP for their review and approval.

Thank you for your assistance with this project. Please feel free to contact me at 610-865-7207 or EBoscola@bethlehem-pa.gov should you have any questions or need additional information.

Sincerely,

Edward J. Boscola, PE

Director of Water and Sewer Resources

Edward & Boscola

City of Bethlehem

cc: Christopher Rogers, AICP, AECOM

Jack Lawrence, Bethlehem WWTP Superintendent



Phone: 610-865-7088 Fax: 610-865-7330 TDD: 610-865-7086 www.bethlehem-pa.gov

August 28, 2023

Edward J. Boscola, PE Director of Water and Sewer Resources City of Bethlehem 10 E Church Street Bethlehem PA 18018

RE: Act 537 Special Study

City of Bethlehem Wastewater Treatment Plant

Dear Mr. Boscola,

The above-referenced Special Study was reviewed by the Bethlehem City Planning Commission at their August 17 public meeting.

The Planning Commission members voted unanimously to provide favorable support of the selected alternative in the Report, the installation of a Chemically Enhanced Primary Treatment (CEPT) system at the Wastewater Treatment Plant.

There was no comment from the public at the meeting. In addition, the Planning Bureau has not received any other comments from the public related to this project.

Let me know if you need any additional information.

Sincerely,

Darlene L. Heller, AICP

Director of Planning and Zoning

# Allentown Planning Commission

June 21, 2023

Jennifer Gomez Director of Planning and Zoning City of Allentown, Lehigh County 435 Hamilton Street Allentown, Pennsylvania 18101

**Re:** Act 537 Special Study

City of Bethlehem Wastewater Treatment Plant

Dear Ms. Gomez:

Attached please find a copy of the City of Bethlehem Act 537 Special Study for review and comment by the Allentown Planning Commission. This Act 537 Special Study addresses planned improvements at the Bethlehem Wastewater Treatment Plant (WWTP) to increase its organic design capacity. As a tributary municipality to the WWTP, this Special Study must be reviewed by municipal planning agencies prior to being formally adopted by your City Council in accordance with the sewage facility planning requirements of the Pennsylvania Department of Environmental Protection (PaDEP). We respectfully ask that you share this report with all appropriate municipal officials and request that comments be returned to the City of Bethlehem within 60 days of receipt of this letter.

### **Project Summary**

The purpose of this Act 537 Special Study is to evaluate alternatives to upgrade the City's WWTP to increase the organic design capacity from 39,365 pounds per day (lbs/day) of biochemical oxygen demand (BOD) to 50,000 lbs/day. An increase in organic design capacity at the WWTP is necessary due to the continued increases in the organic loading concentration of the sewage coming to the WWTP.

The selected alternative for this Act 537 Special Study is the installation of a Chemically Enhanced Primary Treatment (CEPT) system at the WWTP. The CEPT alternative provides for a cost-effective and phased solution to address the increasing trend in organic concentration.

Please note that this Special Study does not address the hydraulic design capacity of the WWTP. The hydraulic design capacity will remain at 20 MGD with an administrative limit of 15.5 MGD as described in the City's approved 2012 Act 537 Plan. As such, sewage allocations for the tributary municipalities are not addressed in this Special Study. Also, the Special Study does not address the sewage collection system and does not change the sewage service area in any of the municipalities. The City anticipates no additional capital debt service charge to Allentown related to implementation of this Special Study.

### **Municipal Review and Approval Process**

Since the City's WWTP serves a portion of Allentown, the Act 537 Special Study must be approved by the Allentown City Council. Prior to consideration by the Council, the Special Study must be reviewed by the Allentown Planning Commission. The City will respond to comments from the Planning Commission as appropriate. Please note that per 25 Pa. Code § 71.31, municipal planning agencies have 60-days to comment on Act 537 Plans/Special Studies.

The Act 537 Special Study will also be subject to a 30-day public comment period. The City will prepare and pay for the public notice. Please note that the City's WWTP serves all or parts of the following municipalities: City of Bethlehem, Hanover Township Northampton County, Hanover Township Lehigh County, Hellertown Borough, Fountain Hill Borough, Bethlehem Township, Freemansburg Borough, City of Allentown, Salisbury Township, Lower Saucon Township, Palmer Township, Lower Nazareth Township and East Allen Township. All will be subject to the same process as described herein. In addition, the Act 537 Special Study is being reviewed by the Lehigh Valley Planning Commission and the Bethlehem Health Bureau as required by PA Code.

Once the Act 537 Special Study has been reviewed by the various municipal planning agencies and the 30-day public comment period is complete, the City will amend the Act 537 Special Study with all written comments and responses and submit it to the respective municipalities for adoption by Resolution. The City can prepare a draft Resolution on your behalf. Once all the tributary municipalities have adopted the Act 537 Special Study, it will be submitted to PaDEP for their review and approval.

Thank you for your assistance with this project. Please feel free to contact me at 610-865-7207 or EBoscola@bethlehem-pa.gov should you have any questions or need additional information.

Sincerely,

Edward J. Boscola, PE

Director of Water and Sewer Resources

Edward & Boscola

City of Bethlehem

cc: Christopher Rogers, AICP, AECOM

From: Gomez, Jennifer < Jennifer.Gomez@allentownpa.gov>

Sent: Tuesday, August 22, 2023 1:50 PM

To: Boscola, Edward J < EBoscola@bethlehem-pa.gov > Cc: Sadiua, Jesus < Jesus.Sadiua@allentownpa.gov > Subject: RE: City of Bethlehem Act 537 Special Study

CAUTION: This email originated from an external source. Do not click links or open attachments unless you trust the sender.

Ed: This item was placed on the August 8<sup>th</sup> Allentown City Planning Commission meeting. The Commission asked staff to relay that the improvements were consistent with the City's Comprehensive Plan. Please accept this email as the ACPC's comment.

Thank you,

Jennifer



Jennifer Gomez (She/Her/Hers)

Director
Bureau of Planning & Zoning | City of Allentown 435 Hamilton St.
Allentown, PA, 18101
+1 (610) 437-7630 x2866

☑ Jennifer.Gomez@allentownpa.gov



This message contains confidential information and is intended only for the intended recipients. If you are not an intended recipient you should not disseminate, distribute or copy this e-mail. Please notify the sender immediately by e-mail if you have received this e-mail by mistake and delete this e-mail from your system. E-mail transmission cannot be guaranteed to be secure or error-free as information could be intercepted, corrupted, lost, destroyed, arrive late or incomplete, or contain viruses. The sender therefore does not accept liability for any errors or omissions in the contents of this message, which arise as a result of e-mail transmission. If verification is required please request a hard-copy version

From: Boscola, Edward J < EBoscola@bethlehem-pa.gov>

Sent: Tuesday, August 22, 2023 1:47 PM

**To:** Gomez, Jennifer < <u>Jennifer.Gomez@allentownpa.gov</u>> **Subject:** FW: City of Bethlehem Act 537 Special Study

Importance: High

You don't often get email from eboscola@bethlehem-pa.gov. Learn why this is important

Ms. Gomez,

Hello. I am following up on the matter of the City of Bethlehem Act 537 Special Study. I had sent a copy to you on June 21 for review and comment with a 60 day review window. That window is closing this week and I haven't heard from you or the Allentown Planning Commission.

Please advise if you need more time to review and/or if Allentown has any comments on the Study. A simple email response is acceptable, e.g. "the City has no comment on the plan" or "the city concurs with the plan" or "the city has the following comments....."

Feel free to call to discuss.

Thanks Ed

Edward J. Boscola, PE
Director of Water and Sewer Resources
City of Bethlehem
10 East Church Street
Bethlehem, PA 18018
610-865-7207 (o)
610-417-2112 (m)

From: Boscola, Edward J

Sent: Wednesday, June 21, 2023 2:29 PM

To: 'jennifer.gomez@allentownpa.gov' <jennifer.gomez@allentownpa.gov>

Cc: Jack Lawrence <JLawrence@bethlehem-pa.gov>; 'Rogers, Chris' <christopher.rogers@aecom.com>

Subject: City of Bethlehem Act 537 Special Study

Importance: High

Ms. Gomez:

Please find attached correspondence and copy of the City of Bethlehem Act 537 Special Study regarding planned improvements at the Bethlehem Wastewater Treatment Plant.

The Bethlehem WWTP serves a small portion of the City of Allentown and as such we request review and comment from the Allentown Planning Commission on the Special Study within 60 days of receipt of this correspondence in accordance with PaDEP regulations.

Don't hesitate to reach out with any questions on this matter.

Kind Regards,

Edward J. Boscola, PE Director of Water and Sewer Resources City of Bethlehem 10 East Church Street Bethlehem, PA 18018 610-865-7207 (o) 610-417-2112 (m)

# **Bethlehem Township Planning Commission**

June 21, 2023

Amanda Raudenbush Community Development Director Bethlehem Township, Northampton County 4225 Easton Road Bethlehem, Pennsylvania 18020

**Re:** Act 537 Special Study

City of Bethlehem Wastewater Treatment Plant

Dear Ms. Raudenbush:

Attached please find a copy of the City of Bethlehem Act 537 Special Study for review and comment by the Bethlehem Township Planning Commission. This Act 537 Special Study addresses planned improvements at the Bethlehem Wastewater Treatment Plant (WWTP) to increase its organic design capacity. As a tributary municipality to the WWTP, this Special Study must be reviewed by municipal planning agencies prior to being formally adopted by your Board of Supervisors in accordance with the sewage facility planning requirements of the Pennsylvania Department of Environmental Protection (PaDEP). We respectfully ask that you share this report with all appropriate municipal officials and request that comments be returned to the City within 60 days of receipt of this letter.

### **Project Summary**

The purpose of this Act 537 Special Study is to evaluate alternatives to upgrade the City's WWTP to increase the organic design capacity from 39,365 pounds per day (lbs/day) of biochemical oxygen demand (BOD) to 50,000 lbs/day. An increase in organic design capacity at the WWTP is necessary due to the continued increases in the organic loading concentration of the sewage coming to the WWTP.

The selected alternative for this Act 537 Special Study is the installation of a Chemically Enhanced Primary Treatment (CEPT) system at the WWTP. The CEPT alternative provides for a cost-effective and phased solution to address the increasing trend in organic concentration.

Please note that this Special Study does not address the hydraulic design capacity of the WWTP. The hydraulic design capacity will remain at 20 MGD with an administrative limit of 15.5 MGD as described in the City's approved 2012 Act 537 Plan. As such, sewage allocations for the tributary municipalities are not addressed in this Special Study. Also, the Special Study does not address the sewage collection system and does not change the sewage service area in any of the municipalities. The City anticipates no additional capital debt service charge to the Township related to implementation of this Special Study.

### **Municipal Review and Approval Process**

Since the City's WWTP serves a portion of Bethlehem Township, the Act 537 Special Study must be approved by the Bethlehem Township Board of Supervisors. Prior to consideration by the Board of Supervisors, the Special Study must be reviewed by the Township Planning Commission. The City will respond to comments from the Planning Commission as appropriate. Please note that per 25 Pa. Code § 71.31, municipal planning agencies have 60-days to comment on Act 537 Plans/Special Studies.

The Act 537 Special Study will also be subject to a 30-day public comment period. The City will prepare and pay for the public notice. Please note that the City's WWTP serves all or parts of the following municipalities: City of Bethlehem, Hanover Township Northampton County, Hanover Township Lehigh County, Hellertown Borough, Fountain Hill Borough, Bethlehem Township, Freemansburg Borough, City of Allentown, Salisbury Township, Lower Saucon Township, Palmer Township, Lower Nazareth Township and East Allen Township. All will be subject to the same process as described herein. In addition, the Act 537 Special Study is being reviewed by the Lehigh Valley Planning Commission and the Bethlehem Health Bureau as required by PA Code.

Once the Act 537 Special Study has been reviewed by the various municipal planning agencies and the 30-day public comment period is complete, the City will amend the Act 537 Special Study with all written comments and responses and submit it to the respective municipalities for adoption by Resolution. The City can prepare a draft Resolution on your behalf. Once all the tributary municipalities have adopted the Act 537 Special Study, it will be submitted to PaDEP for their review and approval.

Thank you for your assistance with this project. Please feel free to contact me at 610-865-7207 or EBoscola@bethlehem-pa.gov should you have any questions or need additional information.

Sincerely,

Edward J. Boscola, PE

Director of Water and Sewer Resources

Edward & Boscola

City of Bethlehem

cc: Christopher Rogers, AICP, AECOM

From: <u>araudenbush</u>
To: <u>Boscola, Edward J</u>

Cc: <u>Lawrence, Jack J; Rogers, Chris</u>

Subject: RE: City of Bethlehem Act 537 Special Study
Date: Wednesday, July 26, 2023 9:17:03 AM

Attachments: <a href="mage001.png">image001.png</a>

Observations Regarding the City of Bethlehem Act 537 Special Study.msg

### This Message Is From an Untrusted Sender

You have not previously corresponded with this sender.

Report Suspicious

Good morning Ed,

This was discussed at the Planning Commission meeting on Monday, July 24, 2023. The commissioners had no comments on the Special Study, except that it 'made sense' with all of the new development. As part of the review process, BTMA had a few comments that can be found in the attached email. Please let me know if you need anything more formal from me.

Thanks, Amanda

Amanda L. Raudenbush, AICP, CFM Planning Director 4225 Easton Avenue Bethlehem, PA 18020 PH: (610) 814-6441

twp logo



From: Boscola, Edward J <EBoscola@bethlehem-pa.gov>

**Sent:** Wednesday, July 19, 2023 12:17 PM

To: araudenbush <araudenbush@bethlehemtwp.com>

**Cc:** Lawrence, Jack J < JLawrence@bethlehem-pa.gov>; Rogers, Chris

<christopher.rogers@aecom.com>

Subject: RE: City of Bethlehem Act 537 Special Study

Ms. Raudenbush,

Concurrent with your planning agency's review of the City of Bethlehem Act 537 Special Study, we are required to issue a public notice in a local newspaper to give the public 30 days to review and comment on the plan. The attached public notice will be posted on or around July 25, 2023. You can forward any public comments that you receive to me. We will consolidate and prepare responses on your behalf for your consideration before including in the final report.

Please advise of any comments on the public notice or if you have any questions on the Act 537 Special Study.

Thanks

Edward J. Boscola, PE
Director of Water and Sewer Resources
City of Bethlehem
10 East Church Street
Bethlehem, PA 18018
610-865-7207 (o)
610-417-2112 (m)

From: Boscola, Edward J

**Sent:** Wednesday, June 21, 2023 2:43 PM

**To:** 'araudenbush@bethlehemtownship.org' <araudenbush@bethlehemtownship.org>

**Cc:** Jack Lawrence < <u>JLawrence@bethlehem-pa.gov</u>>; 'Rogers, Chris'

<<u>christopher.rogers@aecom.com</u>>

**Subject:** FW: City of Bethlehem Act 537 Special Study

**Importance:** High

Ms. Raudenbush:

Please find attached correspondence and copy of the City of Bethlehem Act 537 Special Study regarding planned improvements at the Bethlehem Wastewater Treatment Plant. The Bethlehem WWTP serves part of Bethlehem Township and as such we request review and comment from the Township Planning Commission on the Special Study within 60 days of receipt of this correspondence in accordance with PaDEP regulations.

Don't hesitate to reach out with any questions on this matter.

Kind Regards,

Edward J. Boscola, PE
Director of Water and Sewer Resources
City of Bethlehem
10 East Church Street
Bethlehem, PA 18018
610-865-7207 (o)
610-417-2112 (m)

## Bethlehem Township Municipal Authority Comments

 From:
 Boscola, Edward J

 To:
 Rogers, Chris

 Cc:
 Lawrence, Jack J

Subject: FW: BTMA REVIEW OF CITY OF BETHLEHEM ACT 537 SPECIAL STUDY

**Date:** Tuesday, July 25, 2023 3:27:54 PM

Attachments: <u>image001.jpg</u>

image002.jpg

#### This Message Is From an External Sender

This message came from outside your organization. Do not click links or open attachments unless you recognize the sender and know the content is safe.

Report Suspicious

Feedback received from Bethlehem Township Municipal Authority on the Act 537 Special Study.

Edward J. Boscola, PE
Director of Water and Sewer Resources
City of Bethlehem
10 East Church Street
Bethlehem, PA 18018
610-865-7207 (o)
610-417-2112 (m)

**From:** shunsberger <shunsberger@bethlehemtwp.com>

Sent: Tuesday, July 25, 2023 1:04 PM

**To:** Boscola, Edward J <EBoscola@bethlehem-pa.gov>

Good afternoon Ed,

I hope all is well.

The Authority on behalf of Bethlehem Township has completed the review of the City's Act 537 Special Study within the designated PADEP review period. The cost savings reduction from the original 2012 liquid train process estimate of \$26,854,000 (2022 adjustment \$38,000,000) to utilizing a CEPT system using the low bid of \$1,400,000.00 is certainly a welcome and significant cost savings reduction to all tributary municipalities. Beyond, this review observation, the Authority/Township has no additional comment regarding the study, and fully support the process identified. Should you need a more formal written response, kindly let me know and I will prepare a hardcopy to be delivered.

Respectfully,

Description: STEVE SIGNATURE

Steven J. Hunsberger PPIS/BTMA Director 3535 Orth Street Bethlehem, PA 18020

PH: 610-814-6421

Bethlehemtownship.org



Stay informed! Sign up for community and emergency alerts from Bethlehem Township at <u>nixle.in</u>

# **East Allen Township Planning Commission**

June 21, 2023

Brent Green Township Manager East Allen Township, Northampton County 5344 Nor-Bath Boulevard Northampton, Pennsylvania 18067

**Re:** Act 537 Special Study

City of Bethlehem Wastewater Treatment Plant

Dear Mr. Green:

Attached please find a copy of the City of Bethlehem Act 537 Special Study for review and comment by the East Allen Township Planning Commission. This Act 537 Special Study addresses planned improvements at the Bethlehem Wastewater Treatment Plant (WWTP) to increase its organic design capacity. As a tributary municipality to the WWTP, this Special Study must be reviewed by municipal planning agencies prior to being formally adopted by your Board of Supervisors in accordance with the sewage facility planning requirements of the Pennsylvania Department of Environmental Protection (PaDEP). We respectfully ask that you share this report with all appropriate municipal officials and request that comments be returned to the City within 60 days of receipt of this letter.

### **Project Summary**

The purpose of this Act 537 Special Study is to evaluate alternatives to upgrade the City's WWTP to increase the organic design capacity from 39,365 pounds per day (lbs/day) of biochemical oxygen demand (BOD) to 50,000 lbs/day. An increase in organic design capacity at the WWTP is necessary due to the continued increases in the organic loading concentration of the sewage coming to the WWTP.

The selected alternative for this Act 537 Special Study is the installation of a Chemically Enhanced Primary Treatment (CEPT) system at the WWTP. The CEPT alternative provides for a cost-effective and phased solution to address the increasing trend in organic concentration.

Please note that this Special Study does not address the hydraulic design capacity of the WWTP. The hydraulic design capacity will remain at 20 MGD with an administrative limit of 15.5 MGD as described in the City's approved 2012 Act 537 Plan. As such, sewage allocations for the tributary municipalities are not addressed in this Special Study. Also, the Special Study does not address the sewage collection system and does not change the sewage service area in any of the municipalities. The City anticipates no additional capital debt service charge to the Township related to implementation of this Special Study.

### **Municipal Review and Approval Process**

Since the City's WWTP serves a portion of East Allen Township, the Act 537 Special Study must be approved by the Township Board of Supervisors. Prior to consideration by the Board, the Special Study must be reviewed by the Township Planning Commission. The City will respond to comments from the Planning Commission as appropriate. Please note that per 25 Pa. Code § 71.31, municipal planning agencies have 60-days to comment on Act 537 Plans/Special Studies.

The Act 537 Special Study will also be subject to a 30-day public comment period. The City will prepare and pay for the public notice. Please note that the City's WWTP serves all or parts of the following municipalities: City of Bethlehem, Hanover Township Northampton County, Hanover Township Lehigh County, Hellertown Borough, Fountain Hill Borough, Bethlehem Township, Freemansburg Borough, City of Allentown, Salisbury Township, Lower Saucon Township, Palmer Township, Lower Nazareth Township and East Allen Township. All will be subject to the same process as described herein. In addition, the Act 537 Special Study is being reviewed by the Lehigh Valley Planning Commission and the Bethlehem Health Bureau as required by PA Code.

Once the Act 537 Special Study has been reviewed by the various municipal planning agencies and the 30-day public comment period is complete, the City will amend the Act 537 Special Study with all written comments and responses and submit it to the respective municipalities for adoption by Resolution. The City can prepare a draft Resolution on your behalf. Once all the tributary municipalities have adopted the Act 537 Special Study, it will be submitted to PaDEP for their review and approval.

Thank you for your assistance with this project. Please feel free to contact me at 610-865-7207 or EBoscola@bethlehem-pa.gov should you have any questions or need additional information.

Sincerely,

Edward J. Boscola, PE

Director of Water and Sewer Resources

Edward & Boscola

City of Bethlehem

cc: Christopher Rogers, AICP, AECOM



## East Allen Township

5344 Nor-Bath Boulevard Northampton, PA 18067

Phone: 610-262-7961 + Fax: 610-262-8788 + Visit: www.eatwp.org + Email: info@eatwp.org

July 7, 2023

Edward J. Boscola, PE Director of Water and Sewer Resources City of Bethlehem 10 E. Church Street Bethlehem, PA 18018

> RE: Act 537 Special Study City of Bethlehem

Dear Mr. Boscola:

The East Allen Township Planning Commission during their July 6, 2023 monthly meeting reviewed the City of Bethlehem's Draft Act 537 Special Sewer Study. The East Allen Township Planning Commission supports the proposed Chemically Enhanced Primary Treatment (CEPT) alternative as an acceptable treatment method. We understand that the plan has no effect on any designated sewer service areas within East Allen Township and does not impact the Township's sewage allocation.

During our review, there was a significant discussion by the Commission on per-and polyfluoroalkyl substances (PFAS) in the sewage treatment process. The Commission is interested in learning how the City of Bethlehem's Sewer Treatment plant can treat PFA'S. While we understand, the purpose of this special study is primary treatment alternatives, the Commission expressed interest if the City has plans on treatment or mitigating PFAS in the sewage treatment process.

Lastly, during our meeting, it was asked for any public comment related to this matter, which there was none. Should you need anything further, please contact the Township at your convenience.

Respectfully,

Robert Mills, Chairperson

East Allen Township Planning Commission



October 3, 2023

Robert Mills, Chairperson East Allen Township Planning Commission 5344 Nor-Bath Boulevard Northampton, Pennsylvania 18067

Re: Act 537 Special Study
City of Bethlehem Wastewater Treatment Plant
Response to East Allen Township Planning Commission

Dear Mr. Mills:

The City of Bethlehem is in receipt of your letter of July 7, 2023 supporting the City's Act 537 Special Study and appreciates the timely review by the East Allen Township Planning Commission. Regarding your question about treatment of per- and polyfluoroalkyl substances (PFAS) in the sewage treatment process, the City offers the following response.

Currently, the City has no process in place for the treatment of PFAS chemicals at its waste water treatment plant. Federal and State regulatory bodies (USEPA and PADEP) are actively investigating options for monitoring, treatment, and limits on PFAS chemicals released to the environment. To date, initial regulations have focused on drinking water systems. EPA and DEP regulations on PFAS in drinking water systems go into effect in CY 2024. Regulations on PFAS in waste streams including waste water treatment, leachate from landfills, and other industrial dischargers are under development. The City will respond accordingly as new regulations are enacted.

Please feel free to contact me at 610-865-7207 or <u>EBoscola@bethlehem-pa.gov</u> should you have any questions or request additional information.

Sincerely,

Edward J. Boscola, PE

Director of Water and Sewer Resources

Edward & Boscola

City of Bethlehem

cc: Brent Green, East Allen Township Manager

Christopher Rogers, AICP, AECOM

**Fountain Hill Borough Planning Commission** 

June 21, 2023

Jason Quarry
Interim Borough Manager
Borough of Fountain Hill, Lehigh County
941 Long Street
Fountain Hill, Pennsylvania 18015

**Re:** Act 537 Special Study

City of Bethlehem Wastewater Treatment Plant

Dear Mr. Quarry:

Attached please find a copy of the City of Bethlehem Act 537 Special Study for review and comment by the Borough of Fountain Hill Planning Commission. This Act 537 Special Study addresses planned improvements at the Bethlehem Wastewater Treatment Plant (WWTP) to increase its organic design capacity. As a tributary municipality to the WWTP, this Special Study must be reviewed by municipal planning agencies prior to being formally adopted by your Borough Council in accordance with the sewage facility planning requirements of the Pennsylvania Department of Environmental Protection (PaDEP). We respectfully ask that you share this report with all appropriate municipal officials and request that comments be returned to the City within 60 days of receipt of this letter.

### **Project Summary**

The purpose of this Act 537 Special Study is to evaluate alternatives to upgrade the City's WWTP to increase the organic design capacity from 39,365 pounds per day (lbs/day) of biochemical oxygen demand (BOD) to 50,000 lbs/day. An increase in organic design capacity at the WWTP is necessary due to the continued increases in the organic loading concentration of the sewage coming to the WWTP.

The selected alternative for this Act 537 Special Study is the installation of a Chemically Enhanced Primary Treatment (CEPT) system at the WWTP. The CEPT alternative provides for a cost-effective and phased solution to address the increasing trend in organic concentration.

Please note that this Special Study does not address the hydraulic design capacity of the WWTP. The hydraulic design capacity will remain at 20 MGD with an administrative limit of 15.5 MGD as described in the City's approved 2012 Act 537 Plan. As such, sewage allocations for the tributary municipalities are not addressed in this Special Study. Also, the Special Study does not address the sewage collection system and does not change the sewage service area in any of the municipalities. The City anticipates no additional capital debt service charge to the Borough related to implementation of this Special Study.

## **Municipal Review and Approval Process**

Since the City's WWTP serves Fountain Hill, the Act 537 Special Study must be approved by the Borough Council. Prior to consideration by the Council, the Special Study must be reviewed by the Borough Planning Commission. The City will respond to comments from the Planning Commission as appropriate. Please note that per 25 Pa. Code § 71.31, municipal planning agencies have 60-days to comment on Act 537 Plans/Special Studies.

The Act 537 Special Study will also be subject to a 30-day public comment period. The City will prepare and pay for the public notice. Please note that the City's WWTP serves all or parts of the following municipalities: City of Bethlehem, Hanover Township Northampton County, Hanover Township Lehigh County, Hellertown Borough, Fountain Hill Borough, Bethlehem Township, Freemansburg Borough, City of Allentown, Salisbury Township, Lower Saucon Township, Palmer Township, Lower Nazareth Township and East Allen Township. All will be subject to the same process as described herein. In addition, the Act 537 Special Study is being reviewed by the Lehigh Valley Planning Commission and the Bethlehem Health Bureau as required by PA Code.

Once the Act 537 Special Study has been reviewed by the various municipal planning agencies and the 30-day public comment period is complete, the City will amend the Act 537 Special Study with all written comments and responses and submit it to the respective municipalities for adoption by Resolution. The City can prepare a draft Resolution on your behalf. Once all the tributary municipalities have adopted the Act 537 Special Study, it will be submitted to PaDEP for their review and approval.

Thank you for your assistance with this project. Please feel free to contact me at 610-865-7207 or EBoscola@bethlehem-pa.gov should you have any questions or need additional information.

Sincerely,

Edward J. Boscola, PE

Director of Water and Sewer Resources

Edward & Boscola

City of Bethlehem

cc: Christopher Rogers, AICP, AECOM

July 11, 2023

Edward J. Boscola, P.E. Director of Water and Sewer Resources City of Bethlehem 10 East Church Street Bethlehem, Pennsylvania 18018

Re: Borough of Fountain Hill Planning Commission Review of City of Bethlehem Act 537 Special Study dated June 2023

Dear Mr. Boscola:

On the evening of Monday, July 10, 2023, at a regularly-scheduled public meeting, the Borough of Fountain Hill Planning Commission (hereinafter, "Planning Commission") reviewed a copy of the City of Bethlehem's Act 537 Special Study regarding planned improvements at the Bethlehem Wastewater Treatment Plant dated June 2023 (hereinafter, "Special Study"). The Planning Commission offers no comments with respect to the Special Study. However, the Planning Commission requests clarification as to whether the proposed use of Chemically Enhanced Primary Treatment (CEPT) will result in increased sewer rates for residents of the Borough of Fountain Hill.

The Planning Commission appreciates any clarification that the City of Bethlehem may have to offer.

Sincerely,

s/ Christopher Bennick

Christopher Bennick, Chairperson, Borough of Fountain Hill Planning Commission

CB/rb



October 3, 2023

Christopher Bennick, Chairperson Borough of Fountain Hill Planning Commission 941 Long Street Fountain Hill, Pennsylvania 18015

**Re:** Act 537 Special Study

**City of Bethlehem Wastewater Treatment Plant Response to Borough of Fountain Hill Planning Commission** 

Dear Mr. Bennick:

The City of Bethlehem is in receipt of your letter of July 11, 2023 supporting the City's Act 537 Special Study and appreciates the timely review by the Borough of Fountain Hill Planning Commission. Regarding your question about potential sewer rate increases due to implementation of the Chemically Enhanced Primary Treatment (CEPT) System, the City offers the following response.

Installation and operation of the CEPT system in and of itself will not result in increased sewer rates for residents of the Borough of Fountain Hill. However, the City anticipates the need to increase sewer rates from time to time due to annual increases in the overall cost of operation of the wastewater treatment and collection systems. The City is proposing a general sewer rate increase in 2024 for all customer classes and all tributary municipalities. The last sewer rate increase was in 2020.

Please feel free to contact me at 610-865-7207 or <u>EBoscola@bethlehem-pa.gov</u> should you have any questions or request additional information.

Sincerely,

Edward J. Boscola, PE

Director of Water and Sewer Resources

Edward & Boscola

City of Bethlehem

cc: Jason Quarry, Interim Borough Manager

Christopher Rogers, AICP, AECOM

# Freemansburg Borough Planning Commission

June 21, 2023

Jonathan Itterly Borough Manager Borough of Freemansburg, Northampton County 600 Monroe Street Freemansburg, Pennsylvania 18017

**Re:** Act 537 Special Study

City of Bethlehem Wastewater Treatment Plant

Dear Mr. Itterly:

Attached please find a copy of the City of Bethlehem Act 537 Special Study for review and comment by the Borough of Freemansburg Planning Commission. This Act 537 Special Study addresses planned improvements at the Bethlehem Wastewater Treatment Plant (WWTP) to increase its organic design capacity. As a tributary municipality to the WWTP, this Special Study must be reviewed by municipal planning agencies prior to being formally adopted by your Borough Council in accordance with the sewage facility planning requirements of the Pennsylvania Department of Environmental Protection (PaDEP). We respectfully ask that you share this report with all appropriate municipal officials and request that comments be returned to the City within 60 days of receipt of this letter.

### **Project Summary**

The purpose of this Act 537 Special Study is to evaluate alternatives to upgrade the City's WWTP to increase the organic design capacity from 39,365 pounds per day (lbs/day) of biochemical oxygen demand (BOD) to 50,000 lbs/day. An increase in organic design capacity at the WWTP is necessary due to the continued increases in the organic loading concentration of the sewage coming to the WWTP.

The selected alternative for this Act 537 Special Study is the installation of a Chemically Enhanced Primary Treatment (CEPT) system at the WWTP. The CEPT alternative provides for a cost-effective and phased solution to address the increasing trend in organic concentration.

Please note that this Special Study does not address the hydraulic design capacity of the WWTP. The hydraulic design capacity will remain at 20 MGD with an administrative limit of 15.5 MGD as described in the City's approved 2012 Act 537 Plan. As such, sewage allocations for the tributary municipalities are not addressed in this Special Study. Also, the Special Study does not address the sewage collection system and does not change the sewage service area in any of the municipalities. The City anticipates no additional capital debt service charge to the Borough related to implementation of this Special Study.

## **Municipal Review and Approval Process**

Since the City's WWTP serves Freemansburg, the Act 537 Special Study must be approved by the Borough Council. Prior to consideration by the Council, the Special Study must be reviewed by the Borough Planning Commission. The City will respond to comments from the Planning Commission as appropriate. Please note that per 25 Pa. Code § 71.31, municipal planning agencies have 60-days to comment on Act 537 Plans/Special Studies.

The Act 537 Special Study will also be subject to a 30-day public comment period. The City will prepare and pay for the public notice. Please note that the City's WWTP serves all or parts of the following municipalities: City of Bethlehem, Hanover Township Northampton County, Hanover Township Lehigh County, Hellertown Borough, Fountain Hill Borough, Bethlehem Township, Freemansburg Borough, City of Allentown, Salisbury Township, Lower Saucon Township, Palmer Township, Lower Nazareth Township and East Allen Township. All will be subject to the same process as described herein. In addition, the Act 537 Special Study is being reviewed by the Lehigh Valley Planning Commission and the Bethlehem Health Bureau as required by PA Code.

Once the Act 537 Special Study has been reviewed by the various municipal planning agencies and the 30-day public comment period is complete, the City will amend the Act 537 Special Study with all written comments and responses and submit it to the respective municipalities for adoption by Resolution. The City can prepare a draft Resolution on your behalf. Once all the tributary municipalities have adopted the Act 537 Special Study, it will be submitted to PaDEP for their review and approval.

Thank you for your assistance with this project. Please feel free to contact me at 610-865-7207 or EBoscola@bethlehem-pa.gov should you have any questions or need additional information.

Sincerely,

Edward J. Boscola, PE

Director of Water and Sewer Resources

Edward & Boscola

City of Bethlehem

cc: Christopher Rogers, AICP, AECOM



August 25, 2023 Revised August 31, 2023

Edward J. Boscola, PE Director of Water and Sewer Resources City of Bethlehem 10 East Church Street Bethlehem, PA 18018

Subject:

City of Bethlehem Act 537 Special Study

Dear Ed:

On behalf of Freemansburg Borough and as requested by the City, Carroll Engineering Corporation has conducted a review of the subject Act 537 Special Study. It is also noteworthy to mention the Borough Planning Commission directed our office to review the subject Study and provide comment on the Planning Commission's behalf.

The purpose of the Act 537 Special Study is to evaluate alternatives to upgrade the City of Bethlehem's WWTP to increase the 5-day biochemical oxygen demand (BOD<sub>5</sub>) organic loading. The WWTP has a permitted capacity of 20 MGD, and the biochemical oxygen demand (BOD) is 39,365 lbs/day. The City is proposing to increase its organic loading to 50,000 lbs/day. The hydraulic design capacity will remain at 20 MGD.

The selected alternative for the Study is the installation of a Chemically Enhanced Primary Treatment (CEPT) system at the WWTP. The installation of the proposed CEPT System is \$ 1,400,000. The City has already received bids for the new system.

The following are comments pertaining to the Study:

- 1. Will the City of Bethlehem be expecting an "up front" contribution from the Borough to pay for their "share"?
- 2. Will there be an increase in the Borough's wastewater treatment cost when the CEPT system is put into operation?

On a related matter, although the subject Study does not modify the City's current NPDES permitted capacity of 20 MGD, the Borough is formally notifying the City of a request to increase its current sewer allocation by 50,000 gpd. An increase in allocation is requested to ensure the Borough maintains sufficient reserve capacity for projects currently under construction or in the planning stages. The Borough is currently in the construction phase of an outdoor amphitheater for projected seating of nearly 1,000 people and in the design phase for a Community Center located along Washington Street at the Community Park. Other current or future private development includes new residential dwellings and Industrial/warehouse facilities. The requested sewage allocation will increase the Borough's total sewer allocation from 190,800 to 240,800 gpd. Please advise on the processing of this request.

Should you have any questions or require additional information regarding this matter, please feel free to contact me at 215-343-5700, Extension 317 or <a href="mailto:jcoyle@carrollengineering.com">jcoyle@carrollengineering.com</a>.

Very truly yours,

CARROLL ENGINEERING CORPORATION

Justin M. Coyle, P.E.

Borough Engineer

JMC:dp

cc: Jonathan Itterly, Manager, Borough of Freemansburg

October 3, 2023

Dave Zmijewski, Chairperson Borough of Freemansburg Planning Commission 600 Monroe Street Freemansburg, Pennsylvania 18017

**Re:** Act 537 Special Study

City of Bethlehem Wastewater Treatment Plant Response to Borough of Freemansburg Planning Commission

Dear Mr. Zmijewski:

The City of Bethlehem is in receipt of a letter dated August 31, 2023 from Justin Coyle, PE, of Carroll Engineering on behalf of the Borough of Freemansburg Planning Commission supporting the City's Act 537 Special Study. In response to questions about implementation of the Chemically Enhanced Primary Treatment (CEPT) System, the City offers the following.

Funding for installation of the CEPT system is from the City's sewer fund reserve. There will be no up-front contribution expected from Freemansburg. Nor will there be an increase in the annual debt service charge to the Borough since no borrowed funds are being used.

However, the City does anticipate the need to increase sewer rates from time to time due to annual increases in the overall cost of operation of the waste water treatment and collection systems. The City is proposing a general sewer rate increase in 2024 for all customer classes and all tributary municipalities. The last sewer rate increase was in 2020.

The Borough's request for an increase in its sewer allocation will be addressed separately and only after the Act 537 Special Study is formally approved and adopted by all municipalities and PaDEP.

Please feel free to contact me at 610-865-7207 or <u>EBoscola@bethlehem-pa.gov</u> should you have any questions or request additional information.

Sincerely,

Edward J. Boscola, PE

Director of Water and Sewer Resources

Edward & Boscola

City of Bethlehem

cc: Jonathan Itterly, Borough Manager
Justin Coyle, PE, Carroll Engineering
Christopher Rogers, AICP, AECOM
Jack Lawrence, Bethlehem WWTP Superintendent

# Hanover Township, Lehigh County Planning Commission

June 21, 2023

Melissa Wehr Township Manager Hanover Township, Lehigh County 2202 Grove Road Allentown, Pennsylvania 18109

**Re:** Act 537 Special Study

City of Bethlehem Wastewater Treatment Plant

Dear Ms. Wehr:

Attached please find a copy of the City of Bethlehem Act 537 Special Study for review and comment by the Hanover Township Planning Commission. This Act 537 Special Study addresses planned improvements at the Bethlehem Wastewater Treatment Plant (WWTP) to increase its organic design capacity. As a tributary municipality to the WWTP, this Special Study must be reviewed by municipal planning agencies prior to being formally adopted by your Township Council in accordance with the sewage facility planning requirements of the Pennsylvania Department of Environmental Protection (PaDEP). We respectfully ask that you share this report with all appropriate municipal officials and request that comments be returned to the City within 60 days of receipt of this letter.

### **Project Summary**

The purpose of this Act 537 Special Study is to evaluate alternatives to upgrade the City's WWTP to increase the organic design capacity from 39,365 pounds per day (lbs/day) of biochemical oxygen demand (BOD) to 50,000 lbs/day. An increase in organic design capacity at the WWTP is necessary due to the continued increases in the organic loading concentration of the sewage coming to the WWTP.

The selected alternative for this Act 537 Special Study is the installation of a Chemically Enhanced Primary Treatment (CEPT) system at the WWTP. The CEPT alternative provides for a cost-effective and phased solution to address the increasing trend in organic concentration.

Please note that this Special Study does not address the hydraulic design capacity of the WWTP. The hydraulic design capacity will remain at 20 MGD with an administrative limit of 15.5 MGD as described in the City's approved 2012 Act 537 Plan. As such, sewage allocations for the tributary municipalities are not addressed in this Special Study. Also, the Special Study does not address the sewage collection system and does not change the sewage service area in any of the municipalities. The City anticipates no additional capital debt service charge to the Township related to implementation of this Special Study.

### **Municipal Review and Approval Process**

Since the City's WWTP serves Hanover Township, the Act 537 Special Study must be approved by the Township Council. Prior to consideration by the Council, the Special Study must be reviewed by the Township Planning Commission. The City will respond to comments from the Planning Commission as appropriate. Please note that per 25 Pa. Code § 71.31, municipal planning agencies have 60-days to comment on Act 537 Plans/Special Studies.

The Act 537 Special Study will also be subject to a 30-day public comment period. The City will prepare and pay for the public notice. Please note that the City's WWTP serves all or parts of the following municipalities: City of Bethlehem, Hanover Township Northampton County, Hanover Township Lehigh County, Hellertown Borough, Fountain Hill Borough, Bethlehem Township, Freemansburg Borough, City of Allentown, Salisbury Township, Lower Saucon Township, Palmer Township, Lower Nazareth Township and East Allen Township. All will be subject to the same process as described herein. In addition, the Act 537 Special Study is being reviewed by the Lehigh Valley Planning Commission and the Bethlehem Health Bureau as required by PA Code.

Once the Act 537 Special Study has been reviewed by the various municipal planning agencies and the 30-day public comment period is complete, the City will amend the Act 537 Special Study with all written comments and responses and submit it to the respective municipalities for adoption by Resolution. The City can prepare a draft Resolution on your behalf. Once all the tributary municipalities have adopted the Act 537 Special Study, it will be submitted to PaDEP for their review and approval.

Thank you for your assistance with this project. Please feel free to contact me at 610-865-7207 or EBoscola@bethlehem-pa.gov should you have any questions or need additional information.

Sincerely,

Edward J. Boscola, PE

Director of Water and Sewer Resources

Edward & Boscola

City of Bethlehem

cc: Christopher Rogers, AICP, AECOM



To: Hanover Township Council

Mark Thomas, Hanover Township Planning Commission Chair From:

City of Bethlehem Wastewater Treatment Plant Subject:

Act 537 Special Study

Date: July 19, 2023

The following action was taken by the Planning Commission at the July 18, 2023, meeting regarding the City of Bethlehem Wastewater Treatment Plant - Act 537 Special Study.

A motion was made by Mr. Thomas and seconded by Mr. Hawk to recommend approval for the above referenced application subject to compliance with the July 12, 2023, Keystone Consulting Engineers Inc. review letter.

Motion carried 4-0





2870 Emrick Boulevard, Bethlehem, PA 18020 | 610-865-4555 | www.KCEinc.com Bethlehem | Allentown | Kresgeville

July 12, 2023

ship Lahigh County

Hanover Township, Lehigh County Planning Commission 2202 Grove Road Allentown, PA 18109

HT-23-006

RE: City of Bethlehem Wastewater Treatment Plant

Act 537 Special Study

Dear Planning Commission Members:

Hanover Township received a letter from the City of Bethlehem regarding a special study they will be completing for the City's Wastewater Treatment Plant (WWTP). They will be conducting this study to evaluate alternatives to increase the organic design capacity of the WWTP.

As a requirement of the PA Department of Environmental Resources, all municipalities that are tributary to the City WWTP must review, provide comments, and officially adopt this Act 537 Special Study. For reference, the southeast section of the Township (including the Troxell Neighborhood) and a portion of the LVIA property are tributary to the City's WWTP.

The first step in this process is review and comment by the Planning Commission. After Planning Commission review, the City will make revisions to the Study based on comments received. The amended Study will then be submitted to the Township Council for adoption.

According to the correspondence received from Bethlehem, the outcome of this Special Study will increase the WWTP's capacity for treating biochemical oxygen demands. This upgrade will not result in increased sewage treat capacity at the WWTP and will not impact the current allocation available to the Township. The City also anticipates there will be no additional capital debt service charge to the Township as a result of this plant upgrade.

Based on the information provided by the City of Bethlehem, the Act 537 Special Study will not adversely impact Hanover Township as it relates to sewer allocations and capital debt service charges. The Township will submit any comments from the Planning Commission to the City of Bethlehem and to Council for their review.

If you have any questions regarding this matter, please contact the undersigned.

Sincerely,

KEYSTONE CONSULTING ENGINEERS, INC.

Albert R. Kortze, P. E.

xc: Melissa Wehr, Township Manager

Susan Maurer, Esquire

No response necessary to comments from Keystone Consulting Engineers dated July 12, 2023.

Hanover Township, Northampton County Planning Commission

June 21, 2023

John Finnigan, Jr.
Township Manager
Hanover Township, Northampton County
3630 Jacksonville Road
Bethlehem, Pennsylvania 18017-9302

**Re:** Act 537 Special Study

City of Bethlehem Wastewater Treatment Plant

Dear Mr. Finnigan:

Attached please find a copy of the City of Bethlehem Act 537 Special Study for review and comment by the Hanover Township Planning Commission. This Act 537 Special Study addresses planned improvements at the Bethlehem Wastewater Treatment Plant (WWTP) to increase its organic design capacity. As a tributary municipality to the WWTP, this Special Study must be reviewed by municipal planning agencies prior to being formally adopted by your Board of Supervisors in accordance with the sewage facility planning requirements of the Pennsylvania Department of Environmental Protection (PaDEP). We respectfully ask that you share this report with all appropriate municipal officials and request that comments be returned to the City within 60 days of receipt of this letter.

### **Project Summary**

The purpose of this Act 537 Special Study is to evaluate alternatives to upgrade the City's WWTP to increase the organic design capacity from 39,365 pounds per day (lbs/day) of biochemical oxygen demand (BOD) to 50,000 lbs/day. An increase in organic design capacity at the WWTP is necessary due to the continued increases in the organic loading concentration of the sewage coming to the WWTP.

The selected alternative for this Act 537 Special Study is the installation of a Chemically Enhanced Primary Treatment (CEPT) system at the WWTP. The CEPT alternative provides for a cost-effective and phased solution to address the increasing trend in organic concentration.

Please note that this Special Study does not address the hydraulic design capacity of the WWTP. The hydraulic design capacity will remain at 20 MGD with an administrative limit of 15.5 MGD as described in the City's approved 2012 Act 537 Plan. As such, sewage allocations for the tributary municipalities are not addressed in this Special Study. Also, the Special Study does not address the sewage collection system and does not change the sewage service area in any of the municipalities. The City anticipates no additional capital debt service charge to the Township related to implementation of this Special Study.

## **Municipal Review and Approval Process**

Since the City's WWTP serves Hanover Township, the Act 537 Special Study must be approved by the Hanover Township Board of Supervisors. Prior to consideration by the Board of Supervisors, the Special Study must be reviewed by the Township Planning Commission. The City will respond to comments from the Planning Commission as appropriate. Please note that per 25 Pa. Code § 71.31, municipal planning agencies have 60-days to comment on Act 537 Plans/Special Studies.

The Act 537 Special Study will also be subject to a 30-day public comment period. The City will prepare and pay for the public notice. Please note that the City's WWTP serves all or parts of the following municipalities: City of Bethlehem, Hanover Township Northampton County, Hanover Township Lehigh County, Hellertown Borough, Fountain Hill Borough, Bethlehem Township, Freemansburg Borough, City of Allentown, Salisbury Township, Lower Saucon Township, Palmer Township, Lower Nazareth Township and East Allen Township. All municipalities will be subject to the same process as described herein. In addition, the Act 537 Special Study is being reviewed by the Lehigh Valley Planning Commission and the Bethlehem Health Bureau as required by PA Code.

Once the Act 537 Special Study has been reviewed by the various municipal planning agencies and the 30-day public comment period is complete, the City will amend the Act 537 Special Study with all written comments and responses and submit it to the respective municipalities for adoption by Resolution. The City can prepare a draft Resolution on your behalf. Once all the tributary municipalities have adopted the Act 537 Special Study, it will be submitted to PaDEP for their review and approval.

Thank you for your assistance with this project. Please feel free to contact me at 610-865-7207 or EBoscola@bethlehem-pa.gov should you have any questions or need additional information.

Sincerely,

Edward J. Boscola, PE

Director of Water and Sewer Resources

Edward & Boscola

City of Bethlehem

cc: Christopher Rogers, AICP, AECOM

Jack Lawrence, Bethlehem WWTP Superintendent



# **BOARD OF SUPERVISORS**

Hanover Township Northampton County 3630 Jacksonville Road Bethlehem, Pennsylvania 18017-9302 610.866.1140 Fax 610.758.9116

John D. Nagle, Chairman 610.737.4431

Michael J. Prendeville, Vice Chairman 610.861.2956

John N. Diacogiannis 610.865.4410

Susan A. Lawless, Esq. 908.963.6085

Barry Check 484.895.5271

July 25, 2023

Edward J. Boscola, PE Director of Water and Sewer Resources City of Bethlehem 10 E. Church Street Bethlehem, PA 18018

Re:

Act 537 Special Study

City of Bethlehem Wastewater Treatment Plant

Dear Mr. Boscola:

Thank you for your letter of June 21, 2023, transmitting a copy of the City of Bethlehem's Act 537 Special Study for review and comment by the Hanover Township Planning Commission. Please be advised that the Hanover Township Planning Commission did review the study at their meeting on July 11, 2023.

The Planning Commission supports the alternative chosen in the Special Study and understands that the plan has no effect on any designated sewage service area or sewage allocation. Also, we understand that the City anticipates no additional capital debt service charge to the Township.

Please also be aware that there was no public comment on this plan at the Planning Commission meeting.

We will await the final plan, which you will submit to us for ultimate approval by resolution by the Board of Supervisors.

If you have any questions, please contact the undersigned.

Sincerely,

John J. Finnigan, Jr.

cc:

Board of Supervisors

Planning Commission

Brien R. Kocher, Township Engineer, Hanover Engineering

James L. Broughal, Esquire, Township Solicitor

John J. Finnigan, Jr. Township Manager

Beth A. Bucko Township Treasurer

Christina M. Thomas Township Secretary

http://www.hanovertwp-nc.org

hanover@hanovertwp-nc.org

# Hellertown Borough Planning Commission

www.bethlehem-pa.gov Phone: 610-865-7207 Fax: 610-865-7331

June 21, 2023

Cathy Hartranft
Borough Manager
Borough of Hellertown, Northampton County
685 Main Street
Hellertown, Pennsylvania 18055

**Re:** Act 537 Special Study

City of Bethlehem Wastewater Treatment Plant

Dear Ms. Hartranft:

Attached please find a copy of the City of Bethlehem Act 537 Special Study for review and comment by the Borough of Hellertown Planning Commission. This Act 537 Special Study addresses planned improvements at the Bethlehem Wastewater Treatment Plant (WWTP) to increase its organic design capacity. As a tributary municipality to the WWTP, this Special Study must be reviewed by municipal planning agencies prior to being formally adopted by your Borough Council in accordance with the sewage facility planning requirements of the Pennsylvania Department of Environmental Protection (PaDEP). We respectfully ask that you share this report with all appropriate municipal officials and request that comments be returned to the City within 60 days of receipt of this letter.

# **Project Summary**

The purpose of this Act 537 Special Study is to evaluate alternatives to upgrade the City's WWTP to increase the organic design capacity from 39,365 pounds per day (lbs/day) of biochemical oxygen demand (BOD) to 50,000 lbs/day. An increase in organic design capacity at the WWTP is necessary due to the continued increases in the organic loading concentration of the sewage coming to the WWTP.

The selected alternative for this Act 537 Special Study is the installation of a Chemically Enhanced Primary Treatment (CEPT) system at the WWTP. The CEPT alternative provides for a cost-effective and phased solution to address the increasing trend in organic concentration.

Please note that this Special Study does not address the hydraulic design capacity of the WWTP. The hydraulic design capacity will remain at 20 MGD with an administrative limit of 15.5 MGD as described in the City's approved 2012 Act 537 Plan. As such, sewage allocations for the tributary municipalities are not addressed in this Special Study. Also, the Special Study does not address the sewage collection system and does not change the sewage service area in any of the municipalities. The City anticipates no additional capital debt service charge to the Borough related to implementation of this Special Study.

## **Municipal Review and Approval Process**

Since the City's WWTP serves Hellertown, the Act 537 Special Study must be approved by the Borough Council. Prior to consideration by the Council, the Special Study must be reviewed by the Borough Planning Commission. The City will respond to comments from the Planning Commission as appropriate. Please note that per 25 Pa. Code § 71.31, municipal planning agencies have 60-days to comment on Act 537 Plans/Special Studies.

The Act 537 Special Study will also be subject to a 30-day public comment period. The City will prepare and pay for the public notice. Please note that the City's WWTP serves all or parts of the following municipalities: City of Bethlehem, Hanover Township Northampton County, Hanover Township Lehigh County, Hellertown Borough, Fountain Hill Borough, Bethlehem Township, Freemansburg Borough, City of Allentown, Salisbury Township, Lower Saucon Township, Palmer Township, Lower Nazareth Township and East Allen Township. All will be subject to the same process as described herein. In addition, the Act 537 Special Study is being reviewed by the Lehigh Valley Planning Commission and the Bethlehem Health Bureau as required by PA Code.

Once the Act 537 Special Study has been reviewed by the various municipal planning agencies and the 30-day public comment period is complete, the City will amend the Act 537 Special Study with all written comments and responses and submit it to the respective municipalities for adoption by Resolution. The City can prepare a draft Resolution on your behalf. Once all the tributary municipalities have adopted the Act 537 Special Study, it will be submitted to PaDEP for their review and approval.

Thank you for your assistance with this project. Please feel free to contact me at 610-865-7207 or EBoscola@bethlehem-pa.gov should you have any questions or need additional information.

Sincerely,

Edward J. Boscola, PE

Director of Water and Sewer Resources

Edward & Boscola

City of Bethlehem

cc: Christopher Rogers, AICP, AECOM

Jack Lawrence, Bethlehem WWTP Superintendent



# BOROUGH OF HELLERTOWN

685 MAIN STREET
HELLERTOWN, PENNSYLVANIA 18055-1745
610-838-7041 • FAX 610-838-0500
www.hellertownborough.org

July 25, 2023

Edward J. Boscola, PE Director of Water and Sewer Resources City of Bethlehem 10 East Church Street Bethlehem, PA 18018

Dear Ed:

On July 11, 2023, the Borough of Hellertown Planning Commission reviewed the Act 537 Special Study City of Bethlehem Wastewater Treatment Plan. The Commission recommends approval with a point of knowledge to the City that Hellertown Borough anticipates future development of approximately 60 dwelling units, a mini (10-20) bed hospital, and 100,000 SF of office.

Sincerely,

Joe Pampanin, Chairman

Hellertown Borough Planning Commission

# **Lower Nazareth Township Planning Commission**

www.bethlehem-pa.gov Phone: 610-865-7207 Fax: 610-865-7331

June 21, 2023

Lori Seese Planning and Zoning Administrator Lower Nazareth Township, Northampton County 623 Municipal Drive Nazareth, Pennsylvania 18064

**Re:** Act 537 Special Study

City of Bethlehem Wastewater Treatment Plant

Dear Ms. Seese:

Attached please find a copy of the City of Bethlehem Act 537 Special Study for review and comment by the Lower Nazareth Township Planning Commission. This Act 537 Special Study addresses planned improvements at the Bethlehem Wastewater Treatment Plant (WWTP) to increase its organic design capacity. As a tributary municipality to the WWTP, this Special Study must be reviewed by municipal planning agencies prior to being formally adopted by your Board of Supervisors in accordance with the sewage facility planning requirements of the Pennsylvania Department of Environmental Protection (PaDEP). We respectfully ask that you share this report with all appropriate municipal officials and request that comments be returned to the City within 60 days of receipt of this letter.

# **Project Summary**

The purpose of this Act 537 Special Study is to evaluate alternatives to upgrade the City's WWTP to increase the organic design capacity from 39,365 pounds per day (lbs/day) of biochemical oxygen demand (BOD) to 50,000 lbs/day. An increase in organic design capacity at the WWTP is necessary due to the continued increases in the organic loading concentration of the sewage coming to the WWTP.

The selected alternative for this Act 537 Special Study is the installation of a Chemically Enhanced Primary Treatment (CEPT) system at the WWTP. The CEPT alternative provides for a cost-effective and phased solution to address the increasing trend in organic concentration.

Please note that this Special Study does not address the hydraulic design capacity of the WWTP. The hydraulic design capacity will remain at 20 MGD with an administrative limit of 15.5 MGD as described in the City's approved 2012 Act 537 Plan. As such, sewage allocations for the tributary municipalities are not addressed in this Special Study. Also, the Special Study does not address the sewage collection system and does not change the sewage service area in any of the municipalities. The City anticipates no additional capital debt service charge to the Township related to implementation of this Special Study.

### **Municipal Review and Approval Process**

Since the City's WWTP serves a portion of Lower Nazareth Township, the Act 537 Special Study must be approved by the Township Board of Supervisors. Prior to consideration by the Board, the Special Study must be reviewed by the Township Planning Commission. The City will respond to comments from the Planning Commission as appropriate. Please note that per 25 Pa. Code § 71.31, municipal planning agencies have 60-days to comment on Act 537 Plans/Special Studies.

The Act 537 Special Study will also be subject to a 30-day public comment period. The City will prepare and pay for the public notice. Please note that the City's WWTP serves all or parts of the following municipalities: City of Bethlehem, Hanover Township Northampton County, Hanover Township Lehigh County, Hellertown Borough, Fountain Hill Borough, Bethlehem Township, Freemansburg Borough, City of Allentown, Salisbury Township, Lower Saucon Township, Palmer Township, Lower Nazareth Township and East Allen Township. All will be subject to the same process as described herein. In addition, the Act 537 Special Study is being reviewed by the Lehigh Valley Planning Commission and the Bethlehem Health Bureau as required by PA Code.

Once the Act 537 Special Study has been reviewed by the various municipal planning agencies and the 30-day public comment period is complete, the City will amend the Act 537 Special Study with all written comments and responses and submit it to the respective municipalities for adoption by Resolution. The City can prepare a draft Resolution on your behalf. Once all the tributary municipalities have adopted the Act 537 Special Study, it will be submitted to PaDEP for their review and approval.

Thank you for your assistance with this project. Please feel free to contact me at 610-865-7207 or EBoscola@bethlehem-pa.gov should you have any questions or need additional information.

Sincerely,

Edward J. Boscola, PE

Director of Water and Sewer Resources

Edward & Boscola

City of Bethlehem

cc: Christopher Rogers, AICP, AECOM

Jack Lawrence, Bethlehem WWTP Superintendent



# LOWER NAZARETH TOWNSHIP PLANNING & ZONING OFFICE

623 MUNICIPAL DRIVE NAZARETH, PA 18064 TELEPHONE: 610-759-7434 FAX: 610-746-3317 www.lowernazareth.com

September 19, 2023

City of Bethlehem Department of Water and Sewer Resources 10 East Church Street Bethlehem, PA 18018

Attention: Edward Boscola, Director

Reference: Act 537 Special Study

City of Bethlehem Wastewater Treatment Plant

Dear Ed:

At their September 18, 2023 meeting, the Lower Nazareth Township Planning Commission voted unanimously to recommend approval of the City of Bethlehem Act 537 Special Study as presented to the township.

Please feel free to contact the Township if need any further information.

Very truly yours,

Planning & Zoning Administrator

/lbs

# **Lower Saucon Township Planning Commission**

www.bethlehem-pa.gov Phone: 610-865-7207 Fax: 610-865-7331

June 21, 2023

Mark Hudson Township Manager Lower Saucon Township, Northampton County 3700 Old Philadelphia Pike Bethlehem, Pennsylvania 18015

**Re:** Act 537 Special Study

City of Bethlehem Wastewater Treatment Plant

Dear Mr. Hudson:

Attached please find a copy of the City of Bethlehem Act 537 Special Study for review and comment by the Lower Saucon Township Planning Commission. This Act 537 Special Study addresses planned improvements at the Bethlehem Wastewater Treatment Plant (WWTP) to increase its organic design capacity. As a tributary municipality to the WWTP, this Special Study must be reviewed by municipal planning agencies prior to being formally adopted by your Township Council in accordance with the sewage facility planning requirements of the Pennsylvania Department of Environmental Protection (PaDEP). We respectfully ask that you share this report with all appropriate municipal officials and request that comments be returned to the City within 60 days of receipt of this letter.

# **Project Summary**

The purpose of this Act 537 Special Study is to evaluate alternatives to upgrade the City's WWTP to increase the organic design capacity from 39,365 pounds per day (lbs/day) of biochemical oxygen demand (BOD) to 50,000 lbs/day. An increase in organic design capacity at the WWTP is necessary due to the continued increases in the organic loading concentration of the sewage coming to the WWTP.

The selected alternative for this Act 537 Special Study is the installation of a Chemically Enhanced Primary Treatment (CEPT) system at the WWTP. The CEPT alternative provides for a cost-effective and phased solution to address the increasing trend in organic concentration.

Please note that this Special Study does not address the hydraulic design capacity of the WWTP. The hydraulic design capacity will remain at 20 MGD with an administrative limit of 15.5 MGD as described in the City's approved 2012 Act 537 Plan. As such, sewage allocations for the tributary municipalities are not addressed in this Special Study. Also, the Special Study does not address the sewage collection system and does not change the sewage service area in any of the municipalities. The City anticipates no additional capital debt service charge to the Township related to implementation of this Special Study.

## **Municipal Review and Approval Process**

Since the City's WWTP serves Lower Saucon Township, the Act 537 Special Study must be approved by the Township Council. Prior to consideration by the Council, the Special Study must be reviewed by the Township Planning Commission. The City will respond to comments from the Planning Commission as appropriate. Please note that per 25 Pa. Code § 71.31, municipal planning agencies have 60-days to comment on Act 537 Plans/Special Studies.

The Act 537 Special Study will also be subject to a 30-day public comment period. The City will prepare and pay for the public notice. Please note that the City's WWTP serves all or parts of the following municipalities: City of Bethlehem, Hanover Township Northampton County, Hanover Township Lehigh County, Hellertown Borough, Fountain Hill Borough, Bethlehem Township, Freemansburg Borough, City of Allentown, Salisbury Township, Lower Saucon Township, Palmer Township, Lower Nazareth Township and East Allen Township. All will be subject to the same process as described herein. In addition, the Act 537 Special Study is being reviewed by the Lehigh Valley Planning Commission and the Bethlehem Health Bureau as required by PA Code.

Once the Act 537 Special Study has been reviewed by the various municipal planning agencies and the 30-day public comment period is complete, the City will amend the Act 537 Special Study with all written comments and responses and submit it to the respective municipalities for adoption by Resolution. The City can prepare a draft Resolution on your behalf. Once all the tributary municipalities have adopted the Act 537 Special Study, it will be submitted to PaDEP for their review and approval.

Thank you for your assistance with this project. Please feel free to contact me at 610-865-7207 or EBoscola@bethlehem-pa.gov should you have any questions or need additional information.

Sincerely,

Edward J. Boscola, PE

Director of Water and Sewer Resources

Edward & Boscola

City of Bethlehem

cc: Christopher Rogers, AICP, AECOM

Jack Lawrence, Bethlehem WWTP Superintendent

From: Manager < manager@lowersaucontownship.org >

Sent: Monday, August 28, 2023 4:17 PM

**To:** Boscola, Edward J < <u>EBoscola@bethlehem-pa.gov</u>> **Subject:** RE: City of Bethlehem Act 537 Special Study

CAUTION: This email originated from an external source. Do not click links or open attachments unless you trust the sender.

Ed,

Lower Saucon Township did not receive any public comments on the Bethlehem Act 537 Plan Special Study.

Lower Saucon Township Planning Commission reviewed the Bethlehem Act 537 Plan Special Study at their Thursday, August 24, 2023 meeting and had no comments.

Please let me know if you need anything additional. Best Regards,

#### **Mark Hudson**

Township Manager Lower Saucon Township Office: 610-865-3291

From: Boscola, Edward J < EBoscola@bethlehem-pa.gov>

Sent: Monday, August 28, 2023 4:15 PM

**To:** Manager < <u>manager@lowersaucontownship.org</u>> **Subject:** RE: City of Bethlehem Act 537 Special Study

Mark

The 30 day public comment period for the City of Bethlehem Act 537 Plan Special Study is over.

Please advise if you received any public comments.

I need a yes/no response.

If yes please forward comments to me.

Also, I'll need any feedback from your planning commission meeting last week.

**Thanks** 

Ed

Edward J. Boscola, PE
Director of Water and Sewer Resources
City of Bethlehem
10 East Church Street
Bethlehem, PA 18018
610-865-7207 (o)
610-417-2112 (m)

From: Boscola, Edward J

Sent: Wednesday, July 19, 2023 12:31 PM

To: 'manager@lowersaucontownship.org' < manager@lowersaucontownship.org >

Cc: Jack Lawrence < <u>JLawrence@bethlehem-pa.gov</u>>; 'Rogers, Chris' < <u>christopher.rogers@aecom.com</u>>

**Subject:** RE: City of Bethlehem Act 537 Special Study

Mark,

Concurrent with your planning agency's review of the City of Bethlehem Act 537 Special Study, we are required to issue a public notice in a local newspaper to give the public 30 days to review and comment on the plan. The attached public notice will be posted on or around July 25, 2023.

You can forward any public comments that you receive to me. We will consolidate and prepare responses on your behalf for your consideration before including in the final report.

Please advise of any comments on the public notice or if you have any questions on the Act 537 Special Study.

#### **Thanks**

Edward J. Boscola, PE
Director of Water and Sewer Resources
City of Bethlehem
10 East Church Street
Bethlehem, PA 18018
610-865-7207 (o)
610-417-2112 (m)

From: Boscola, Edward J

**Sent:** Wednesday, June 21, 2023 3:15 PM

To: 'manager@lowersaucontownship.org' <manager@lowersaucontownship.org>

Cc: Jack Lawrence <JLawrence@bethlehem-pa.gov>; 'Rogers, Chris' <christopher.rogers@aecom.com>

Subject: City of Bethlehem Act 537 Special Study

Importance: High

Mr. Hudson:

Please find attached correspondence and copy of the City of Bethlehem Act 537 Special Study regarding planned improvements at the Bethlehem Wastewater Treatment Plant.

The Bethlehem WWTP serves a portion of Lower Saucon Township and as such we request review and comment on the Special Study from the Township Planning Commission within 60 days of receipt of this correspondence in accordance with PaDEP regulations.

Don't hesitate to reach out with any questions on this matter.

Kind Regards,

Edward J. Boscola, PE Director of Water and Sewer Resources City of Bethlehem 10 East Church Street Bethlehem, PA 18018 610-865-7207 (o) 610-417-2112 (m)

# Palmer Township Planning Commission

www.bethlehem-pa.gov Phone: 610-865-7207 Fax: 610-865-7331

June 21, 2023

Kent Baird Planning Director Palmer Township, Northampton County 3 Weller Place Palmer, Pennsylvania 18045

**Re:** Act 537 Special Study

City of Bethlehem Wastewater Treatment Plant

Dear Mr. Baird:

Attached please find a copy of the City of Bethlehem Act 537 Special Study for review and comment by the Palmer Township Planning Commission. This Act 537 Special Study addresses planned improvements at the Bethlehem Wastewater Treatment Plant (WWTP) to increase its organic design capacity. As a tributary municipality to the WWTP, this Special Study must be reviewed by municipal planning agencies prior to being formally adopted by your Board of Supervisors in accordance with the sewage facility planning requirements of the Pennsylvania Department of Environmental Protection (PaDEP). We respectfully ask that you share this report with all appropriate municipal officials and request that comments be returned to the City within 60 days of receipt of this letter.

# **Project Summary**

The purpose of this Act 537 Special Study is to evaluate alternatives to upgrade the City's WWTP to increase the organic design capacity from 39,365 pounds per day (lbs/day) of biochemical oxygen demand (BOD) to 50,000 lbs/day. An increase in organic design capacity at the WWTP is necessary due to the continued increases in the organic loading concentration of the sewage coming to the WWTP.

The selected alternative for this Act 537 Special Study is the installation of a Chemically Enhanced Primary Treatment (CEPT) system at the WWTP. The CEPT alternative provides for a cost-effective and phased solution to address the increasing trend in organic concentration.

Please note that this Special Study does not address the hydraulic design capacity of the WWTP. The hydraulic design capacity will remain at 20 MGD with an administrative limit of 15.5 MGD as described in the City's approved 2012 Act 537 Plan. As such, sewage allocations for the tributary municipalities are not addressed in this Special Study. Also, the Special Study does not address the sewage collection system and does not change the sewage service area in any of the municipalities. The City anticipates no additional capital debt service charge to the Township related to implementation of this Special Study.

## **Municipal Review and Approval Process**

Since the City's WWTP serves a portion of Palmer Township, the Act 537 Special Study must be approved by the Township Board of Supervisors. Prior to consideration by the Board, the Special Study must be reviewed by the Township Planning Commission. The City will respond to comments from the Planning Commission as appropriate. Please note that per 25 Pa. Code § 71.31, municipal planning agencies have 60-days to comment on Act 537 Plans/Special Studies.

The Act 537 Special Study will also be subject to a 30-day public comment period. The City will prepare and pay for the public notice. Please note that the City's WWTP serves all or parts of the following municipalities: City of Bethlehem, Hanover Township Northampton County, Hanover Township Lehigh County, Hellertown Borough, Fountain Hill Borough, Bethlehem Township, Freemansburg Borough, City of Allentown, Salisbury Township, Lower Saucon Township, Palmer Township, Lower Nazareth Township and East Allen Township. All will be subject to the same process as described herein. In addition, the Act 537 Special Study is being reviewed by the Lehigh Valley Planning Commission and the Bethlehem Health Bureau as required by PA Code.

Once the Act 537 Special Study has been reviewed by the various municipal planning agencies and the 30-day public comment period is complete, the City will amend the Act 537 Special Study with all written comments and responses and submit it to the respective municipalities for adoption by Resolution. The City can prepare a draft Resolution on your behalf. Once all the tributary municipalities have adopted the Act 537 Special Study, it will be submitted to PaDEP for their review and approval.

Thank you for your assistance with this project. Please feel free to contact me at 610-865-7207 or EBoscola@bethlehem-pa.gov should you have any questions or need additional information.

Sincerely,

Edward J. Boscola, PE

Director of Water and Sewer Resources

Edward & Boscola

City of Bethlehem

cc: Christopher Rogers, AICP, AECOM

Jack Lawrence, Bethlehem WWTP Superintendent



# TOWNSHIP OF PALMER . NORTHAMPTON COUNTY, PA

Municipal Building, 3 Weller Place, Palmer, PA 18045-1975, Tel. 610-253-7191, Fax 610-253-9957
Website: palmertwp.com

July 14, 2023

Edward J. Boscola, PE Director of Water and Sewer Resources City of Bethlehem 10 East Church Street Bethlehem, PA 18018 RECEIVED
JUL 2 0 2023

Re: Act 537 Special Study

City of Bethlehem Wastewater Treatment Plant

Dear Mr. Boscola:

The Palmer Township Planning Commission reviewed the City of Bethlehem Act 537 Special Study, per 25 Pa. Code § 71.31, and held a discussion regarding the same at its meeting on Tuesday, July 11, 2023. The Planning Commission has no additional comments for the study and congratulated the City of Bethlehem for the preparation of a detailed study.

Please feel free to contact me at 610-253-7191 or Kent Baird, Director of Planning, should you have any questions.

Sincerely,

Robert A. Williams Township Manager Palmer Township, Pennsylvania

Cc: Robert Williams, Township Manager (via email)
Brenda De Gerolamo, Assistant Township Manager (via email)

Charles Diefenderfer, Chairman of Palmer Township Planning Commission (via email)

Scott Kistler, Director of Public Works, Parks, and Utilities (via email)

Craig Beavers, CFM, Assistant Director of Planning (via email)

Justine Caiazzo-Strouse, Administrative Assistant to Planning (via email)

# **Salisbury Township Planning Commission**

www.bethlehem-pa.gov Phone: 610-865-7207 Fax: 610-865-7331

June 21, 2023

Cathy Bonaskiewich Township Manager Salisbury Township, Lehigh County 2900 South Pike Avenue Allentown, Pennsylvania 18103

**Re:** Act 537 Special Study

City of Bethlehem Wastewater Treatment Plant

Dear Ms. Bonaskiewich:

Attached please find a copy of the City of Bethlehem Act 537 Special Study for review and comment by the Salisbury Township Planning Commission. This Act 537 Special Study addresses planned improvements at the Bethlehem Wastewater Treatment Plant (WWTP) to increase its organic design capacity. As a tributary municipality to the WWTP, this Special Study must be reviewed by municipal planning agencies prior to being formally adopted by your Board of Commissioners in accordance with the sewage facility planning requirements of the Pennsylvania Department of Environmental Protection (PaDEP). We respectfully ask that you share this report with all appropriate municipal officials and request that comments be returned to the City within 60 days of receipt of this letter.

# **Project Summary**

The purpose of this Act 537 Special Study is to evaluate alternatives to upgrade the City's WWTP to increase the organic design capacity from 39,365 pounds per day (lbs/day) of biochemical oxygen demand (BOD) to 50,000 lbs/day. An increase in organic design capacity at the WWTP is necessary due to the continued increases in the organic loading concentration of the sewage coming to the WWTP.

The selected alternative for this Act 537 Special Study is the installation of a Chemically Enhanced Primary Treatment (CEPT) system at the WWTP. The CEPT alternative provides for a cost-effective and phased solution to address the increasing trend in organic concentration.

Please note that this Special Study does not address the hydraulic design capacity of the WWTP. The hydraulic design capacity will remain at 20 MGD with an administrative limit of 15.5 MGD as described in the City's approved 2012 Act 537 Plan. As such, sewage allocations for the tributary municipalities are not addressed in this Special Study. Also, the Special Study does not address the sewage collection system and does not change the sewage service area in any of the municipalities. The City anticipates no additional capital debt service charge to the Township related to implementation of this Special Study.

### **Municipal Review and Approval Process**

Since the City's WWTP serves a portion of Salisbury Township, the Act 537 Special Study must be approved by the Township Board of Commissioners. Prior to consideration by the Board, the Special Study must be reviewed by the Township Planning Commission. The City will respond to comments from the Planning Commission as appropriate. Please note that per 25 Pa. Code § 71.31, municipal planning agencies have 60-days to comment on Act 537 Plans/Special Studies.

The Act 537 Special Study will also be subject to a 30-day public comment period. The City will prepare and pay for the public notice. Please note that the City's WWTP serves all or parts of the following municipalities: City of Bethlehem, Hanover Township Northampton County, Hanover Township Lehigh County, Hellertown Borough, Fountain Hill Borough, Bethlehem Township, Freemansburg Borough, City of Allentown, Salisbury Township, Lower Saucon Township, Palmer Township, Lower Nazareth Township and East Allen Township. All will be subject to the same process as described herein. In addition, the Act 537 Special Study is being reviewed by the Lehigh Valley Planning Commission and the Bethlehem Health Bureau as required by PA Code.

Once the Act 537 Special Study has been reviewed by the various municipal planning agencies and the 30-day public comment period is complete, the City will amend the Act 537 Special Study with all written comments and responses and submit it to the respective municipalities for adoption by Resolution. The City can prepare a draft Resolution on your behalf. Once all the tributary municipalities have adopted the Act 537 Special Study, it will be submitted to PaDEP for their review and approval.

Thank you for your assistance with this project. Please feel free to contact me at 610-865-7207 or EBoscola@bethlehem-pa.gov should you have any questions or need additional information.

Sincerely,

Edward J. Boscola, PE

Director of Water and Sewer Resources

Edward & Boscola

City of Bethlehem

cc: Christopher Rogers, AICP, AECOM

Jack Lawrence, Bethlehem WWTP Superintendent

From: Cathy Bonaskiewich <cbonaskiewich@salisburytownshippa.org>

Sent: Thursday, August 24, 2023 11:25 AM

To: Boscola, Edward J < EBoscola@bethlehem-pa.gov > Cc: Shemaine Wilson < swilson@salisburytownshippa.org > Subject: RE: City of Bethlehem Act 537 Special Study

CAUTION: This email originated from an external source. Do not click links or open attachments unless you trust the sender.

Thank you for the draft resolution, Ed.

The Planning Commission recommended approval 5-0 at their meeting last night, so I'll include the resolution on the Commissioners' 9/14 agenda. You should have an original signed & sealed copy very shortly thereafter.

Cathy

Cathy Bonaskiewich
Township Manager
Salisbury Township
2900 South Pike Avenue
Allentown, PA 18103
P: 610-797-4000
F: 610-797-5516
cbonaskiewich@salisburytownshippa.org
www.salisburytownshippa.org



This e-mail may contain PRIVILEGED and CONFIDENTIAL information intended only for the use of the individual(s) named above. If you are not the intended recipient of this e-mail, or the employee or agent responsible for delivering this to an intended recipient, you are hereby notified that any dissemination or copying of this email is strictly prohibited. If you have received this e-mail in error, please immediately notify me by telephone at 610-797-4000 or by return e-mail.

**From:** Boscola, Edward J < <u>EBoscola@bethlehem-pa.gov</u>>

Sent: Wednesday, August 23, 2023 5:26 PM

To: Cathy Bonaskiewich <cbonaskiewich@salisburytownshippa.org>

Subject: [External Sender Use Caution] RE: City of Bethlehem Act 537 Special Study

Cathy

Yes, much appreciated.

Attached is a draft resolution for your use.

You may tailor it per Salisbury design but need the language as noted.

I will need an original signed/sealed copy.

Thanks Ed

Edward J. Boscola, PE
Director of Water and Sewer Resources
City of Bethlehem
10 East Church Street
Bethlehem, PA 18018
610-865-7207 (o)
610-417-2112 (m)

From: Cathy Bonaskiewich <cbonaskiewich@salisburytownshippa.org>

Sent: Wednesday, August 23, 2023 1:05 PM

**To:** Boscola, Edward J < <u>EBoscola@bethlehem-pa.gov</u>> **Subject:** RE: City of Bethlehem Act 537 Special Study

CAUTION: This email originated from an external source. Do not click links or open attachments unless you trust the sender.

Ed -

It is on the Planning Commission agenda for review at this evening's meeting. I can certainly let you know tomorrow or Friday if they have any comments or concerns.

Barring any comments by the PC (which I don't anticipate), I expect to follow that up with Commissioner approval at their 9/14/23 meeting. I hope that timeline is satisfactory?

Cathy

Cathy Bonaskiewich
Township Manager
Salisbury Township
2900 South Pike Avenue
Allentown, PA 18103
P: 610-797-4000
F: 610-797-5516
cbonaskiewich@salisburytownshippa.org
www.salisburytownshippa.org



dissemination or copying of this email is strictly prohibited. If you have received this e-mail in error, please immediately notify me by telephone at 610-797-4000 or by return e-mail.

From: Boscola, Edward J < EBoscola@bethlehem-pa.gov>

Sent: Tuesday, August 22, 2023 2:09 PM

To: Cathy Bonaskiewich <cbonaskiewich@salisburytownshippa.org>

Subject: RE: [External Sender Use Caution] City of Bethlehem Act 537 Special Study

Cathy,

Hello. Following up on the City of Bethlehem Act 537 Special Study.

II have yet to receive feedback from Salisbury on the matter and the 60 day comment period closes this week.

We can accommodate a reasonable extension if needed.

Let me know of any comments or questions.

Thanks Fd

Edward J. Boscola, PE
Director of Water and Sewer Resources
City of Bethlehem
10 East Church Street
Bethlehem, PA 18018
610-865-7207 (o)
610-417-2112 (m)

From: Cathy Bonaskiewich < coonaskiewich@salisburytownshippa.org >

Sent: Wednesday, June 21, 2023 3:30 PM

To: Boscola, Edward J < EBoscola@bethlehem-pa.gov>

Subject: RE: [External Sender Use Caution] City of Bethlehem Act 537 Special Study

CAUTION: This email originated from an external source. Do not click links or open attachments unless you trust the sender.

Will do!

Cathy Bonaskiewich
Township Manager
Salisbury Township
2900 South Pike Avenue
Allentown, PA 18103
P: 610-797-4000
F: 610-797-5516
cbonaskiewich@salisburytownshippa.org
www.salisburytownshippa.org



This e-mail may contain PRIVILEGED and CONFIDENTIAL information intended only for the use of the individual(s) named above. If you are not the intended recipient of this e-mail, or the employee or agent responsible for delivering this to an intended recipient, you are hereby notified that any dissemination or copying of this email is strictly prohibited. If you have received this e-mail in error, please immediately notify me by telephone at 610-797-4000 or by return e-mail.

From: Boscola, Edward J <EBoscola@bethlehem-pa.gov>

Sent: Wednesday, June 21, 2023 3:21 PM

To: Cathy Bonaskiewich <cbonaskiewich@salisburytownshippa.org>

Cc: Lawrence, Jack J <JLawrence@bethlehem-pa.gov>; Rogers, Chris <christopher.rogers@aecom.com>

Subject: [External Sender Use Caution] City of Bethlehem Act 537 Special Study

Importance: High

Ms. Bonaskiewich:

Please find attached correspondence and copy of the City of Bethlehem Act 537 Special Study regarding planned improvements at the Bethlehem Wastewater Treatment Plant.

The Bethlehem WWTP serves a portion of Salisbury Township and as such we request review and comment on the Special Study from the Township Planning Commission within 60 days of receipt of this correspondence in accordance with PaDEP regulations.

Don't hesitate to reach out with any questions on this matter.

Kind Regards,

Edward J. Boscola, PE Director of Water and Sewer Resources City of Bethlehem 10 East Church Street Bethlehem, PA 18018 610-865-7207 (o) 610-417-2112 (m)

# Appendix J Public Notice

No public comments were received by any of the Tributary Municipalities pursuant to the public notice for this Act 537 Special Study.

Under Act No. 587, Approved May 16, 1929 and its amendments

#### Sold To:

WSR Dept. Business Manager - CU80166555 10 E Church St Bethlehem,PA 18018-6005

#### Bill To:

WSR Dept. Business Manager - CU80166555 10 E Church St Bethlehem,PA 18018-6005

STATE OF PENNSYLVANIA )
COUNTY OF LEHIGH ) SS:

# **Timothy Titus**

of THE MORNING CALL, LLC. of the County of Lehigh and State of Pennsylvania, being duly sworn, deposes and says that THE MORNING CALL is a newspaper of general circulation as defined by the aforesaid Act, whose place of business is in the City of Allentown, County of Lehigh and State of Pennsylvania, and that the said newspaper was established in 1888 since which date THE MORNING CALL has regularly issued in said County, and that the printed notice or advertisement attached hereto is exactly the same as was printed and published in regular editions and issues of the said THE MORNING CALL on the following dates, viz::

Jul 26, 2023.

Affiant further deposes that he is the designated agent duly authorized by THE MORNING CALL, LLC., a corporation, publisher of said THE MORNING CALL, a newspaper of general circulation, to verify the foregoing statement under oath, and the affiant is not interested in the subject matter of the aforesaid notice or advertisement, and that all allegations in the foregoing statements as to time, place and character of publication are true.

Designated Agent, THE MORNING CALL, LLC.

Pristine Curto

Sworn to and subscribed before me on this 27 day of July, 2023

Notary Public

Commonwealth of Pennsylvania - Notary Seal
CHRISTINE CURTO - Notary Public
Lehigh County
My Commission Expires Jul 2, 2024
Commission Number 1373269

#### PUBLIC NOTICE

In accordance with the requirements of Title 25, Chapter 71 of the Pennsylvania Code, the City of Bethlehem as well as the municipalities of Hanover Township Northampton County, Hanover Township Northampton County, Hanover Township Lehigh County, Hellertown Borough, Fountain Hill Borough, Bethlehem Township, Freemansburg Borough, the City of Allentown, Salisbury Township, Lower Saucon Township, Palmer Township, Lower Nazareth Township, and East Allen Township, and East Allen Township are accepting written comments over the next 30 days on an Act 537 Special Study (the Special Study) that proposes the installation of a Chemically Enhanced Primary Treatment (CEPT) system at the City of Bethlehem's wastewater treatment plant (WWTP) to increase the organic design capacity of the WWTP from 39,365 pounds per day (Ibs/day) of biochemical oxygen demand (BOD) to 50,000 lbs/day of BOD. The WWTP discharges to the Lehigh River. In addition to the CEPT system, other alternatives evaluated in the Special Study include the liquid train improvements identified in the City of Bethlehem 2012 Act 537 Plan.

The Act 537 Special Study can be reviewed at Bethlehem City Hall and Bethlehem Area Public Library at the following respective addresses:

City Hall City of Bethlehem 10 East Church Street Bethlehem, PA 18018

Bethlehem Main Library 11 West Church Street Bethlehem, PA 18018

Access to a digital or on-line version of the Special Study is also available by calling the municipality in which you reside at the number provided below. All written comments must be submitted within 30 calendar days of publication of this notice to the following municipality in which you reside:

City of Bethlehem 10 East Church Street Bethlehem, PA 18018 610-865-7000

Hanover Township - Lehigh

2202 Grove Road Allentown, PA 18109 610-264-1069

Hanover Township - Northampton County 3630 Jacksonville Road Bethlehem, PA 18017-9302 610-866-1140

Borough of Hellertown 685 Main Street Hellertown, PA 18055 610-838-7041

Borough of Fountain Hill 941 Long Street Fountain Hill, PA 18015 610-867-0301

Freemansburg Borough 600 Monroe Street Freemansburg, PA 18017 610-866-2220

Salisbury Township 2900 South Pike Avenue Allentown, PA 18103 610-797-4000

Palmer Township 3 Weller Place Palmer, PA 18045 610-253-7191

East Allen Township 5344 Nor-Bath Boulevard Northampton, PA 18067 610-262-7961

Bethlehem Township 4225 Easton Avenue Bethlehem, PA 18020 610-814-6400

City of Allentown 435 Hamilton Street Allentown, PA 18101 610-439-5999

Lower Saucon Township 3700 Old Philadelphia Pike Bethlehem, PA 18015 610-865-3291

Lower Nazareth Township 623 Municipal Drive Nazareth, PA 18064 610-759-7434 7470320 7/26/23

# Appendix K Resolutions of Adoption

# Appendix L

# Act 537 Plan Content and Environmental Assessment Checklist